### 41 CFR Ch. 101 (7-1-97 Edition)

APPENDIX A TO SUBPART 101-19.6-UNIFORM FEDERAL ACCESSIBILITY STANDARDS

### TABLE OF CONTENTS UNIFORM FEDERAL ACCESSIBILITY STANDARDS 3.3 Notes. 4.1.1 Accessible Sites and Exterior Facilities: New Construction. 4.1.2 Accessible Buildings: New Construction 4.1.2 Accessible Housings: new Construction 7 4.1.3 Accessible Housing. 7 4.1.4 Occupancy Classifications. 7 4.1.5 Accessible Buildings: Additions. 11 4.1.6 Accessible Buildings: Additions. 12 4.1.7 Accessible Buildings: Attentions. 12 4.1.8 Accessible Buildings: Attentions. 12 4.1.9 Accessible Buildings: Attentions. 12 4.3 Accessare nouse 20 4.4 Protruding Objects 20 4.5 Ground and Floor Surfaces 22 4.6 Parking and Passenger Loading Zones 23 24 4.14 Entrances 36 4.20 Bathtubs 40 4.21 Shower Stalls 42 4.24 Sinks ..... 44

Subpt. 101-19.6, App. A

### TABLE OF CONTENTS

### UNIFORM FEDERAL ACCESSIBILITY STANDARDS

4.26 Handrails, Grab Bars, Tub and Shower Seats	45
4.27 Controls and Operating Mechanisms	45
4.28 Alarms	45
4.29 Tactile Warnings	46
4.30 Signage	
4.31 Telephones	47
4.32 Seating, Tables, and Work Surfaces	48
4.33 Assembly Areas	
4.34 Dwelling Units	49
5. RESTAURANTS AND CAFETERIAS.	57
6. HEALTH CARE.	57
7. MERCANTILE.	57
8. LIBRARIES.	58
9. POSTAL FACILITIES.	58
APPENDIX	60
INDEX	70
	~~~~~~~~~~~~~~~~~~~~~~~~~~~~~~~~~~~~~~~

### 1. PURPOSE.

This document sets standards for facility accessibility by physically handicapped persons for Federal and federally-funded facilities. These standards are to be applied during the design, construction, and alteration of buildings and facilities to the extent required by the Architectural Barriers Act of 1968, as amended.

The technical provisions of these standards are the same as those of the American National Standard Institute's document A117.1-1980, except as noted in this text and on figures by italics.

### 2. GENERAL .

**2.1 Authority.** These standards were jointly developed by the General Services Administration, the Department of Housing and Urban Development, the Department of Defense, and the United States Postal Service, under the authority of sections 2, 3, 4, and 4a, respectively, of the Architectural Barriers Act of 1968, as amended, Pub. L. No. 90-480, 42 U.S.C. 4151-4157.

**2.2 Provisions For Adults.** The specifications in *these standards* are based upon adult dimensions and anthropometrics.

### 41 CFR Ch. 101 (7-1-97 Edition)

### 3. MISCELLANEOUS INSTRUCTIONS AND DEFINITIONS.

3.1 Graphic Conventions. Graphic conventions are shown in Table 1. Dimensions that are not marked "minimum" or "maximum" are absolute, unless otherwise indicated in the text or captions.

**3.2 Dimensional Tolerances.** All dimensions are subject to conventional building industry tolerances for field conditions.

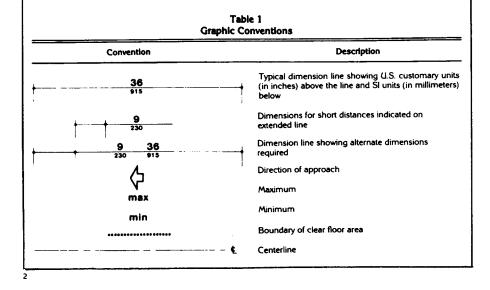
**3.3 Notes.** The text of *these standards* does not contain notes or footnotes. Additional information, explanations, and advisory materials are located in the Appendix. Paragraphs marked with an asterisk have related, nonmandatory material in the Appendix. In the Appendix, the corresponding paragraph numbers are preceded by an A.

#### 3.4 General Terminology.

comply with. Meet one or more specifications of this standard.

if, if...then. Denotes a specification that applies only when the conditions described are present.

may. Denotes an option or alternative.



### Subpt. 101-19.6, App. A

#### 3.5 Definitions

shall. Denotes a mandatory specification or requirement.

should. Denotes an advisory specification or recommendation.

**3.5 Definitions.** The following terms shall, for the purpose of *these standards*, have the meaning indicated in this section.

Access Aisle. An accessible pedestrian space between elements, such as parking spaces, seating, and desks, that provides clearances appropriate for use of the elements.

Accessible. Describes a site, building, facility, or portion thereof that complies with *these standards* and that can be approached, entered, and used by physically disabled people.

Accessible Element. An *element* specified by these standards (for example, telephone, controls, and the like).

Accessible Route. A continuous unobstructed path connecting all accessible elements and spaces in a building or facility. Interior accessible routes may include corridors, floors, ramps, elevators, lifts, and clear floor space at fixtures. Exterior accessible routes may include parking access aisles, curb ramps, walks, ramps, and lifts.

Accessible Space. Space that complies with these standards.

Adaptability. The ability of certain building spaces and elements, such as kitchen counters, sinks, and grab bars, to be added or altered so as to accommodate the needs of either disabled or nondisabled persons, or to accommodate the needs of persons with different types or degrees of disability.

Addition. An expansion, extension, or increase in the gross floor area of a building or facility.

Administrative Authority. A governmental agency that adopts or enforces regulations and standards for the design, construction, or alteration of buildings and facilities.

Alteration. As applied to a building or structure, means a change or rearrangement in the structural parts or elements, or in the means of egress or in moving from one location or position to another. It does not include normal maintenance, repair, reroofing, interior decoration, or changes to mechanical and electrical systems.

Assembly Area. A room or space accommodating fifty or more individuals for religious, recreational, educational, political, social, or amusement purposes, or for the consumption of food and drink, including all connected rooms or spaces with a common means of egress and ingress. Such areas as conference rooms would have to be accessible in accordance with other parts of this standard but would not have to meet all of the criteria associated with assembly areas. Automatic Door. A door equipped with a poweroperated mechanism and controls that open and close the door automatically upon receipt of a momentary actuating signal. The switch that begins the automatic cycle may be a photoelectric device, floor mat, or manual switch mounted on or near the door itself (see power assisted door).

Circulation Path. An exterior or interior way of passage from one place to another for pedestrians, including, but not limited to, walks, hallways, courtyards, stairways, and stair landings.

Clear. Unobstructed.

Common Use. Refers to those interior and exterior rooms, spaces, or elements that are made available for the use of a restricted group of people (for example, residents of an apartment building, the occupants of an office building, or the guests of such residents or occupants).

Cross Slope. The slope that is perpendicular to the direction of travel (see running slope).

Curb Ramp. A short ramp cutting through a curb or built up to it.

Dwelling Unit. A single unit of residence which provides a kitchen or food preparation area, in addition to rooms and spaces for living, bathing, sleeping, and the like. A single family home is a dwelling unit, and dwelling units are to be found in such housing types as townhouses and apartment buildings.

Egress, Means of. An accessible route of exit that meets all applicable code specifications of the regulatory building agency having jurisdiction over the building or facility.

Element. An architectural or mechanical component of a building, facility, space, or site, e.g., telephone, curb ramp, door, djinking fountain, seating, water closet.

Entrance. Any access point to a building or portion of building or facility used for the purpose of entering. An entrance includes the approach walk, the vertical access leading to the entrance platform, the entrance platform itself, vestibules if provided, the entry door(s) or gate(s), and the hardware of the entry door(s) or gate(s). The principal entrance of a building or facility is the main door through which most people enter.

Essential Features. Those elements and spaces that make a building or facility usable by, or serve the needs of, its occupants or users. Essential features include but are not limited to entrances, toilet rooms, and accessible routes. Essential features do not include those spaces that house the major activities for which the building or facility is intended, such as classrooms and offices.

Extraordinary Repair. The replacement or renewal of any element of an existing building or facility for purposes other than normal maintenance.

### 3.5 Definitions

Facility. All or any portion of a building, structure, or area, including the site on which such building, structure or area is located, wherein specific services are provided or activities performed.

Full and Fair Cash Value. Full and fair cash value is calculated for the estimated date on which work will commence on a project and means:

(1) The assessed valuation of a building or facility as recorded in the assessor's office of the municipality and as equalized at one hundred percent (100%) valuation, or (2) The replacement cost, or (3) The fair market value.

Functional Spaces. The rooms and spaces in a building or facility that house the major activities for which the building or facility is intended.

Housing. A building, facility, or portion thereof, excluding inpatient health care facilities, that contains one or more dwelling units or skeeping accommodations. Housing may include, but is not limited to, one and two-family dwellings, apartments, group homes, hotels, motels, dormitories, and mobile homes

Marked Crossing. A crosswalk or other identified path intended for pedestrian use in crossing a vehicular way.

Multifamily Dwelling. Any building containing more than two dwelling units.

Operable Part. A part of a piece of equipment or appliance used to insert or withdraw objects, or to activate, deactivate, or adjust the equipment or appliance (for example, coin slot, pushbutton, handle).

Physically Handicapped. An individual who has a physical impairment, including impaired sensory, manual, or speaking abilities, which results in a functional limitation in access to and use of a building or facilitu.

Power-assisted Door. A door used for human passage with a mechanism that helps to open the door, or relieve the opening resistance of a door, upon the activation of a switch or a continued force applied to the door itself. If the switch or door is released, such doors immediately begin to close or close completely within 3 to 30 seconds (see automatic door).

Public (Jse. Describes interior or exterior rooms or spaces that are made available to the general public. Public use may be provided at a building or facility that is privately or publicly owned.

Ramp. A walking surface in an accessible space that has a running slope greater than 1:20.

Running Slope. The slope that is parallel to the direction of travel (see cross slope).

Service Entrance. An entrance intended primarily for delivery of services.

Signage. Verbal, symbolic, *tactile*, and pictorial information.

### 41 CFR Ch. 101 (7-1-97 Edition)

Site. A parcel of land bounded by a property line or a designated portion of a public right-of-way.

Site Improvement. Landscaping, paving for pedestrian and vehicular ways, outdoor lighting, recreational facilities, and the like, added to a site.

Sleeping Accommodations. Rooms in which people sleep, for example, dormitory and hotel or motel guest rooms.

Space. A definable area, e.g., toilet room, hall, assembly area, entrance, storage room, alcove, courtyard, or lobby.

Structural Impracticability. Changes having little likelihood of being accomplished without removing or altering a load-bearing structural member and/or incurring an increased cost of 50 percent or more of the value of the element of the building or facility involved.

Tactile. Describes an object that can be perceived using the sense of touch.

Tactile Warning. A standardized surface texture applied to or built into walking surfaces or other elements to warn visually impaired people of hazards in the path of travel.

Temporary. Applies to facilities that are not of permanent construction but are extensively used or essential for public use for a given (short) period of time, for example, temporary classrooms or classroom buildings at schools and colleges. or facilities around a major construction site to make passage accessible, usable, and safe for everybody. Structures directly associated with the actual processes of major construction, such as porto potties. scaffolding, bridging, trailers, and the like, are not included. Temporary as applied to elements means installed for less than 6 months and not required for safety reasons.

Vehicular Way. A route intended for vehicular traffic, such as a street, driveway, or parking lot.

Walk. An exterior pathway with a prepared surface intended for pedestrian use, including general pedestrian areas such as plazas and courts.

### 4. ACCESSIBLE ELEMENTS AND SPACES: SCOPE AND TECHNICAL REQUIREMENTS.

#### 4.1 Minimum Requirements.

4.1.1 Accessible Sites and Exterior Facilities: *New Construction.* An accessible site shall meet the following minimum requirements:

(1) At least one accessible route complying with 4.3 shall be provided within the boundary of the site from public transportation stops, accessible parking

### Subpt. 101-19.6, App. A

# 4.1.2 Accessible Buildings: New Construction

spaces, passenger loading zones if provided, and public streets or sidewalks to an accessible building entrance.

(2) At least one accessible route complying with 4.3 shall connect accessible buildings, facilities, elements, and spaces that are on the same site.

(3) All objects that protrude from surfaces or posts into circulation paths shall comply with 4.4.

(4) Ground surfaces along accessible routes and in accessible spaces shall comply with 4.5.

(5) (a) If parking spaces are provided for employees or visitors, or both, then accessible spaces, complying with 4.6, shall be provided in each such parking area in conformance with the following table:

Total Parking in Lot	Required Minimum Number of Accessible Spaces
1 to 25	1
26 to 50	2
51 to 75	3
76 to 100	2 3 4 5
101 to 150	5
151 to 200	6
201 to 300	7
301 to 400	8
401 to 500	9
501 to 1000	•
1001 and over	••

2 percent of total.
20 plus 1 for each 100 over 1000.

EXCEPTION: The total number of accessible parking spaces may be distributed among parking lots, if greater accessibility is achieved.

EXCEPTION: This does not apply to parking provided for official government vehicles owned or leased by the government and used exclusively for government purposes.

(b) If passenger loading zones are provided, then at least one passenger loading zone shall comply with 4.6.5.

(c) Parking spaces for side lift vans are accessible parking spaces and may be used to meet the requirements of this paragraph.

(d) Parking spaces at accessible housing complying with 4.6 shall be provided in accordance with the following:

(i) Where parking is provided for all residents, one accessible parking space shall be provided for each accessible dwelling unit; and

(ii) Where parking is provided for only a portion of the residents, an accessible parking space shall be provided on request of the occupant of an accessible dwelling unit; (iii ) Where parking is provided for visitors, 2 percent of the spaces, or at least one, shall be accessible.

(e) Parking spaces at health care facilities complying with 4.6 shall be provided in accordance with the following:

(i) General health care facilities, employee and visitor parking: Comply with Table 4.1.1(5)(a);

(ii) Outpatient facilities: 10 percent of the total number of parking spaces provided;

(iii ) Spinal cord injury facilities, employee and visitor parking: 20 percent of total parking spaces provided.

(6) If toilet facilities are provided on a site, then each such public or common use toilet facility shall comply with 4.22. If bathing facilities are provided on a site, then each such public or common use bathing facility shall comply with 4.23.

EXCEPTION: These provisions are not mandatory for single user portable toilet or bathing units clustered at a single location; houever, at least one toilet unit complying with 4.22 or one bathing unit complying with 4.23 should be installed at each location whenever standard units are provided.

(7) All signs shall comply with 4.30.1, 4.30.2 and 4.30.3. Elements and spaces of accessible facilities which shall comply with 4.30.5 and shall be identified by the International Symbol of Accessibility are:

(a) Parking spaces designated as reserved for physically handicapped people;

(b) passenger loading zones;

(c) accessible entrances;

(d) accessible toilet and bathing facilities.

**4.1.2** Accessible Buildings: New Construction. Accessible buildings and facilities shall meet the following minimum requirements:

 At least one accessible route complying with 4.3 shall connect accessible building or facility entrances with all accessible spaces and elements within the building or facility.

(2) All objects that overhang circulation paths shall comply with 4.4.

(3) Ground and floor surfaces along accessible routes and in accessible rooms and spaces shall comply with 4.5.

(4) Stairs connecting levels that are not connected by an elevator shall comply with 4.9.

(5) One passenger elevator complying with 4.10 shall serve each level in all multi-story buildings and facilities. If more than one elevator is provided, each elevator shall comply with 4.10.

5

#### 4.1.2 Accessible Buildings: New Construction

#### EXCEPTION: Elevator pits, elevator penthouses, mechanical rooms, piping or equipment catwalks are excepted from this requirement.

EXCEPTION: Accessible ramps complying with 4.8 or, if no other alternative is feasible, accessible platform lifts complying with 4.11 may be used in lieu of an elevator.

(6) Windows. (Reserved).

(0) Waldows. (Acse

(7) Doors:

(a) At each accessible entrance to a building or facility, at least one door shall comply with 4.13.

(b) Within a building or facility, at least one door at each accessible space shall comply with 4.13.

(c) Each door that is an element of an accessible route shall comply with 4.13.

(d) Each door required by 4.3.10, Egress, shall comply with 4.13.

EXCEPTION: In multiple-stony buildings and facilities where at-grade egress from each floor is impossible, either of the following is permitted: the provision within each story of approved fire and smoke partitions that create horizontal exits, or, the provision within each floor of areas of refuge approved by agencies having authority for safety.

(8) At least one principal entrance at each grade floor level to a building or facility shall comply with 4.14. Entrances. When a building or facility has entrances which normally serve any of the following functions: transportation facilities, passenger loading zones, accessible parking facilities, taxi stands, public streets and sidewalks, or accessible interior vertical access, then at least one of the entrances serving each such function shall comply with 4.14, Entrances. Because entrances also serve as emergency exits, whose proximity to all parts of buildings and facilities is essential, it is preferable that all or most exits be accessible.

(9) If drinking fountains or water coolers are provided, approximately 50 percent of those provided on each floor shall comply with 4.15 and shall be on an accessible route. If only one drinking fountain or water cooler is provided on any floor, it shall comply with 4.15.

(10) If toilet facilities are provided, then each public and common use toilet room shall comply with 4.22. Other toilet rooms shall be adaptable. If bathing facilities are provided, then each public and common use bathroom shall comply with 4.23. Accessible toilet rooms and bathing facilities shall be on an accessible route.

(11) If storage facilities such as cabinets, shelves, closets, and drawers are provided in accessible spaces, at least one of each type provided shall contain storage space complying with 4.25. Additional storage may be provided outside of the dimensions shown in Fig. 38.

### 41 CFR Ch. 101 (7-1-97 Edition)

(12) Controls and operating mechanisms in accessible spaces, along accessible routes, or as parts of accessible elements (for example, light switches and dispenser controls) shall comply with 4.27.

(13) If emergency warning systems are provided, then they shall include both audible alarms complying with 4.28.2 and visual alarms complying with 4.28.3. In facilities with sleeping accommodations, the sleeping accommodations shall have an alarm system complying with 4.28.4. Emergency warning systems in health care facilities may be modified to suit standard health care alarm design practice.

(14) Tactile warnings shall be provided at hazardous conditions as specified in 4.29.3.

(15) If signs are provided, they shall comply with 4.30.1, 4.30.2 and 4.30.3. In addition, permanent signage that identifies rooms and spaces shall also comply with 4.30.4 and 4.30.6.

EXCEPTION: The provisions of 4.30.4 are not mandatony for temporary information on room and space signage, such as current occupant's name, provided the permanent room or space identification complies with 4.30.4.

(16) Public telephones:

(a) If public telephones are provided, then accessible public telephones shall comply with 4.31, Telephones, and the following table:

Number of tele-

1 per floor

1 per bank.

phones required to be accessible:\*

Number of public telephones provided on each floor:

1 or more single unit installations

1 per floor

2 or more banks\*\*

1 bank\*\*

Accessible unit may be installed as a single unit in proximity (either visible or with signage) to the bank. At least one public telephone per floor shall meet the requirements for a forward reach telephone.\*\*\*

\*Additional public telephones may be installed at any height. Unless otherwise specified, accessible telephones may be either forward or side reach telephones.

\*\*A bank consists of two or more adjacent public telephones, often installed as a unit.

6

### Subpt. 101-19.6, App. A

#### 4.1.4 Occupancy Classifications

\*\*\*EXCEPTION: For exterior installations only, if dial tone first service is not available, then a side reach telephone may be installed instead of the required forward reach telephone (i.e., one telephone in proximity to each bank shall comply with 4.31).

(b) At least one of the public telephones complying with 4.31, Telephones, shall be equipped with a volume control. The installation of additional volume controls is encouraged, and these may be installed on any public telephone provided.

(17) If fixed or built in seating, tables, or work surfaces are provided in accessible spaces, at least 5 percent, but always at least one, of seating spaces, tables, or work surfaces shall comply with 4.32.

(18) Assembly areas:

(a) If places of assembly are provided, they shall comply with the following table:

Capacity of Seating & Assembly Areas	Number of Required Wheelchair Locations		
50 to 75	3		
76 to 100	4		
101 to 150	5		
151 to 200	6		
201 to 300	7		
301 to 400	8		
401 to 500	9		
501 to 1.000	•		
over 1,000	••		

2 percent of total.

\*\* 20 plus 1 for each 100 over 1,000.

(b) Assembly areas with audio-amplification systems shall have a listening system complying with 4.33 to assist a reasonable number of people, but no fewer than two, with severe hearing loss. For assembly areas without amplification systems and for spaces used primarily as meeting and conference rooms, a permanently installed or portable listening system shall be provided. If portable systems are used for conference or meeting rooms, the system may serve more than one room.

**4.1.3 Accessible Housing.** Accessible housing shall comply with the requirements of *4.1 and 4.34 except* as noted below:

(1) Elevators: Where provided, elevators shall comply with 4.10. Elevators or other accessible means of vertical movement are.not required in residential facilities when:

(a) No accessible dwelling units are located above or below the accessible grade level; and

(b) At least one of each type of common area and amenity provided for use of residents and visitors is available at the accessible grade level. (2) Entrances: Entrances complying with 4.14 shall be provided as necessary to achieve access to and egress from buildings and facilities.

EXCEPTION: In projects consisting of one-to-four family dwellings where accessible entrances would be extraordinarily costly due to site conditions or local code restrictions, accessible entrances are required only to those buildings containing accessible dwelling units.

(3) Common Areas: At least one of each type of common area and amenity in each project shall be accessible and shall be located on an accessible route to any accessible dwelling unit.

4.1.4 Occupancy Classifications. Buildings and facilities shall comply with these standards to the extent noted in this section for various occupancy classifications, unless otherwise modified by a special application section. Occupancy classifications, and the facilities covered under each category include, but are not necessarily limited to, the listing which follows:

(1) General Exceptions. Accessibility is not required to elevator pits, elevator penthouses, mechanical rooms, piping or equipment catwalks, lookout galleries, electrical and telephone closets, and general utility rooms.

(2) Military Exclusions. The following facilities need not be designed to be accessible, but accessibility is recommended since the intended use of the facility may change with time.

(a) Unaccompanied personnel housing, closed messes, vehicle and aircraft maintenance facilities, where all work is performed by able-bodied military personnel, and, in general, all facilities which are intended for use or occupancy by able-bodied military personnel only.

(b) Those portions of Reserve and National Guard facilities which are designed and constructed primarily for use by able-bodied military personnel. This exclusion does not apply to those portions of a building or facility which may be open to the public or which may be used by the public during the conduct of normal business or which may be used by physically handicapped persons employed or seeking employment at such building or facility. These portions of the building or facility shall be accessible.

(c) Where the number of accessible spaces required is determined by the design capacity of a facility (such as parking or assembly areas), the number of able bodied military persons used in determining the design capacity need not be counted when computing the number of accessible spaces required.

(3) Military Housing. In the case of military housing, which is primarily available for able bodied military personnel and their dependents, at least 5

### 4.1.4 Occupancy Classifications

percent of the total but at least one unit (on an installation-by-installation basis) of all housing constructed will be designed and built to be either accessible or readily and easily modificable to be accessible, but in any event, modification of individual units (including the making of adaptations), will be accomplished on a high priority basis when a requirement is identified. Common areas such as walks, streets, parking and play areas, and common entrances to multi-unit facilities shall be designed and built to be accessible.

(4) Assembly, Assembly occupancy includes, among others, the use of a building or structure, or a portion thereof, for the gathering together of persons for purposes such as civic, social or religious functions, recreation, food or drink consumption, or auxiling transportation. A room or space used for assembly purposes by less than flfty (50) persons and accessory to another occupancy shall be included as a part of that major occupancy. For purposes of these standards, assembly occupancies shall include the following:

Facilities	Application	ma sha
Amusement arcades	All areas for which the	Bank Barbe
Amusement park	intended use will require	Beau
structures	public access or which may	Caru
Arenas	result in employment of	Civic
Armonies	physically handicapped	Clinic
Art galleries	persons.	Dryc
Auditoriums		Educ
Banquet halls		gra
Bleachers Baudian allow		Elect
Bowling alleys		Fire s
Carnivals Churches		Floris
Clubs		Labo
Community halls		/es
Courtrooms (public areas)		Laun
Dance halls		Moto
Drive-in theaters		sta Online
Exhibition halls		Police Post
Fairs		Print
Funeral parlors		Profe
Grandstands		atte
Gymnasiums		ph
Motion picture theaters		Radio
Indoor & outdoor		Telep
swimming pools		
Indoor & outdoor tennis		*See
courts Lecture hails		
Libraries*		(6) E
Museums		amon
Night clubs		portic
Passenger stations		educe
Pool & billiard halls		Scho
Restaurants**		confo
Skating rinks		busin

### 41 CFR Ch. 101 (7-1-97 Edition)

Facilities	Application
Stadiums Taverns & bars Television studios admitting audiences Theaters	All areas for which the in- tended use will require public access or which may result in employment of physically handicapped persons.
*See Part 8 for special **See Part 5 for special	
others, the use of a bui thereof, for office, profe	ss occupancy includes, among Iding or structure, or a portion ssional or service type trans- ge of records and accounts.
Facilities	Application
Animal hospitals, kennels, pounds Automobile and other motor vehicle shourooms Banks Barber shops Beauty shops Car wash Civic administration Clinic, outpatient Dry cleaning Educational above 12ti grade Electronic data process Fire stations Florists & nurseries Laboratories: testing & nesearch Laundries Motor vehicle service stations Poist offices*	All areas for which the in- tended use will require public access or which may result in employment of physically handicapped persons.
Print shops Professional services: attorney, dentist, physician, engineer, Radio & T.V. stations Telephone exchanges	etc.
*See Part 9 for special	applications.
among others, the use	cational occupancy includes, of a building or structure, or or more persons at any time for hrough the 12th grade.
Schools for business of	vocational training shall

conform to the requirements of the trade, vocation or business taught.

### Subpt. 101-19.6, App. A

### 4.1.4 Occupancy Classifications

Facilities	Application	Facilities	Application
Academies	All areas shall comply.	Printing or publishing	All areas for which the in-
Kindergarten		Recreational vehicles	tended use will require public
Nursery schools		Refuse incineration	access or which may result
Schools		Shoes	in employment of physically
		Soaps & detergents	handicapped persons.
(7) England Industrial	Sector industrial occurrency	Steel products: fabrication, assembly	
(/) raciony industrial /	Factory industrial occupancy we use of a building or structure,	Textiles	
	mbling, disassembling, fabri-	Tobacco	
cating finishing manufac	turing, packaging, processing	Trailers	
or other operations that at	e not classified as a Hazardous	Upholstering	
Occupancy.	•	Wood, distribution	
		Millwork	
Facilities	Application	Woodworking, cabinet	
racuues	Application	Postal mail:	
Aircraft	All areas for which the in-	processing facilities*	
Appliances	tended use will require public		
Athletic equipment	access or which may result in	*See Part 9 for special ap	ppucauons.
Automobile and other	employment of physically		
motor vehicle	handicapped persons.	(8) Hazandove Hazard	lous occupancy includes, among
Bakeries			ting or structure, or a portion
Beverages			manufacturing, processing,
Bicycles			corrosive, highly toxic, highly
Boats, building Brick and masonru			or explosive materials that con-
Broom or brush			osive hazard, including loose
Business machines		combustible fibers, dust	and unstable materials.
Canuas or similar			
Cameras and photo			
equipment		Facilities	Application
Carpets & rugs, including		Combustible dust	All areas for which the in-
cleaning		Combustible fibers	tended use will require public
Ceramic products		Combustible liquid	access or which may result
Clothing		Corrosive liquids	in employment of physically
Construction &		Explosive material	handicapped persons.
agricultural machinery Disinfectants		Flammable gas	
Disinjectanis Dry cleaning & dyeing		Flammable liquid	
Electronics		Liquified petroleum gas	
Engines, including		Nitromethane	
rebuilding		Oxidizing materials	
Film, photographic		Organic peroxide	
Food processing			
Foundries		(9) Institutional. Institu	itional occupancy includes,
Furniture			a building or structure, or any
Glass products			people have physical or
Gypsum Hamp products			e, or in which the liberty of the
Hemp products Ice			nstitutional occupancies shall
ice Jute products		include the following sui	bgroups:
Laundries			
Leather products		(a) Institutional occupan	icies for the care of children,
Machinery		including:	
Metal		-	
Motion pictures &		Facilities	Application
television film			
Musical instruments		Child care	All public use, common use,
Optical goods		facilities	or areas which may result
Paper products		1	in employment of physically handicapped persons.
Plastic products		1	nantucappeu persons.

# 41 CFR Ch. 101 (7-1-97 Edition)

### 4.1.4 Occupancy Classifications

(b) Institutional occupancies used for medical or other treatment or care of persons, some of whom are suffering from physical or mental illness, disease or infimity, including:		Facilities Department stores Drug stores Markets	Application All areas for which the in- tended use will require public access or which may result	
		Retail stores Shopping centers	in employment of physically handicapped persons.	
Facilities Long Term Care	Application At least 50 percent of patient toilets and bedrooms; all	Sales rooms	· · · · · ·	
Facilities: (including Skilled Nursing Facilities,	public use, common use or areas which may result in	• See Part 7 for special applications.		
Intermediate Care Facilities, Bed & Care, and Nursing Homes).	employment of physically handicapped persons.	(11) Residential. Residential occupancy includes, among others, the use of a building or structure, or por- tion thereof, for sleeping accommodations when not		
Outpatient Facilities:	All patient toilets and bed- rooms, all public use, common use, or areas which may	classed as an institutional occupancy. Residential occupancies shall comply with the requirements of 4.1 and 4.34 except as follows:		
	result in employment of physically handicapped persons.		ncies where the occupants are ature (less than 30 days)	
Hospital*:		Facilities	Application	
General Purpose Hospital:	At least 10 percent of patient toilets and bedrooms, all public use, common use, or areas which may result in employment of physically handicapped persons.	Hotels Motels Boarding houses	5 percent of the total units, or at least one, whichever is greater, and all public use, common use, and areas which may result in employ- ment of physically handicapped persons.	
Special Purpose Hospital: (Hospitals that treat conditions that affect mobility).	All patient toilets and bedrooms, all public use, com- mon use, or areas which may result in employment of physically handicapped persons.			
	•	Facilities	Application	
* See Part 6 for special applications.		Multifamily housing (Apartment houses):		
(c) Institutional occupancies where the occupants are under some degree of restraint or restriction for security reasons including:		Federally assisted	5 percent of the total, or at least one unit, whichever is greater, in projects of 15 or more dwelling units, or as	
Facilities	Application		determined by the appropriate	
Jails Prisons	5 percent of residential units		Federal agency following a local needs assessment con-	
Prisons Reformatories	available, or at least one unit, whichever is greater;		ducted by local government	
Other detention or correctional facilities	all common use, visitor use, or areas which may result in em- ployment of physically		bodies or states under appli- cable regulations.	
	handicapped persons.	Federally owned	5 percent of the total, or at least one unit, whichever is greater.	
	ntile occupancy includes,		yrealt.	
among others, all buildings and structures or parts thereof, for the display and sale of merchandise, and involving stocks of goods, wares or merchandise inciden- tal to such purposes and accessible to the public.		Dormitories	5 percent of the total, or at least one unit, whichever is greater.	

# Subpt. 101-19.6, App. A

11

### 4.1.5 Accessible Buildings: Additions

(c) Residential occupancies in one (1) and two (2) family dwellings where the occupancies are primarily perma- nent in nature and not classified as preceding residential categories or as institutional. Facilities Application One and two family dwelling:		Cement in baos All areas for which the in-			
Federally assisted, rental Federally assisted, homeownership Federally owned	5 percent of the total, or at least one unit, whichever is greater, in projects of 15 or more dwelling units, or as determined by the appropriate Federal agency following a local needs assessment con- ducted by local government bodies or states under applic- able regulations. To be determined by home buyer. 5 percent of the total, or at least one unit, whichever is	(13) Utility and Misc miscellaneous occupan accessory buildings and Facilities Fences over 6 ft high Tanks Cooling towers Retaining walls Buildings of less than 1,000 sq. ft such as: Private garages Carports Sheds	cies include, among others,		
	greater. ccupancy includes, among ing or structure, or portion	Agricultural buildin	gs		
thereof, for storage that is Occupancy.	not classified as a Hazardous		I <b>dings: Additions.</b> sting building shall comply I, Minimum Requirements,		
Facilities Metal desks Electrical coils Electrical motors Dry cell batteries Metal parts Empty cans Stoues Washers & Dryers Metal cabinets Glass bottles with noncombustible	Application All areas for which the in- tended use will require public access or which may result in employment of physically handicapped persons shall comply.	(1) Entrances. If a new addition to a building or facility does not have an entrance, then at least one entrance in the existing building or facility shall com-			
liquid Mirrors Foods in non- combustible containers Frozen foods Meats					
Fresh fruits and vegetables Dairy products Beer or wine up to 12 percent alcohol Distribution transformers		elements, spaces, or con existing building and th addition, then considera	s, and common areas. If mmon areas are located in the ey are not provided in the tion should be given to mak- ces, and common areas g building.		

### 4.1.5 Accessible Buildings: Additions

EXCEPTIONS: Mechanical rooms, storage areas, and other such minor additions which normally are not frequented by the public or employees of the facility are excepted from 4.1.5.

(5) Housing: (Reserved).

#### 4.1.6 Accessible Buildings: Alterations.

(1) General Alterations to existing buildings or facilities shall comply with the following:

(a) If existing elements, spaces, essential features, or common areas are altered, then each such altered element, space, feature, or area shall comply with the applicable provisions of 4.1.1 to 4.1.4 of 4.1, Minimum Requirements.

(b) If power-driven vertical access equipment (e.g., escalator) is planned or installed where none existed previously, or if new stairs (other than stairs installed to meet emergency exit requirements) requir-ing major structural changes are planned or installed where none existed previously, then a means of accessible vertical access shall be provided that complies with 4.7, Curb Ramps; 4.8, Ramps; 4.10, Elevators: or 4.11, Platform Lifts: except to the extent where it is structurally impracticable in transit facilities

(c) If alterations of single elements, when con-sidered together, amount to an alteration of a space of a building or facility, the entire space shall be made accessible.

(d) No alteration of an existing element, space, or area of a building shall impose a requirement for greater accessibility than that which would be required for new construction. For example, if the elevators and stairs in a building are being altered and the elevators are, in turn, being made accessible, then no accessibility modifications are required to the stairs connecting levels connected by the elevator.

(e) If the alteration work is limited solely to the electrical, mechanical, or plumbing system and does not involve the alteration of any elements and spaces required to be accessible under these standards, then 4.1.6(3) does not apply

(f) No new accessibility alterations will be required of existing elements or spaces previously constructed or altered in compliance with earlier standards issued pursuant to the Architectural Barriers Act of 1968, as amended.

(g) Mechanical rooms and other spaces which normally are not frequented by the public or employees of the building or facility or which by nature of their use are not required by the Architec-tural Barriers Act to be accessible are excepted from the requirements of 4.1.6.

(2) Where a building or facility is vacated and it is totally altered, then it shall be altered to comply with

12

#### 41 CFR Ch. 101 (7-1-97 Edition)

4.1.1 to 4.1.5 of 4.1, Minimum Requirements, except to the extent where it is structurally impracticable.

(3) Where substantial alteration occurs to a build ing or facility, then each element or space that is altered or added shall comply with the applicable provisions of 4.1.1 to 4.1.4 of 4.1. Minimum Requirements, except to the extent where it is structurally impracticable. The altered building or facility shall contain:

(a) At least one accessible route complying with 4.3, Accessible Route, and 4.1.6(a);

(b) At least one accessible entrance complying with 4.14. Entrances. If additional entrances are altered then they shall comply with 4.1.6(a); and

(c) The following toilet facilities, whichever is greater:

(i) At least one toilet facility for each sex in the altered building complying with 4.22, Toilet Rooms, and 4.23, Bathrooms, Bathing Facilities, and Shower Rooms

(ii) At least one toilet facility for each sex on each substantially altered floor, where such facilities are provided, complying with 4.22, Toilet Rooms; and 4.23, Bathrooms, Bathing Facilities, and Shower Rooms

(d) In making the determination as to what con-(a) In many the determination is to brain con-stitutes "substantial alteration," the agency issuing standards for the facility shall consider the total cost of all alterations (including but not limited to electrical, mechanical, plumbing, and structural changes) for a building or facility within any twelve (12) month period. For guidance in implementing this provision, an alteration to any building or facility is to be considered substantial if the total cost for this twelve month period amounts to 50 percent or more of the full and fair cash value of the building as defined in

EXCEPTION: If the cost of the elements and spaces required by 4.1.6(3)(a), (b), or (c) exceeds 15 percent of the total cost of all other alterations, then a schedule may be established by the standard setting and/or funding agency to provide the required improvements within a 5-year period.

EXCEPTION: Consideration shall be given to providing accessible elements and spaces in each altered building or facility complying with

4.6, Parking and Passenger Loading Zones, 4.15, Drinking Fountains and Water Coolers, (i) (ii )

- (iü )
- 4.25, Storage, 4.28, Alarms, (iv)
- (0)
- 4.31, Telephones, 4.32, Seating, Tables, and Work Surfaces, 4.33, Assembly Areas. (ni)
- (vii )

(4) Special technical provisions for alterations to existing buildings or facilities

Subpt. 101–19.6, App. A

(a) Ramps. Curb ramps and ramps to be constructed on existing sites or in existing buildings or facilities may have slopes and rises as shown in Table 2 if space limitations prohibit the use of a 1:12 slope or less.

#### Table 2 Allowable Ramp Dimensions for Construction in Existing Sites, Buildings, and Facilities

	Maximum Rise		Maximum Run	
Slope*	in	mm	ft	m
Steeper than 1:10 but no steeper than 1:8	3	75	2	0.6
Steeper than 1:12 but no steeper than 1:10	. 6	150	5	1.5

\*A slope steeper than 1:8 not allowed.

------

(b) Stairs. Full extension of stair handrails shall not be required in alterations where such extensions would be hazardous or impossible due to plan configuration.

(c) Elevators.

(i) If a safety door edge is provided in existing automatic elevators, then the automatic door reopening devices may be omitted (see 4.10.6).

(ii) Where existing shaft or structural elements prohibit strict compliance with 4.10.9, then the minimum floor area dimensions may be reduced by the minimum amount necessary, but in no case shall they be less than 48 in by 48 in (1220 mm by 1220 mm).

(d) Doors.

(i) Where existing elements prohibit strict compliance with the clearance requirements of 4.13.5, a projection of 5/8 in (16 mm) maximum will be permitted for the latch side door stop.

(ii) If existing thresholds measure 3/4 in (19 mm) high or less, and are beveled or modified to provide a beveled edge on each side, then they may be retained.

(e) Toilet rooms. Where alterations to existing facilities make strict compliance with 4.22 and 4.23 structurally impracticable, the addition of one "unisex" toilet per floor containing one water closet complying with 4.16 and one lavatory complying

### 4.1.7 Accessible Buildings: Historic Preservation

with 4.19, located adjacent to existing toilet facilities, will be acceptable in lieu of making existing toilet facilities for each sex accessible.

EXCEPTION: In instances of alteration work where provision of a standard stall (Fig. 30(a)) is structurally impracticable or where plumbing code requirements prevent combining existing stalls to provide space, an alternate stall (Fig. 30(b)) may be provided in lieu of the standard stall.

(1) Assembly areas.

(i) In alterations where it is structurally impracticable to disperse seating throughout the assembly area, seating may be located in collected areas as structurally feasible. Seating shall adjoin an accessible route that also serves as a means of emergency egress.

(ii) In alterations where it is structurally impracticable to alter all performing areas to be on an accessible route, then at least one of each type shall be made accessible.

(5) Housing. (Reserved).

#### 4.1.7 Accessible Buildings: Historic Preservation.

#### (1) Applicability.

(a) As a general rule, the accessibility provisions of part 4 shall be applied to 'qualified'' historic buildings and facilities. ''Qualified'' historic facilities are those buildings and facilities that are eligible for listing in the National Register of Historic Places, or such properties designated as historic under a statute of the appropriate state or local government body. Comments of the Advisory Council on Historic Preservation shall be obtained when required by Section 106 of the National Historic Presenvation Act of 1966, as amended, 16 U.S.C. 470 and 36 CFR Part 800, before any alteration to a qualified historic building.

(b) The Advisory Council shall determine, on a case-by-case basis, whether provisions required by part 4 for accessible routes (exterior and interior), ramps, entrances, toilets, parking, and displays and signage, would threaten or destroy the historic significance of the building or facility.

(c) If the Advisory Council determines that any of the accessibility requirements for features listed in 4.1.7(1) would threaten or destroy the historic significance of a building or facility, then the special application provisions of 4.1.7(2) for that feature may be utilized. The special application provisions listed under 4.1.7(2) may only be utilized following a written determination by the Advisory Council that application of a requirement contained in part 4 would threaten or destroy the historic integrity of a qualified building or facility.

#### 4.1.7 Accessible Buildings: Historic Preservation

#### (2) Historic Preservation: Minimum Requirements.

(a) At least one accessible route complying with 4.3 from a site access point to an accessible entrance shall be provided.

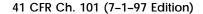
EXCEPTION: A ramp with a slope no greater than 1:6 for a run not to exceed 2 ft (610 mm) may be used as part of an accessible route at an entrance.

(b) At least one accessible entrance which is used by the public complying with 4.14 shall be provided.

EXCEPTION: If it is determined that no entrance used by the public can comply with 4.14, then access at any entrance not used by the general public but open (unlocked) with directional signs at the primary entrance may be used.

(c) If toilets are provided, then at least one toilet facility complying with 4.22 and 4.1.6 shall be provided along an accessible route that complies with 4.3. Such toilet facility may be "unisex" in design.

(d) Accessible routes from an accessible entrance to all publicly used spaces on at least the level of the accessible entrance shall be provided. Access should be provided to all levels of a building or facility in compliance with 4.1 whenever practical.



(e) Displays and written information, documents, etc., should be located where they can be seen by a seated person. Exhibits and signage displayed horizontally. e.g., books, should be no higher than 44 in (1120 mm) above the floor surface.

4.2 Space Allowance and Reach Ranges

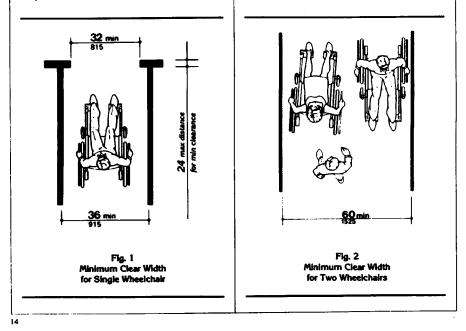
**4.2.1° Wheelchair Passage Width.** The minimum clear width for single wheelchair passage shall be 32 in (815 mm) at a point and 36 in (915 mm) continuously (see Fig. 1 and 24(e)).

4.2.2 Width for Wheelchair Passing. The minimum width for two wheelchairs to pass is 60 in (1525 mm) (see Fig. 2).

4.2.3° Wheelchair Turning Space. The space required for a wheelchair to make a 180-degree turn is a clear space of 60 in (1525 mm) diameter (see Fig. 3(a)) or a T-shaped space (see Fig. 3(b)).

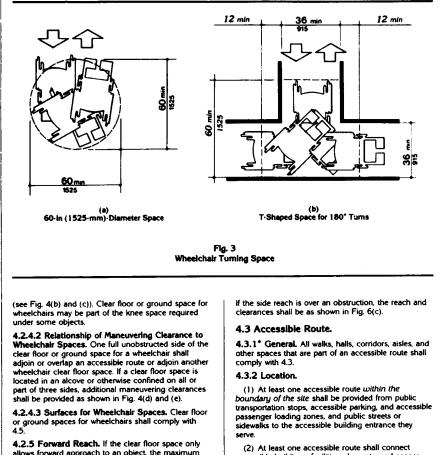
4.2.4\* Clear Floor or Ground Space for Wheelchairs.

**4.2.4.1 Size and Approach.** The minimum clear floor or ground space required to accommodate a single, stationary wheelchair occupant is 30 in by 48 in (760 mm by 1220 mm) (see Fig. 4(a)). The minimum clear floor or ground space for wheelchairs may be positioned for forward or parallel approach to an object



### Subpt. 101-19.6, App. A

4.3 Accessible Route



4.2.5 Forward Reach. If the clear floor space only allows forward approach to an object, the maximum high forward reach allowed shall be 48 in (1220 mm) (see Fig. 5(a)). The minimum low forward reach is 15 in (380 mm). If the high forward reach is over an obstruction, reach and clearances shall be as shown in Fig. 5(b).

**4.2.6° Side Reach.** If the clear floor space allows parallel approach by a person in a wheelchair, the maximum high side reach allowed shall be 54 in (1370 mm) and the low side reach shall be no less than 9 in (230 mm) above the floor (Fig. 6(a) and (b)).

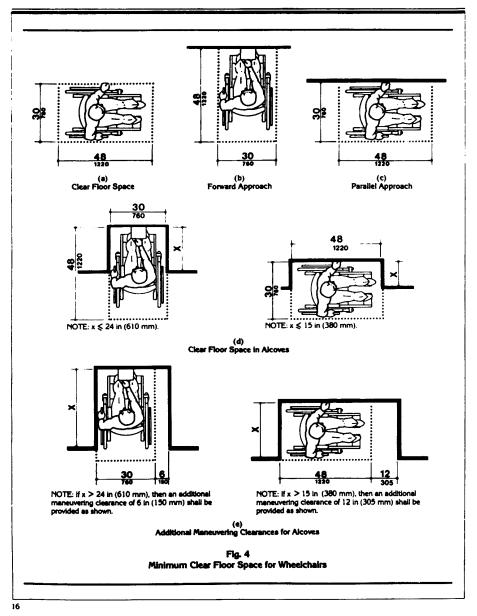
(2) At least one accessible route shall connect accessible buildings, facilities, elements, and spaces that are on the same site.

(3) At least one accessible route shall connect accessible building or facility entrances with all accessible spaces and elements and with all accessible dwelling units within the building or facility.

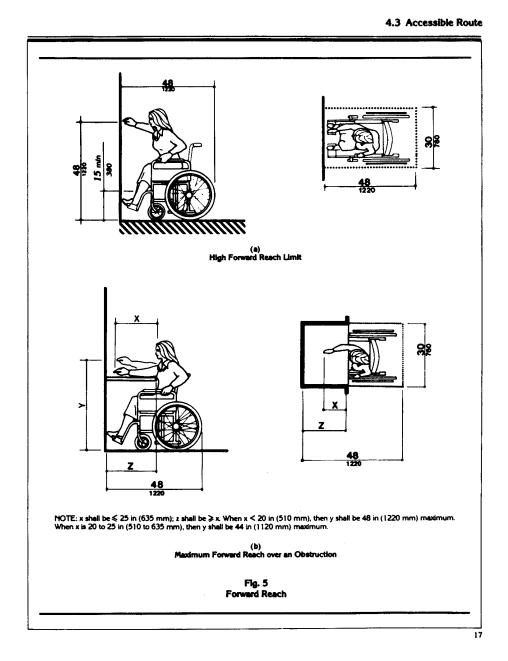
(4) An accessible route shall connect at least one accessible entrance of each accessible dwelling unit with those exterior and interior spaces and facilities that serve the accessible dwelling unit.

### 41 CFR Ch. 101 (7-1-97 Edition)





### Subpt. 101-19.6, App. A



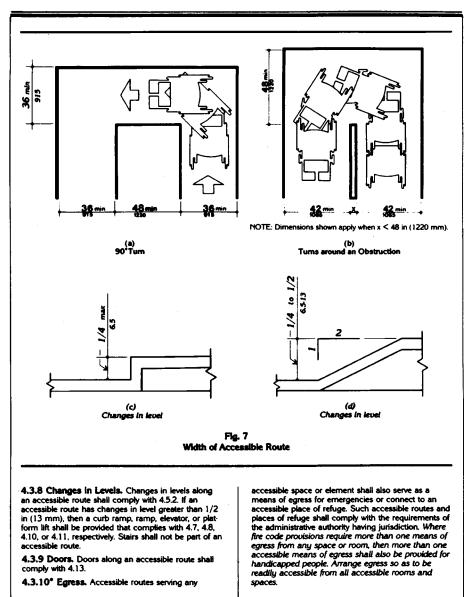
### 41 CFR Ch. 101 (7-1-97 Edition)

# 10 max 255 3 o ŝ 10 max 255 (a) Clear Floor Space Parallel Approach (b) High and Low Side Reach Limits ÍG į 2 3 (c) Maximum Side Reach over Obstruction Fig. 6 Side Reach **4.3.3 Width.** The minimum clear width of an access-ible route shall be 36 in (915 mm) except at doors (see 4.13.5). If a person in a wheelchair must make a turn around an obstruction, the minimum clear width of the accessible route shall be as shown in Fig. 7. 4.3.5 Head Room. Accessible routes shall comply with 4.4.2. 4.3.6 Surface Textures. The surface of an access-ible route shall comply with 4.5. 4.3.4 Passing Space. If an accessible route has less than 60 in (1525 mm) clear width, then passing spaces at least 60 in by 60 in (1525 mm by 1525 mm) shall be located at reasonable intervals not to exceed 200 ft (61 m). A T-intersection of two corridors or walks is an acceptable passing place. **4.3.7 Slope.** An accessible route with a running slope greater than 1:20 is a ramp and shall comply with 4.8. Nowhere shall the cross slope of an accessible route exceed 1:50. 18

### 4.3 Accessible Route

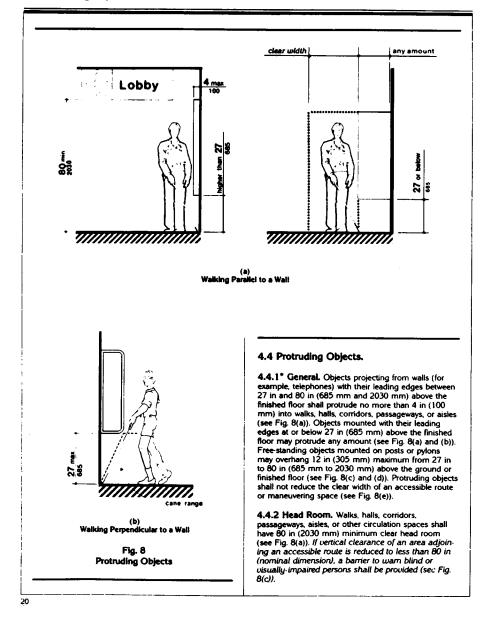


4.3 Accessible Route

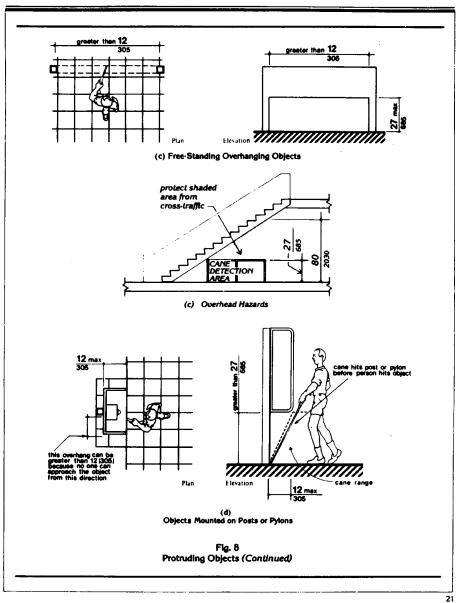


### 41 CFR Ch. 101 (7-1-97 Edition)

### 4.4 Protruding Objects



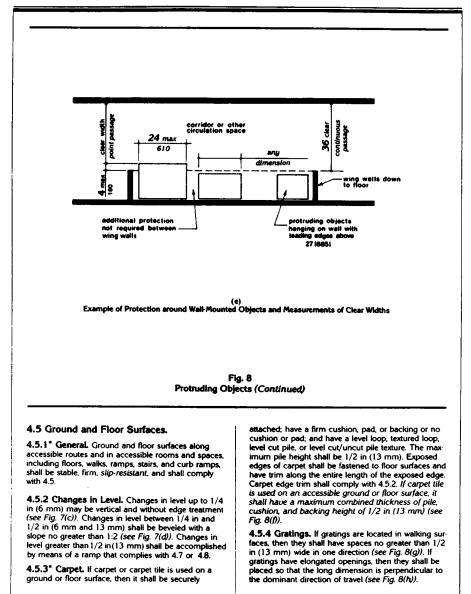





4.4 Protruding Objects

### 41 CFR Ch. 101 (7-1-97 Edition)

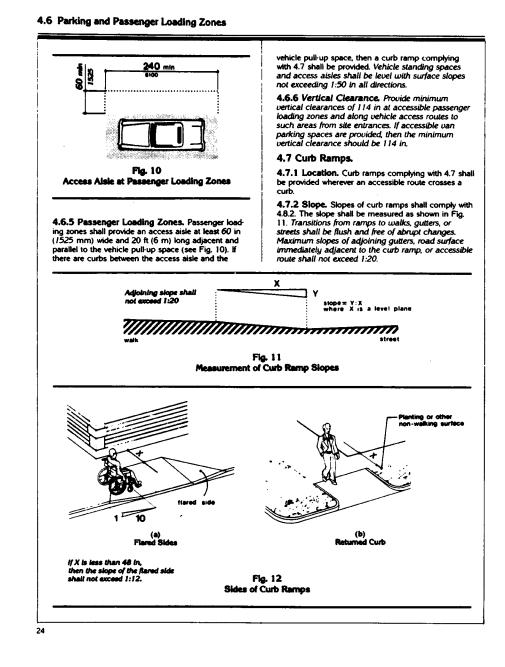
### 4.4 Protruding Objects



#### Subpt. 101-19.6, App. A



### 41 CFR Ch. 101 (7-1-97 Edition)



### Subpt. 101-19.6, App. A

#### 4.8 Ramps

4.7.3 Width. The minimum width of a curb ramp shall be 36 in (915 mm), exclusive of flared sides.

4.7.4 Surface. Surfaces of curb ramps shall comply with 4.5.

**4.7.5 Sides of Curb Ramps.** If a curb ramp is located where pedestrians must walk across the ramp. or where it is not protected by handrails or guardrails, then it shall have flared sides; the maximum slope of the flare shall be 1:10 (see Fig. 12(a)). Curb ramps with returned curbs may be used where pedestrians would not normally walk across the ramp (see Fig. 12(b)).

4.7.6 Built-up Curb Ramps. Built-up curb ramps shall be located so that they do not project into vehicular traffic lanes (see Fig. 13).

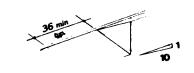


Fig. 13 Built-Up Curb Ramp

4.7.7 Warning Textures. (Removed and reserved).

**4.7.8 Obstructions.** Curb ramps shall be located or protected to prevent their obstruction by parked vehicles.

4.7.9 Location at Marked Crossings. Curb ramps at marked crossings shall be wholly contained within the markings, excluding any flared sides (see Fig. 15).

4.7.10 Diagonal Curb Ramps. If diagonal (or corner type) curb ramps have returned curbs or other well-defined edges, such edges shall be parallel to the direction of pedestrian flow. The bottom of diagonal curb ramps shall have 48 in (1220 mm) minimum clear space as shown in Fig. 15(c) and (d). If diagonal curb ramps are provided at marked crossings, the 48 in (1220 mm) clear space shall be within the markings (see Fig. 15(c) and (d)). If diagonal curb ramps have flared sides, they shall also have at least a 24 in (610 mm) long segment of straight curb located on each side of the curb ramp and within the marked crossing (see Fig. 15(c)).

**4.7.11 Islands.** Any raised islands in crossings shall be cut through level with the street or have curb ramps at both sides and a level area at least 48 in (1220 mm) long in the part of the island intersected by the crossings (see Fig. 15(a) and (b)).

**4.7.12 (Incurbed Intersections.** (Removed and reserved).

4.8 Ramps.

**4.8.1\* General.** Any part of an accessible route with a slope greater than 1:20 shall be considered a ramp and shall comply with 4.8.

**4.8.2\* Slope and Rise.** The least possible slope shall be used for any ramp. The maximum slope of a ramp in new construction shall be 1:12. The maximum rise for any run shall be 30 in (760 mm) (see Fig. 16). Curb ramps and ramps to be constructed on existing sites or in existing buildings or facilities may have slopes and rises as shown in Table 2 if space limitations prohibit the use of a 1:12 slope or less (*see 4.1.6*).

4.8.3 Clear Width. The minimum clear width of a ramp shall be 36 in (915 mm).

**4.8.4 Landings.** Ramps shall have level landings at the bottom and top of each run. Landings shall have the following features:

(1) The landing shall be at least as wide as the ramp run leading to it

(2) The landing length shall be a minimum of 60 in (1525 mm) clear.

(3) If ramps change direction at landings, the minimum landing size shall be 60 in by 60 in (1525 mm by 1525 mm).

(4) If a doorway is located at a landing, then the area in front of the doorway shall comply with 4.13.6.

**4.8.5° Handralls.** If a ramp run has a rise greater than 6 in (250 mm) or a horizontal projection greater than 72 in (1830 mm), then it shall have handrails on both sides. Handrails are not required on curb ramps. Handrails shall comply with 4.26 and shall have the following features:

 Handrails shall be provided along both sides of ramp segments. The inside handrail on switchback or dogleg ramps shall always be continuous.

(2) If handrails are not continuous, they shall extend at least 12 in (305 mm) beyond the top and bottom of the ramp segment and shall be parallel with the floor or ground surface.

(3) The clear space between the handrail and the vali shall be  $1 \cdot 1/2$  in (38 mm).

(4) Gripping surfaces shall be continuous.

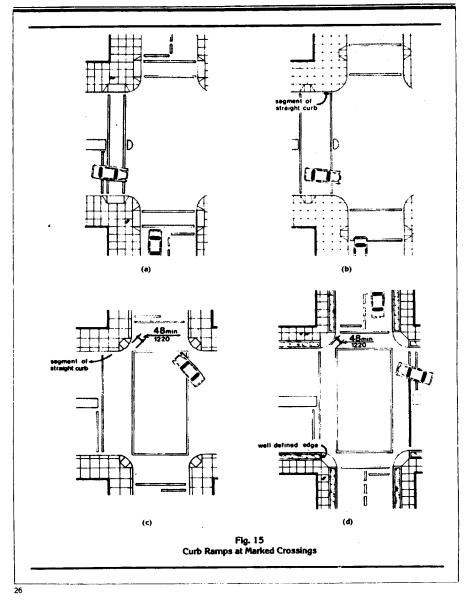
(5) Top of handrail gripping surfaces shall be mounted between 30 in and 34 in (760 mm and 865 mm) above ramp surfaces.

(6) Ends of handrails shall be either rounded or returned smoothly to floor, wall, or post.

(7) Handrails shall not rotate within their fittings.

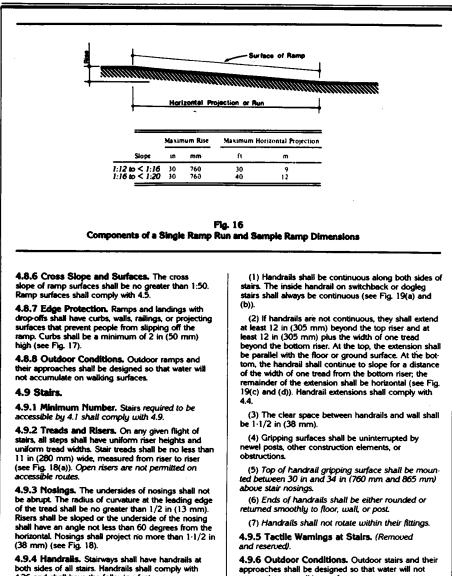
# 41 CFR Ch. 101 (7-1-97 Edition)





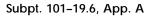
#### Subpt. 101-19.6, App. A





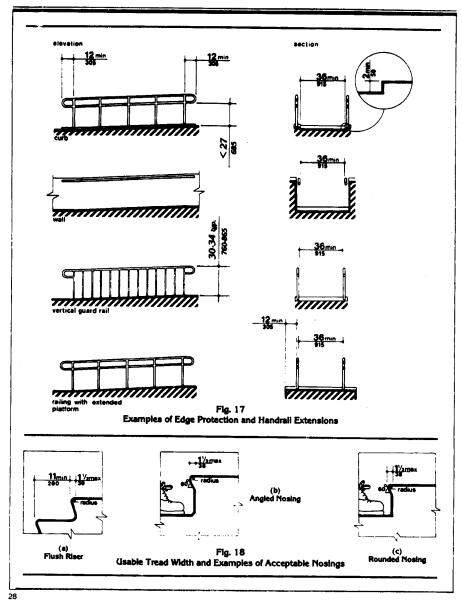
4.26 and shall have the following features:

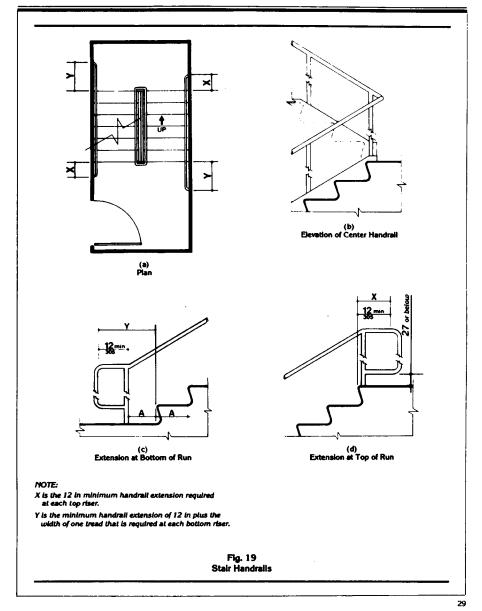
approaches shall be designed so that water will not accumulate on walking surfaces.



# 41 CFR Ch. 101 (7-1-97 Edition)







# Subpt. 101-19.6, App. A



### 41 CFR Ch. 101 (7-1-97 Edition)

### 4.10 Elevators

### 4.10 Elevators.

**4.10.1 General.** Accessible elevators shall be on an accessible route and shall comply with 4.10 and with the American National Standard Safety Code for Elevators, Durnbwaiters, Escalators, and Moving Walks, ANSI A17.1-1978 and A17.1a-1979. This standard does not preclude the use of residential or fully enclosed wheelchair lifts when appropriate and approved by administrative authorities. Freight elevators shall not be considered as meeting the requirements of this section, unless the only elevators provided are used as combination passenger and freight elevators for the public and employees.

**4.10.2 Automatic Operation.** Elevator operation shall be automatic. Each car shall be equipped with a self-leveling feature that will automatically bring the car to floor landings within a tolerance of 1/2 in (13 mm) under rated loading to zero loading conditions. This self-leveling feature shall be automatic and independent of the operating device and shall correct the overtravel or undertravel.

**4.10.3 Hall Call Buttons.** Call buttons in elevator lobbies and halls shall be centered at 42 in (1065 mm) above the floor. Such call buttons shall have visual signals to indicate when each call is registered and when each call is answered. Call buttons shall be a minimum of 3/4 in (19 mm) in the smallest dimension. The button designating the up direction shall be on top (see Fig. 20). Buttons shall be raised or flush. Objects mounted beneath hall call buttons shall not project into the elevator lobby more than 4 in (100 mm).

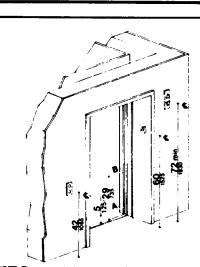
4.10.4 Hall Lanterns. A visible and audible signal shall be provided at each hoistway entrance to indicate which car is answering a call. Audible signals shall sound once for the up direction and twice for the down direction or shall have verbal annunciators that say "up" or "down." Visible signals shall have the following features:

(1) Hall lantern fixtures shall be mounted so that their centerline is at least 72 in (1830 mm) above the lobby floor.

(2) Visual elements shall be at least  $2 \cdot 1/2$  in (64 mm) in the smallest dimension.

(3) Signals shall be visible from the vicinity of the hall call button. In car lanterns located in cars, visible from the vicinity of hall call buttons, and conforming to the above requirements, shall be acceptable (see Fig. 20).

4.10.5 Raised Characters on Hoistway Entrances. All elevator hoistway entrances shall have raised floor designations provided on both jambs. The centerline of the characters shall be 60 in (1525 mm) from the floor. Such characters shall be 2 in (50 mm) high and shall comply with 4.30. Permanently applied plates are acceptable if they are permanently fixed to the jambs. (See Fig. 20).



NOTE: The automatic door reopening device is activated if an object passes through either line A or line B. Line A and line B represent the vertical locations of the door reopening device not requiring contact.

> Fig. 20 Hoistway and Elevator Entrances

4.10.6° Door Protective and Reopening Device. Elevator doors shall open and close automatically. They shall be provided with a reopening device that will stop and reopen a car door and hoistway door automatically if the door becomes obstructed by an object or person. The device shall be capable of completing these operations without requiring contact for an obstruction passing through the opening at heights of 5 in and 29 in (125 mm and 735 mm) from the floor (see Fig. 20). Door reopening devices shall remain effective for at least 20 seconds. After such an interval, doors may close in accordance with the requirements of ANSI A17.1-1978 and A17.1a-1979.

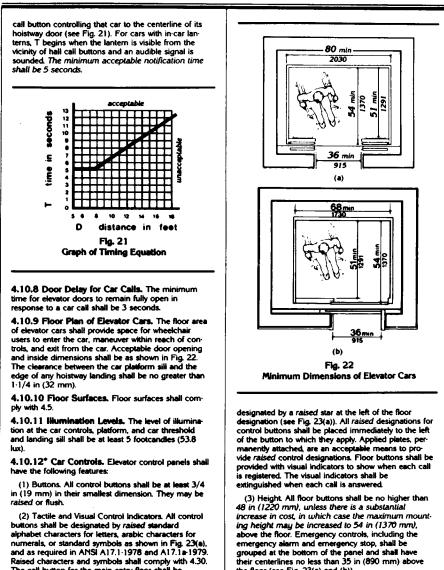
4.10.7\* Door and Signal Timing for Hall Calls. The minimum acceptable time from notification that a car is answering a call until the doors of that car start to close shall be calculated from the following equation:

$$T = \frac{D}{1.5 \text{ ft/s}} \qquad \text{or } T = \frac{D}{445 \text{ mm/s}}$$

where T = total time in seconds and D = distance (in feet or millimeters) from a point in the lobby or corridor 60 in (1525 mm) directly in front of the farthest

### Subpt. 101-19.6, App. A



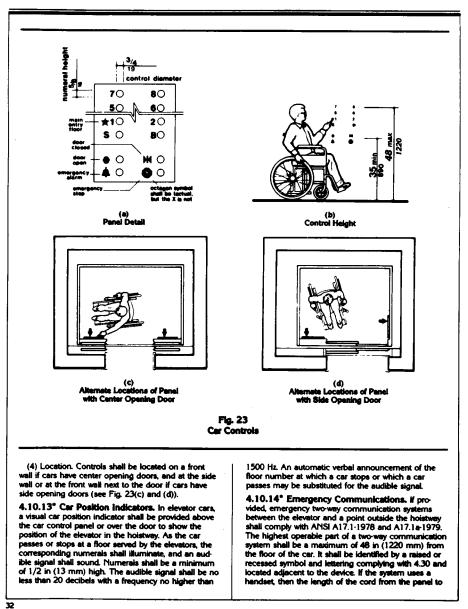


aphabet characters for letters, arabic characters for numerals, or standard symbols as shown in Fig. 23(a), and as required in ANSI A17.1-1978 and A17.1a-1979. Raised characters and symbols shall comply with 4.30. The call button for the main entry floor shall be

the floor (see Fig. 23(a) and (b)).

### 41 CFR Ch. 101 (7-1-97 Edition)

### 4.10 Elevators



### Subpt. 101-19.6, App. A

### 4.13 Doors

the handset shall be at least 29 in (735 mm). If the system is located in a closed compartment, the compartment door hardware shall conform to 4.27, Controls and Operating Mechanisms. The emergency intercommunication system shall not require voice communication.

#### 4.11\* Platform Lifts.

**4.11.1 Location.** Platform lifts permitted by 4.1 shall comply with the requirements of 4.11.

**4.11.2 Other Requirements.** If platform lifts are used, they shall comply with 4.2.4, 4.5, 4.27, and the applicable safety regulations of administrative authorities having jurisdiction.

**4.11.3 Entrance.** If platform lifts are used, then they should facilitate unassisted entry and exit from the lift in compliance with 4.11.2.

4.12 Windows. (Reserved).

#### 4.13 Doors.

**4.13.1 General.** Doors required to be accessible by 4.1 shall comply with the requirements of 4.13.

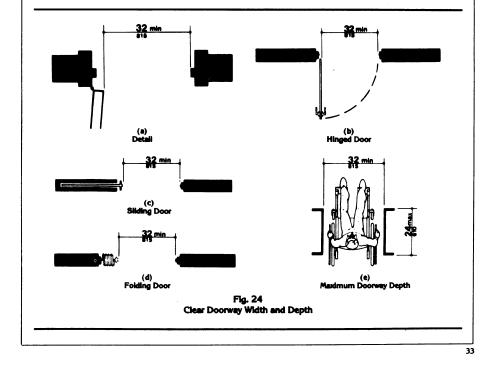
4.13.2 Revolving Doors and Turnstiles. Revolving doors or turnstiles shall not be the only means of passage at an accessible entrance or along an accessible route. An accessible gate or door shall be provided adjacent to the turnstile or revolving door and shall be so designed as to facilitate the same use pattern.

**4.13.3 Gates.** Gates, including ticket gates, shall meet all applicable specifications of 4.13.

4.13.4 Double-Leaf Doorways. If doorways have two independently operated door leaves, then at least one leaf shall meet the specifications in 4.13.5 and 4.13.6. That leaf shall be an active leaf.

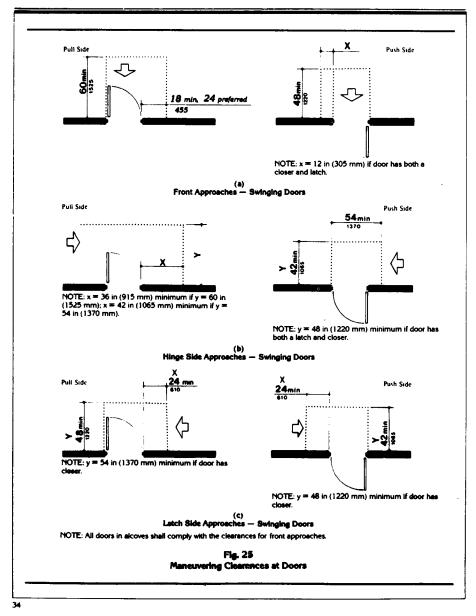
**4.13.5 Clear Width.** Doorways shall have a minimum clear opening of 32 in (815 mm) with the door open 90 degrees, measured between the face of the door and the stop (see Fig. 24(a), (b), (c), and (d)). Openings more than 24 in (610 mm) in depth shall comply with 4.2.1 and 4.3.3 (see Fig. 24(e)).

EXCEPTION: Doors not requiring full user passage, such as shallow closets, may have the clear opening reduced to 20 in (510 mm) minimum.

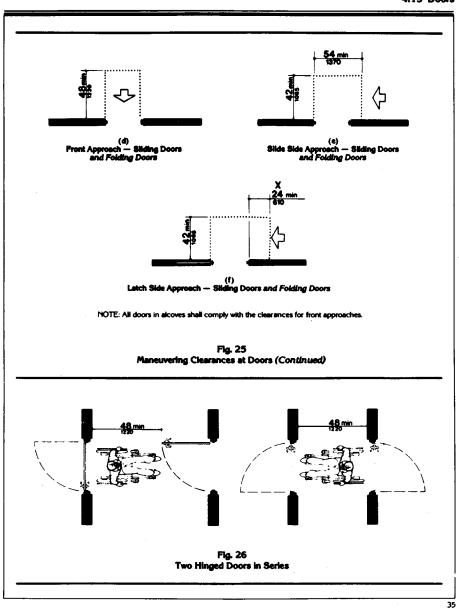


### 41 CFR Ch. 101 (7-1-97 Edition)





# Subpt. 101-19.6, App. A



4.13 Doors

#### 4.13 Doors

#### 4.13.6 Maneuvering Clearances at Doors. Minimum maneuvering clearances at doors that are

not automatic or power assisted shall be as shown in Fig. 25. The floor or ground area within the required clearances shall be level and clear. Entry doors to acute care hospital bedrooms for in-patients shall be exempted from the requirement for space at the latch side of the door (see dimension "x" in Fig. 25) if the door is at least 44 in (1120 mm) wide.

**4.13.7 Two Doors in Series.** The minimum space between two hinged or pivoted doors in series shall be 48 in (1220 mm) plus the width of any door swinging into the space. Doors in series shall swing either in the same direction or away from the space between the doors (see Fig. 26).

**4.13.8° Thresholds at Doorways.** Thresholds at doorways shall not exceed 3/4 in (19 mm) in height for exterior sliding doors or 1/2 in (13 mm) for other types of doors. Raised thresholds and floor level changes at accessible doorways shall be beveled with a slope no greater than 1:2 (see 4.5.2).

**4.13.9° Door Hardware.** Handles, pulls, latches, locks, and other operating devices on accessible doors shall have a shape that is easy to grasp with one hand and does not require tight grasping, tight pinching, or twisting of the wrist to operate. Lever-operated mechanisms, push-type mechanisms, and U-shaped handles are acceptable designs. When sliding doors are fully open, operating hardware shall be exposed and usable from both sides. In dwelling units, only doors at accessible entrances to the unit itself shall comply with the requirements of this paragraph. Doors to hazardous areas shall have hardware complying with 4.29.3. Mount no hardware required for accessible door pasage higher than 48 in (1220 mm) above finished floor.

**4.13.10° Door Closers.** If a door has a closer, then the sweep period of the closer shall be adjusted so that from an open position of 70 degrees, the door will take at least 3 seconds to move to a point 3 in (75 mm) from the latch, measured to the leading edge of the door.

4.13.11° Door Opening Force. The maximum force for pushing or pulling open a door shall be as follows:

(1) Fire doors shall have the minimum opening force allowable by the appropriate administrative authority.

(2) Other doors.

- (a) exterior hinged doors: (Reserved).
- (b) interior hinged doors: 5 lbf (22.2N)

(c) sliding or folding doors: 5 lbf (22.2N)

These forces do not apply to the force required to retract latch bolts or disengage other devices that may hold the door in a closed position.

#### 41 CFR Ch. 101 (7-1-97 Edition)

4.13.12° Automatic Doors and Power-Assisted Doors. If an automatic door is used, then it shall comply with American National Standard for Power-Operated Doors, ANSI A156.10-1979. Slowly opening, low-powered, automatic doors shall be considered a type of custom design installation as described in paragraph 1.1.1 of ANSI A156.10-1979. Such doors shall not open to back check faster than 3 seconds and shall require no more than 15 lbf (66.6N) to stop door movement. If a power-assisted door is used, its door-opening force shall comply with 4.13.11 and its closing shall conform to the requirements in section 10 of ANSI A156.10-1979.

#### 4.14 Entrances.

**4.14.1 Minimum Number.** Entrances required to be accessible by 4.1 shall be part of an accessible route and shall comply with 4.3. Such entrances shall be connected by an accessible route to public transportation stops, to accessible parking and passenger loading zones, and to public streets or sidewalks if available (see 4.3.2(1)). They shall also be connected by an accessible route to all accessible spaces or elements within the building or facility.

4.14.2 Service Entrances. A service entrance shall not be the sole accessible entrance unless it is the only entrance to a building or facility (for example, in a factory or garage).

#### 4.15 Drinking Fountains and Water Coolers.

**4.15.1 Minimum Number.** Drinking fountains or water coolers required to be accessible by 4.1 shall comply with 4.15.

**4.15.2° Spout Height.** Spouts shall be no higher than 36 in (915 mm), measured from the floor or ground surfaces to the spout outlet (see Fig. 27(a)).

**4.15.3 Spout Location.** The spouts of drinking fountains and water coolers shall be at the front of the unit and shall direct the water flow in a trajectory that is parallel or nearly parallel to the front of the unit. The spout shall provide a flow of water at least 4 in (100 mm) high so as to allow the insertion of a cup or glass under the flow of water.

**4.15.4 Controls.** Controls shall comply with 4.27.4. Unit controls shall be front mounted or side mounted near the front edge.

#### 4.15.5 Clearances.

(1) Wall- and post-mounted cantilevered units shall have a clear knee space between the bottom of the apron and the floor or ground at least 27 in (685 mm) high, 30 in (760 mm) wide, and 17 in to 19 in (430 mm to 485 mm) deep (see Fig. 27(a) and (b)). Such units shall also have a minimum clear floor space 30 in by 48 in (760 mm by 1220 mm) to allow a person in a wheelchair to approach the unit facing forward.

# Subpt. 101-19.6, App. A

# 4.16 Water Closets

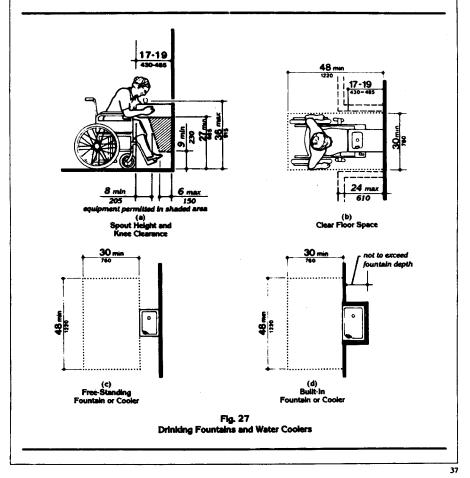
(2) Free-standing or built-in units not having a clear space under them shall have a clear floor space at least 30 in by 48 in (760 mm by 1220 mm) that allows a person in a wheelchair to make a parallel approach to the unit (see Fig. 27(c) and (d)). This clear floor space shall comply with 4.2.4.

#### 4.16 Water Closets.

**4.16.1 General.** Accessible water closets shall comply with 4.16. For water closets in accessible dwelling units, see 4.34.5.2. 4.16.2 Clear Floor Space. Clear floor space for water closets not in stalls shall comply with Fig. 28. Clear floor space may be arranged to allow either a left-handed or right-handed approach.

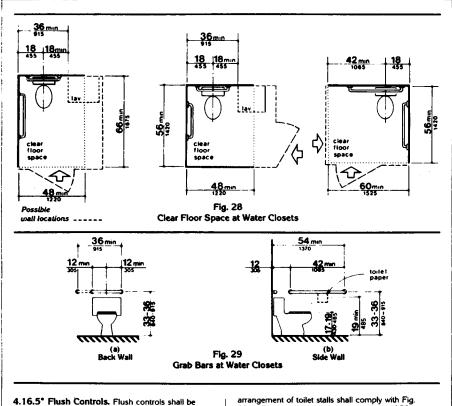
**4.16.3° Height.** The height of water closets shall be 17 in to 19 in (430 mm to 485 mm), measured to the top of the toilet seat (see Fig. 29(b)). Seats shall not be sprung to return to a lifted position.

4.16.4° Grab Bars. Grab bars for water closets not located in stalls shall comply with Fig. 29 and 4.26.



## 41 CFR Ch. 101 (7-1-97 Edition)





4.16.5" Flush Controls. Flush controls shall be hand operated or automatic and shall comply with 4.27.4. Controls for flush valves shall be mounted on the wide side of toilet areas no more than 44 in (1120 mm) above the floor.

**4.16.6 Dispensers.** Toilet paper dispensers shall be installed within reach, as shown in Fig. 29(b). Dispensers that control delivery, or that do not permit continuous paper flow, shall not be used.

#### 4.17 Toilet Stalls.

38

**4.17.1 Location.** Accessible toilet stalls shall be on an accessible route and shall meet the requirements of **4.17**.

**4.17.2 Water Closets.** Water closets in accessible stalls shall comply with 4.16.

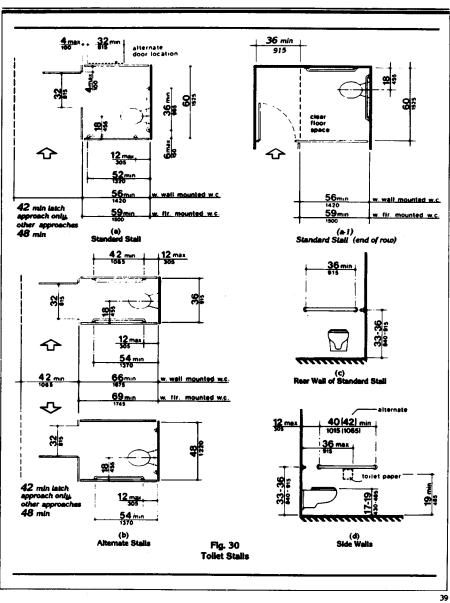
4.17.3 Size and Arrangement. The size and

arrangement of toilet stalls shall comply with Fig. 30(a). Toilet stalls with a minimum depth of 56 in (1420 mm) (see Fig. 30(a)) shall have wall-mounted water closets. If the depth of toilet stalls is increased at least 3 in (75 mm), then a floor-mounted water closet may be used. Arrangements shown for stalls may be reversed to allow either a left- or right-hand approach.

EXCEPTION: In instances of alteration work where provision of a standard stall (Fig. 30(a)) is structurally impracticable or where plumbing code requirements prevent combining existing stalls to provide space, an alternate stall (Fig. 30(b)) may be provided in lieu of the standard stall.

**4.17.4 Toe Clearances.** In standard stalls, the front partition and at least one side partition shall provide a toe clearance of at least 9 in (230 mm) above the floor. If the depth of the stall is greater than 60 in (1525 mm), then the toe clearance is not required.

Subpt. 101-19.6, App. A



4.17 Toilet Stails

# 4.17 Toilet Stalls

**4.17.5° Doors.** Toilet stall doors shall comply with 4.13. If toilet stall approach is from the latch side of the stall door, clearance between the door side of the stall and any obstruction may be reduced to a minimum of 42 in (1065 mm).

**4.17.6 Grab Bars.** Grab bars complying with the length and positioning shown in Fig. 30(a), (b), (c), and (d) shall be provided. Grab bars may be mounted with any desired method as long as they have a gripping surface at the locations shown and do not obstruct the required clear floor area. Grab bars shall comply with 4.26.

#### 4.18 Urinals.

**4.18.1 General.** Accessible urinals shall comply with 4.18.

**4.18.2 Height.** Urinals shall be stall-type or wall-hung with an elongated rim at a maximum of 17 in (430 mm) above the floor.

4.18.3 Clear Floor Space. A clear floor space 30 in by 48 in (760 mm by 1220 mm) shall be provided in front of urinals to allow forward approach. This clear space shall adjoin or overlap an accessible route and shall comply with 4.2.4. Urinal shields that do not extend beyond the front edge of the urinal rim may be provided with 29 in (735 mm) clearance between them.

4.18.4 Flush Controls. Flush controls shall be hand operated or automatic, and shall comply with 4.27.4, and shall be mounted no more than 44 in (1120 mm) above the floor.

#### 4.19 Lavatories and Mirrors.

4.19.1 General. The requirements of 4.19 shall apply to lavatory fixtures, vanities, and built-in lavatories.

**4.19.2 Height and Clearances.** Lavatories shall be mounted with the rim or counter surface no higher than 34 in (865 mm) above the finished floor. Provide a clearance of at least 29 in (735 mm) from the floor to the bottom of the apron. Knee and toe clearance shall comply with Fig. 31.

4.19.3 Clear Floor Space. A clear floor space 30 in by 48 in (760 mm by 1220 mm) complying with 4.2.4 shall be provided in front of a lavatory to allow forward approach. Such clear floor space shall adjoin or overlap an accessible route and shall extend a maximum of 19 in (485 mm) underneath the lavatory (see Fig. 32).

4.19.4 Exposed Pipes and Surfaces. Hot water and drain pipes under lavatories shall be insulated or otherwise covered. There shall be no sharp or abrasive surfaces under lavatories.

**4.19.5 Faucets.** Faucets shall comply with 4.27.4. Lever-operated, push-type, and electronically controlled mechanisms are examples of acceptable designs. Selfclosing valves are allowed if the faucet remains open for at least 10 seconds.

40

#### 41 CFR Ch. 101 (7-1-97 Edition)

**4.19.6° Mirrors.** Mirrors shall be mounted with the bottom edge of the reflecting surface no higher than 40 in (1015 mm) from the floor (see Fig. 31).

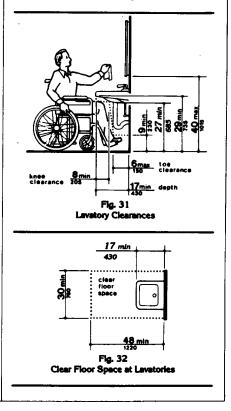
#### 4.20 Bathtubs.

**4.20.1 General.** Accessible bathtubs shall comply with 4.20. For bathtubs in *accessible* dwelling units, see 4.34.5.4.

**4.20.2 Floor Space.** Clear floor space in front of bathtubs shall be as shown in Fig. 33.

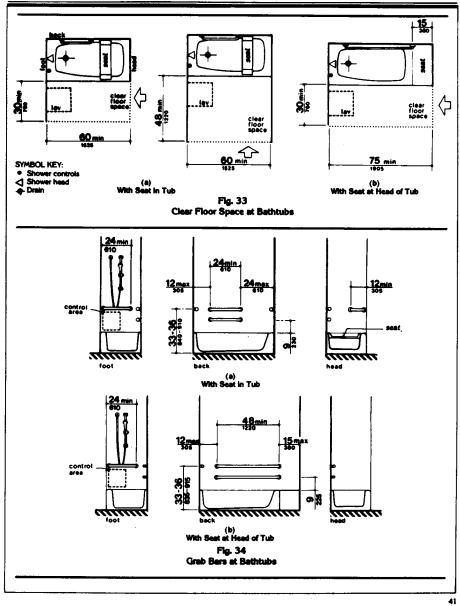
4.20.3 Seat. An in-tub seat or a seat at the head end of the tub shall be provided as shown in Fig. 33 and 34. The structural strength of seats and their attachments shall comply with 4.26.3. Seats shall be mounted securely and shall not slip during use.

4.20.4 Grab Bars. Grab bars complying with 4.26 shall be provided as shown in Fig. 33 and 34.



# Subpt. 101-19.6, App. A

4.20 Bathtubs



#### 4.20 Bathtubs

4.20.5 Controls. Faucets and other controls complying with 4.27.4 shall be located as shown in Fig. 34.

**4.20.6 Shower Unit.** A shower spray unit with a hose at least 60 in (1525 mm) long that can be used as a fixed shower head or as a hand-held shower shall be provided.

4.20.7 Bathtub Enclosures. If provided, enclosures for bathtubs shall not obstruct controls or transfer from wheekhairs onto bathtub seats or into tubs. Enclosures on bathtubs shall not have tracks mounted on their rims.

4.21 Shower Stalls.

**4.21.1° General.** Accessible shower stalls shall comply with 4.21. For shower stalls in accessible dwelling units, see 4.34.5.5.

**4.21.2 Size and Clearances.** Shower stall size and clear floor space shall comply with Fig. 35(a) or (b). The shower stall in Fig. 35(a) shall be 36 in by 36 in (915 mm by 915 mm). The shower stall in Fig. 35(b) will fit into the space required for a bathtub.

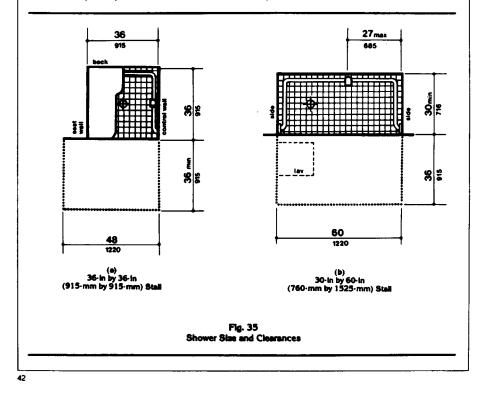
41 CFR Ch. 101 (7–1–97 Edition)

**4.21.3 Seat.** A seat shall be provided in shower stalls 36 in by 36 in (915 mm by 915 mm) and shall be as shown in Fig. 36. The seat shall be mounted 17 in to 19 in (430 mm to 485 mm) from the bathroom floor and shall extend the full depth of the stall. The seat shall be on the wall opposite the controls. The structural strength of seats and their attachments shall comply with 4.26.3.

4.21.4 Grab Bars. Grab bars complying with 4.26 shall be provided as shown in Fig. 37.

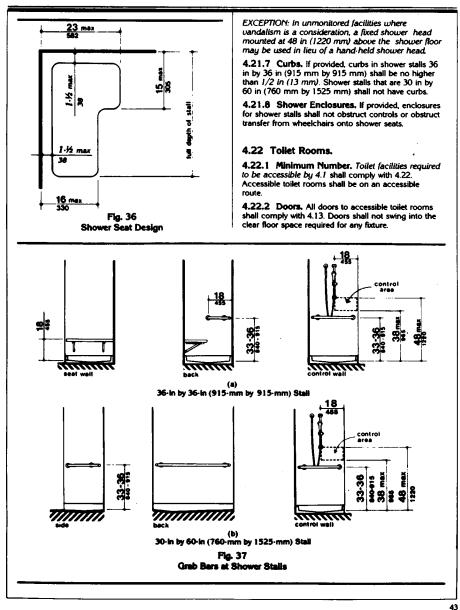
**4.21.5 Controls.** Faucets and other controls complying with 4.27.4 shall be located as shown in Fig. 37. In shower stalls 36 in by 36 in (915 mm by 915 mm), all controls, faucets, and the shower unit shall be mounted on the side wall opposite the seat.

4.21.6 Shower (Init. A shower spray unit with a hose at least 60 in (1525 mm) long that can be used as a fixed shower head or as a hand-held shower shall be provided.



# Subpt. 101-19.6, App. A

#### 4.22 Toilet Rooms



#### 4.22 Toilet Rooms

**4.22.3 Clear Floor Space.** The accessible fixtures and controls required in 4.22.4, 4.22.5, 4.22.6, and 4.22.7 shall be on an accessible route. An unobstructed turning space complying with 4.2.3 shall be provided within an accessible toilet room. The clear floor space at fixtures and controls, the accessible route, and the turning space may overlap.

EXCEPTION: In toilet rooms with only one water closet and one lavatory, a clear floor space of 30 in by 60 in (815 mm by 1525 mm) may be used in lieu of the unobstructed turning space.

**4.22.4 Water Closets.** If toilet stalls are provided, then at least one shall comply with 4.17; its water closet shall comply with 4.16. If water closets are not in stalls, then at least one shall comply with 4.16.

**4.22.5 (Irinals.** If urinals are provided, *then* at least one shall comply with 4.18.

4.22.6 Lavatories and Mirrors. If lavatories and mirrors are provided, *then* at least one of each shall comply with 4.19.

4.22.7 Controls and Dispensers. If controls, dispensers, receptacles, or other equipment is provided, then at least one of each shall be on an accessible route and shall comply with 4.27.

4.23 Bathrooms, Bathing Facilities, and Shower Rooms.

**4.23.1 Minimum Number.** Bathrooms, bathing facilities, or shower rooms *required to be accessible by 4.1* shall comply with 4.23 and shall be on an accessible route. For adaptable bathrooms in accessible dwelling units, see 4.34.5.

**4.23.2 Doors.** Doors to accessible bathrooms shall comply with 4.13. Doors shall not swing into the floor space required for any fixture.

4.23.3 Clear Floor Space. The accessible futures and controls required in 4.23.4, 4.23.5, 4.23.6, 4.23.7, 4.23.8, and 4.23.9 shall be on an accessible route. An unobstructed turning space complying with 4.2.3 shall be provided within an accessible bathroom. The clear floor spaces at fixtures and controls, the accessible route, and the turning space may overlap.

EXCEPTION: In bathrooms with only one water closet, one lavatony, and one bathtub or shower, a clear floor space of 30 in by 60 in (760 mm by 1525 mm) may be used in lieu of the unobstructed turning space.

4.23.4 Water Closets. If toilet stalls are provided, then at least one shall comply with 4.17; its water closet shall comply with 4.16. If water closets are not in stalls, then at least one shall comply with 4.16.

**4.23.5 Urinals.** If urinals are provided, then at least one shall comply with 4.18.

**4.23.6 Lavatories and Mirrors.** If lavatories and mirrors are provided, then at least one of each shall comply with 4.19.

41 CFR Ch. 101 (7-1-97 Edition)

4.23.7 Controls and Dispensers. If controls, dispensers, receptacles, or other equipment is provided, then at least one of each shall be on an accessible route and shall comply with 4.27.

4.23.8 Bathing and Shower Facilities. If tubs or showers are provided, then at least one accessible tub that complies with 4.20 or at least one accessible shower that complies with 4.21 shall be provided.

4.23.9° Medicine Cabinets. If medicine cabinets are provided, at least one shall be located with a usable shelf no higher than 44 in (1120 mm) above the floor space. The floor space shall comply with 4.2.4.

#### 4.24 Sinks.

**4.24.1 General.** Sinks required to be accessible by 4.1 shall comply with 4.24. Sinks in kitchens of accessible dwelling units shall comply with 4.34.6.5.

4.24.2 Height. Sinks shall be mounted with the counter or rim no higher than 34 in (865 mm) from the floor.

**4.24.3 Knee Clearance.** Knee clearance that is *at least* 27 in (685 mm) high, 30 in (760 mm) wide, and 19 in (485 mm) deep shall be provided underneath sinks.

4.24.4 Depth. Each sink shall be a maximum of 6·1/2 in (165 mm) deep.

**4.24.5 Clear Floor Space.** A clear floor space at least 30 in by 48 in (760 mm by 1220 mm) complying with 4.2.4 shall be provided in front of a sink to allow forward approach. The clear floor space shall be on an accessible route and shall extend a maximum of 19 in (485 mm) underneath the sink (see Fig. 32).

4.24.6 Exposed Pipes and Surfaces. Hot water and drain pipes exposed under sinks shall be insulated or otherwise covered. There shall be no sharp or abrasive surfaces under sinks.

**4.24.7 Faucets.** Faucets shall comply with 4.27.4. Lever-operated, push-type, touch-type, or electronically controlled mechanisms are acceptable designs.

#### 4.25 Storage.

**4.25.1 General.** Fixed storage facilities such as cabinets, shelves, closets, and drawers *required to be* accessible by 4.1 shall comply with 4.25.

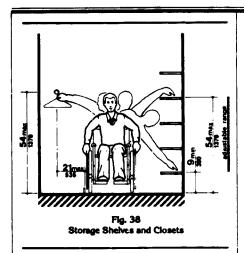
4.25.2 Clear Floor Space. A clear floor space at least 30 in by 48 in (760 mm by 1220 mm) complying with 4.2.4 that allows either a forward or parallel approach by a person using a wheelchair shall be provided at accessible storage facilities.

4.25.3 Height. Accessible storage spaces shall be within at least one of the reach ranges specified in 4.2.5 and 4.2.6. Clothes rods shall be a maximum of 54 in (1370 mm) from the floor (see Fig. 38).

**4.25.4 Hardware.** Hardware for accessible storage facilities shall comply with 4.27.4. Touch latches and U-shaped pulls are acceptable.

#### Subpt. 101-19.6, App. A

#### 4.28 Alarms



# 4.26 Handrails, Grab Bars, and Tub and Shower Seats.

**4.26.1° General.** All handrails, grab bars, and tub and shower seats required to be accessible by 4.1, 4.8, or 4.9 shall comply with 4.26

**4.26.2°** Size and Spacing of Grab Bars and **Handrails.** The diameter or width of the gripping surfaces of a handrail or grab bar shall be  $1\cdot1/4$  in to  $1\cdot1/2$  in (32 mm to 38 mm), or the shape shall provide an equivalent gripping surface. If handrails or grab bars are mounted adjacent to a wall, the space between the wall and the grab bar shall be  $1\cdot1/2$  in (38 mm) (see Fig. 39(a), (b), and (c)). Handrails may be located in a recess if the recess is a maximum of 3 in (75 mm) deep and extends at least 18 in (455 mm) above the top of the rail (see Fig. 39(d)).

**4.26.3 Structural Strength.** The structural strength of grab bars, tub and shower seats, fasteners, and mounting devices shall meet the following socification:

(1) Bending stress in a grab bar or seat induced by the maximum bending moment from the application of 250 lbf (1112N) shall be less than the allowable stress for the material of the grab bar or seat.

(2) Shear stress induced in a grab bar or seat by the application of 250 lbf (1112N) shall be less than the allowable shear stress for the material of the grab bar or seat. If the connection between the grab bar or seat and its mounting bracket or other support is considered to be fully restrained, then direct and torsional shear stresses shall be totaled for the combined shear stress, which shall not exceed the allowable shear stress. (3) Shear force induced in a fastener or mounting device from the application of 250 lbf (1112N) shall be less than the allowable lateral load of either the fastener or mounting device or the supporting structure, whichever is the smaller allowable load.

(4) Tensile force induced in a fastener by a direct tension force of 250 lbf (1112N) plus the maximum moment from the application of 250 lbf (1112N) shall be less than the allowable withdrawal and the supporting structure.

(5) Grab bars shall not rotate within their fittings.

4.26.4 Eliminating Hazards. A handrail or grab bar and any wall or other surface adjacent to it shall be free of any sharp or abrasive elements. Edges shall have a minimum radius of 1/8 in (3.2 mm).

#### 4.27 Controls and Operating Mechanisms.

**4.27.1 General.** Controls and operating mechanisms *required to be accessible by 4.1* shall comply with 4.27.

**4.27.2 Clear Floor Space.** Clear floor space complying with 4.2.4 that allows a forward or a parallel approach by a person using a wheelchair shall be provided at controls, dispensers, receptacles, and other operable equipment.

**4.27.3**<sup>\*</sup> **Height.** The highest operable part of all controls, dispensers, receptacles, and other operable equipment shall be placed within at least one of the reach ranges specified in 4.2.5 and 4.2.6. Except where the use of special equipment dictates otherwise, electrical and communications system receptacles on walls shall be mounted no less than 15 in (380 mm) above the floor.

**4.27.4 Operation.** Controls and operating mechanisms shall be operable with one hand and shall not require tight grasping, pinching, or twisting of the wrist. The force required to activate controls shall be no greater than 5 lbf (22.2 N).

#### 4.28 Alarms.

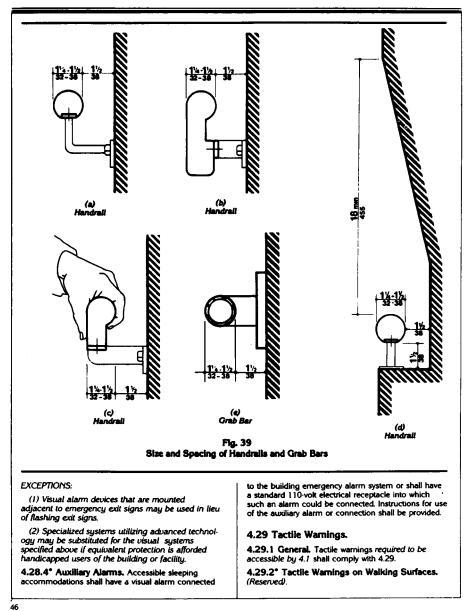
**4.28.1 General.** Alarm systems required to be accessible by 4.1 shall comply with 4.28.

4.28.2\* Audible Alarms. If provided, audible emergency alarms shall produce a sound that exceeds the prevailing equivalent sound level in the room or space by at least 15 decibels or exceeds any maximum sound level with a duration of 30 seconds by 5 decibels, whichever is louder. Sound levels for alarm signals shall not exceed 120 decibels.

4.28.3° Visual Alarms. If provided, electrically powered internally illuminated emergency exit signs shall flash as a visual emergency alarm in conjunction with audible emergency alarms. The flashing frequency of visual alarm devices shall be less than 5 Hz. If such alarms use electricity from the building as a power source, then they shall be installed on the same system as the audible emergency alarms.

# 41 CFR Ch. 101 (7-1-97 Edition)





#### Subpt. 101-19.6, App. A

#### 4.31 Telephones

4.29.3\* Tactile Warnings on Doors to Hazardous Areas. Doors that lead to areas that might prove dangerous to a blind person (for example, doors to loading platforms, boiler rooms, stages, and the like) shall be made identifiable to the touch by a textured surface on the door handle, knob, pull, or other operating hardware. This textured surface may be made by knurling or roughing or by a material applied to the contact surface. Such textured surfaces shall not be provided for emergency exit doors or any doors other than those to hazardous areas.

4.29.4 Tactile Warnings at Stairs. (Reserved). 4.29.5\* Tactile Warnings at Hazardous Vehicular Areas. (Reserved).

4.29.6\* Tactile Warnings at Reflecting Pools. (Reserved)

4.29.7\* Standardization. Textured surfaces for tactile *door* warnings shall be standard within a building, facility, site, or complex of buildings.

4.30 Signage.

4.30.1\* General. Signage shall comply with 4.30 as specified in 4.1.

4.30.2\* Character Proportion. Letters and numbers on signs shall have a width-to-height ratio between 3:5 and 1:1 and a stroke width-to-height ratio between 1:5 and 1:10.

4.30.3\* Color Contrast. Characters and symbols shall contrast with their background - either light characters on a dark background or dark characters on a light background.

4.30.4\* Raised Characters or Symbols. Letters and numbers on signs shall be raised 1/32 in (0.8 mm) minimum and shall be sans serif characters. Raised characters or symbols shall be at least 5/8 in (16 mm) high, but no higher than 2 in (50 mm). Symbols or pictographs on signs shall be raised 1/32 in (0.8 mm) minimum

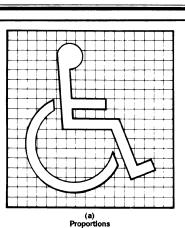
**4.30.5 Symbols of Accessiblity.** Accessible facilities *required to be* identified by *4.1, shall use* the international symbol of accessibility. The symbol shall be displayed as shown in Fig. 43.

4.30.6 Mounting Location and Height. Interior signage shall be located alongside the door on the latch side and shall be mounted at a height of between 54 in and 66 in (1370 mm and 1675 mm) above the finished floor.

#### 4.31 Telephones.

4.31.1 General. Public telephones required to be accessible by 4.1 shall comply with 4.31.

**4.31.2 Clear Floor or Ground Space.** A clear floor or ground space at least 30 in by 48 in (760 mm by 1220 mm) that allows either a forward or parallel approach by a person using a wheelchair shall be provided at telephones (see Fig. 44). The clear floor or





(b) Display Conditions

Fig. 43 International Symbol of Accessibility

ground space shall comply with 4.2.4. Bases, enclosures, and fixed seats shall not impede approaches to telephones by people who use wheelchairs.

4.31.3\* Mounting Height. The highest operable part of the telephone shall be within the reach ranges specified in 4.2.5 or 4.2.6.

4.31.4 Protruding Objects. Telephones shall comply with 4.4.

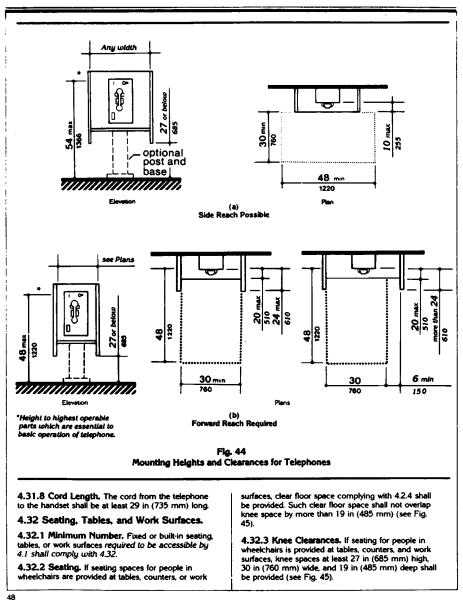
4.31.5\* Equipment for Hearing Impaired People. Telephones shall be equipped with a receiver that generates a magnetic field in the area of the receiver cap. Volume controls shall be provided in accordance with 4.1.2.

4.31.6 Controls. Telephones shall have pushbutton controls where service for such equipment is available.

4.31.7 Telephone Books. Telephone books, if provided, shall be located in a position that complies with the reach ranges specified in 4.2.5 and 4.2.6.

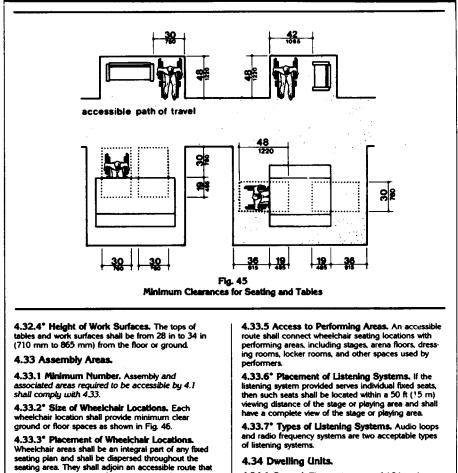
## 41 CFR Ch. 101 (7-1-97 Edition)

4.31 Telephones



#### Subpt. 101-19.6, App. A





also serves as a means of egress in case of emergency and shall be located to provide lines of sight compar-able to those for all viewing areas.

EXCEPTION: Accessible viewing positions may be clustered for bleachers, balconies, and other areas having sight lines that require slopes of greater than 5 percent. Equivalent accessible viewing positions may be located on levels having accessible egress.

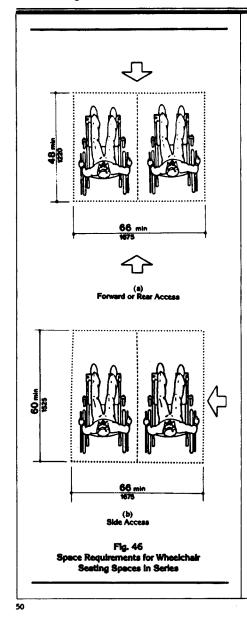
4.33.4 Surfaces. The ground or floor at wheelchair locations shall be level and shall comply with 4.5.

**4.34.1 General.** The requirements of 4.34 apply to dwelling units required to be accessible by 4.1.

4.34.2\* Minimum Requirements. An accessible dwelling unit shall be on an accessible route. An accessible dwelling unit shall have the following accessible elements and spaces as a minimum:

(1) Common spaces and facilities serving individual accessible dwelling units (for example, entry walks, trash disposal facilities, and mail boxes) shall comply with 4.2 through 4.33.

#### 4.34 Dweiling Units



#### 41 CFR Ch. 101 (7-1-97 Edition)

(2) Accessible spaces shall have maneuvering space complying with 4.2.2 and 4.2.3 and surfaces complying with 4.5.

(3) At least one accessible route complying with 4.3 shall connect the accessible entrances with all accessible spaces and elements within the dwelling units.

- (4) See 4.1.1(5)(d) Parking.
- (5) Removed and reserved.

(6) Doors to and in accessible spaces that are intended for passage shall comply with 4.13, except that the provisions of 4.13.9 apply only to the doors at accessible entrances to the unit itself.

(7) At least one accessible entrance to the dwelling unit shall comply with 4.14.

(8) Storage in accessible spaces in dwelling units, including cabinets, shelves, closets, and drawers, shall comply with 4.25.

(9) All controls in accessible spaces shall comply with 4.27. Those portions of heating, ventilating, and airconditioning equipment requiring regular, periodic maintenance and adjustment by the resident of a dwelling shall be accessible to people in wheelchairs. If air distribution registers must be placed in or close to cellings for proper air circulation, this specification shall not apply to the registers.

(10) Emergency alarms as required by 4.1 and complying with 4.28.4 shall be provided in the dwelling unit.

(11) Removed and reserved.

(12) At least one full bathroom shall comply with 4.34.5. A full bathroom shall include a water closet, a lavatory, and a bathtub or a shower.

(13) The kitchen shall comply with 4.34.6.

(14) If laundry facilities are provided, they shall comply with 4.34.7.

(15) The following spaces shall be accessible and shall be on an accessible route:

- (a) The living area.
- (b) The dining area.

(c) The sleeping area, or the bedroom in one bedroom dwelling units, or at least two bedrooms or sleeping spaces in dwelling units with two or more bedrooms.

(d) Patios, terraces, balconies, carports, and garages, if provided with the dwelling unit.

**4.34.3 Adaptability.** The specifications for 4.34.5 and 4.34.6 include the concept of adaptability. Accessible dwelling units may be designed for either permanent accessibility or adaptability.

4.34.4 Consumer Information. To ensure that the existence of adaptable features will be known to the owner or occupant of a dwelling, the following con-

## Subpt. 101-19.6, App. A

#### 4.34 Dwelling Units

sumer information shall be provided in each adaptable dwelling unit available for occupancy:

 Notification of the alternate heights available for the kitchen counter and sink, and the existence of removable cabinets and bases, if provided, under counters, sinks, and lavatories.

(2) Notification of the provisions for the installation of grab bars at toilets, bathtubs, and showers.

(3) Notification that the dwelling unit is equipped to have a visual emergency alarm installed.

(4) Identification of the location where information and instructions are available for changing the height of counters, removing cabinets and bases, installing a visual emergency alarm system, and installing grab bars.

(5) Notification that the dwelling unit has been designed in accordance with this Uniform Federal Accessibility Standards.

In addition, the parties who will be responsible for making adaptations shall be provided with the following information:

(1) Instructions for adjusting or replacing kitchen counter and sink heights and for removing cabinets.

(2) A scale drawing showing methods and locations for the installation of grab bars.

(3) A scale drawing showing the location of adjustable or replaceable counter areas and removable cabinets.

(4) Identification of the location of any equipment and parts required for adjusting or replacing counter tops, cabinets, and sinks.

(5) Instructions for installing a visual emergency alarm system, if the dwelling unit is equipped for such an installation.

**4.34.5° Bathrooms.** Accessible or adaptable bathrooms shall be on an accessible route and shall comply with the requirements of 4.34.5.

4.34.5.1 Doors. Doors shall not swing into the clear floor space required for any fixture.

#### 4.34.5.2 Water Closets.

(1) Clear floor space at the water closet shall be as shown in Fig. 47(a). The water closet may be located with the clear area at either the right or left side of the toilet.

(2) The height of the water closet shall be at least 15 in (380 mm), and no more than 19 in (485 mm), measured to the top of the toilet seat.

(3) Structural reinforcement or other provisions that will allow installation of grab bars shall be provided in the locations shown in Fig. 47(b). If provided, grab bars shall be installed as shown in Fig. 29 and shall comply with 4.26. (4) The toilet paper dispenser shall be installed within reach as shown in Fig. 47(b).

4.34.5.3 Lavatory, Mirrors, and Medicine Cabinets. (1) The lavatory and mirrors shall comply with 4.22.6.

(2) If a cabinet is provided under the lavatory in adaptable bathrooms, then it shall be removable to provide the clearances specified in 4.22.6.

(3) If a medicine cabinet is provided above the lavatory, then the bottom of the medicine cabinet shall be located with a usable shelf no higher than 44 in (1120 mm) above the floor.

4.34.5.4 Bathtubs. If a bathtub is provided, then it shall have the following features:

(1) Floor space. Clear floor space at bathtubs shall be as shown in Fig. 33.

(2) Seat. An in-tub seat or a seat at the head end of the tub shall be provided as shown in Fig. 33 and 34. The structural strength of seats and their attachments shall comply with 4.26.3. Seats shall be mounted securely and shall not slip during use.

(3) Grab bars. Structural reinforcement or other provisions that will allow installation of grab bars shall be provided in the locations shown in Fig. 48. If provided, grab bars shall be installed as shown in Fig. 34 and shall comply with 4.26.

(4) Controls. Faucets and other controls shall be located as shown in Fig. 34 and shall comply with 4.27.4.

(5) Shower unit. A shower spray unit with a hose at least 60 in (1525 mm) long that can be used as a fixed shower head or as a hand-held shower shall be provided.

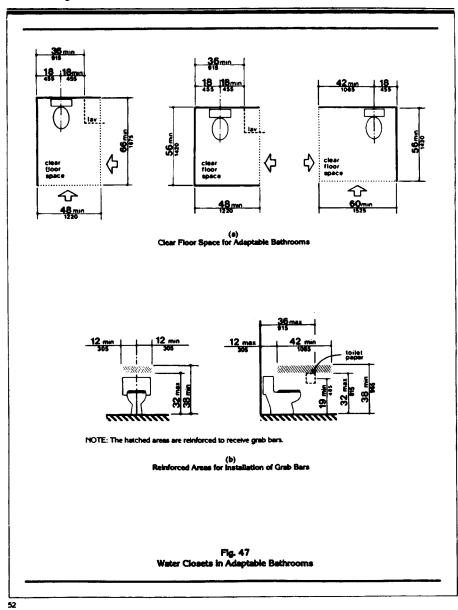
**4.34.5.5 Showers.** If a shower is provided, it shall have the following features:

(1) Size and clearances. Shower stall size and clear floor space shall comply with either Fig. 35(a) or (b). The shower stall in Fig. 35(a) shall be 36 in by 36 in (915 mm by 915 mm). The shower stall in Fig. 35(b) will fit into the same space as a standard 60 in (1525 mm) long bathtub.

(2) Seat A seat shall be provided in the shower stall in Fig. 35(a) as shown in Fig. 36. The seat shall be 17 in to 19 in (430 mm to 485 mm) high measured from the bathroom floor and shall extend the full depth of the stall. The seat shall be on the wall opposite the controls. The structural strength of seats and their attachments shall comply with 4.26.3. Seats shall be mounted securely and shall not slip during use.

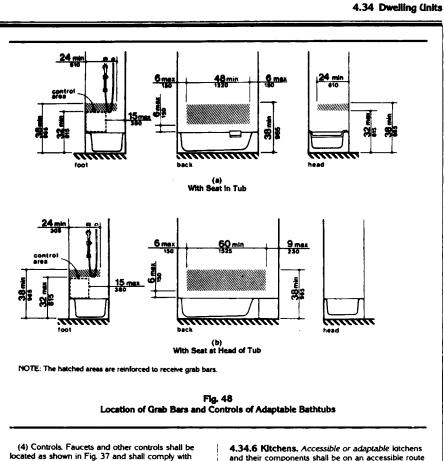
(3) Grab bars. Structural reinforcement or other provisions that will allow installation of grab bars shall be provided in the locations shown in Fig. 49. If provided, grab bars shall be installed as shown in Fig. 37 and shall comply with 4.26.

# 41 CFR Ch. 101 (7-1-97 Edition)



# 4.34 Dwelling (Inits

#### Subpt. 101-19.6, App. A



located as shown in Fig. 37 and shall comply with 4.27.4. In the shower stall in Fig. 35(a), all controls. faucets, and the shower unit shall be mounted on the side wall opposite the seat.

(5) Shower unit. A shower spray unit with a hose at least 60 in (1525 mm) long that can be used as a fixed shower head at various heights or as a hand-held shower shall be provided.

4.34.5.6 Bathtub and Shower Enclosures. Enclosures for bathtubs or shower stalls shall not obstruct controls or transfer from wheelchairs onto shower or bathtub seats. Enclosures on bathtubs shall not have tracks mounted on their rims. 4.34.5.7 Clear Floor Space. Clear floor space at fix-

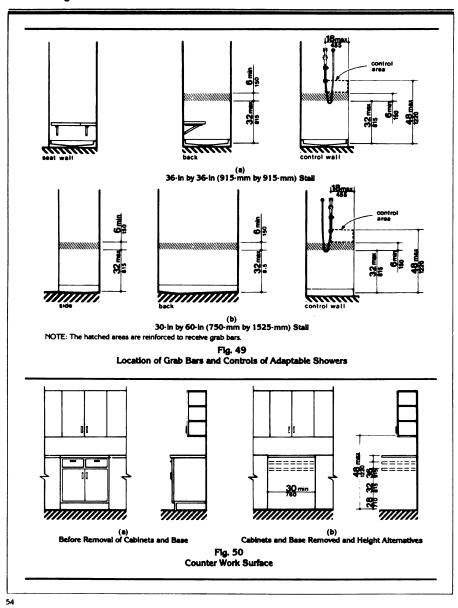
tures may overlap.

and their components shall be on an accessible route and shall comply with the requirements of 4.34.6.

**4.34.6.1**<sup>\*</sup> Clearance. Clearances between all opposing base cabinets, counter tops, appliances, or walls shall be 40 in (1015 mm) minimum, except in ( shaped kitchens, where such clearance shall be 60 in (1525 mm) minimum.

**4.34.6.2 Clear Floor Space.** A clear floor space at least 30 in by 48 in (760 mm by 1220 mm) complying with 4.2.4 that allows either a forward or a parallel approach by a person in a wheelchair shall be provided at all appliances in the kitchen, including the range or cooktop, oven, refrigerator/freezer, dishwasher, and trash compactor. Laundry equipment located in the kitchen shall comply with 4.34.7.

# 41 CFR Ch. 101 (7-1-97 Edition)





## Subpt. 101-19.6, App. A

#### 4.34 Dwelling Units

4.34.6.3 Controls. All controls in kitchens shall comply with 4.27.

**4.34.6.4 Work Surfaces.** At least one 30 in (760 mm) section of counter shall provide a work surface that complies with the following requirements (see Fig. 50):

(1) The counter shall be mounted at a maximum height of 34 in (865 mm) above the floor, measured from the floor to the top of the counter surface, or shall be adjustable or replaceable as a unit to provide alternative heights of 28 in, 32 in, and 36 in (710 mm, 815 mm, and 915 mm), measured from the top of the counter surface.

(2) Base cabinets, if provided, shall be removable under the full 30 in (760 mm) minimum frontage of the counter. The finished floor shall extend under the counter to the wall.

(3) Counter thickness and supporting structure shall be 2 in (50 mm) maximum over the required clear area.

(4) A clear floor space 30 in by 48 in (760 mm by 1220 mm) shall allow a forward approach to the counter. Nineteen inches (485 mm) maximum of the clear floor space may extend underneath the counter. The knee space shall have a minimum clear width of 30 in (760 mm) and a minimum clear depth of 19 in (485 mm).

(5) There shall be no sharp or abrasive surfaces under such counters.

**4.34.6.5° Sink.** The sink and surrounding counter shall comply with the following requirements (see Fig. 51):

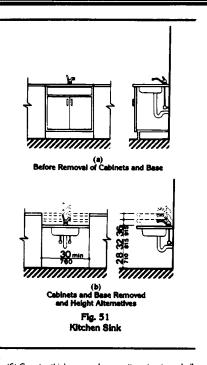
(1) The sink and surrounding counter shall be mounted at a maximum height of 34 in (865 mm) above the floor, measured from the floor to the top of the counter surface, or shall be adjustable or replaceable as a unit to provide alternative heights of 28 in, 32 in, and 36 in (710 mm, 815 mm, and 915 mm), measured from the floor to the top of the counter surface or sink rim. The total width of sink and counter area shall be 30 in (760 mm).

(2) Rough in plumbing shall be located to accept connections of supply and drain pipes for sinks mounted at the height of 28 in (710 mm).

(3) The depth of a sink bowl shall be no greater than  $6 \cdot 1/2$  in (165 mm). Only one bowl of double-or triple-bowl sinks needs to meet this requirement.

(4) Faucets shall comply with 4:27.4. Lever-operated or push-type mechanisms are two acceptable designs.

(5) Base cabinets, if provided, shall be removable under the full 30 in (760 mm) minimum frontage of the sink and surrounding counter. The finished flooring shall extend under the counter to the wall.



(6) Counter thickness and supporting structure shall be 2 in (50 mm) maximum over the required clear space.

(7) A clear floor space 30 in by 48 in (760 mm by 1220 mm) shall allow forward approach to the sink. Nineteen inches (485 mm) maximum of the clear floor space may extend underneath the sink. The knee space shall have a clear width of 30 in (760 mm) and a clear depth of 19 in (485 mm).

(8) There shall be no sharp or abrasive surfaces under sinks. Hot water and drain pipes under sinks shall be insulated or otherwise covered.

4.34.6.6\* Ranges and Cooktops. Ranges and cooktops shall comply with 4.34.6.2 and 4.34.6.3. If ovens or cooktops have knee spaces underneath, then they shall be insulated or otherwise protected on the exposed contact surfaces to prevent burns, abrasions, or electrical shock. The clear floor space may overlap the knee space, if provided, by 19 in (485 mm) maximum. The location of controls for ranges and cook-tops shall not require reaching across burners.

# 41 CFR Ch. 101 (7–1–97 Edition)

#### 4.34 Dwelling Units

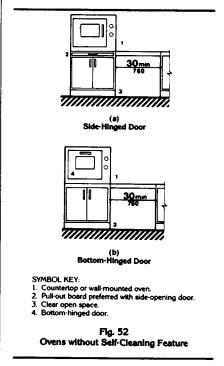
4.34.6.7° Ovens. Ovens shall comply with 4.34.6.2 and 4.34.6.3. Ovens shall be of the self-cleaning type or be located adjacent to an adjustable height counter with knee space below (see Fig. 52). For side-opening ovens, the door latch side shall be next to the open counter space, and there shall be next to the open event extending the full width of the oven and pulling out not less than 10 in (255 mm) when fully extended. Ovens shall have controls on front panels; they may be located on either side of the door.

4.34.6.8\* Refrigerator/Freezers. Refrigerator/ freezers shall comply with 4.34.6.3. Provision shall be made for refrigerators which are:

(1) Of the vertical side-by-side refrigerator/freezer type; or

(2) Of the over-and-under type and meet the following requirements:

(a) Have at least 50 percent of the freezer space below 54 in (1370 mm) above the floor.



56

(b) Have 100 percent of the refrigerator space and controls below 54 in (1370 mm).

Freezers with less than 100 percent of the storage volume within the limits specified in 4.2.5 or 4.2.6 shall be the self-defrosting type.

4.34.6.9 Dishwashers. Dishwashers shall comply with 4.34.6.2 and 4.34.6.3. Dishwashers shall have all rack space accessible from the front of the machine for loading and unloading dishes.

4.34.6.10° Kitchen Storage. Cabinets, drawers, and shelf areas shall comply with 4.25 and shall have the following features:

(1) Maximum height shall be 48 in (1220 mm) for at least one shelf of all cabinets and storage shelves mounted above work counters (see Fig. 50).

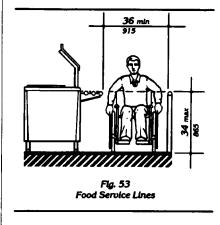
(2) Door pulls or handles for wall cabinets shall be mounted as close to the bottom of cabinet doors as possible. Door pulls or handles for base cabinets shall be mounted as close to the top of cabinet doors as possible.

**4.34.7 Laundry Facilities.** If laundry equipment is provided within individual accessible dwelling units, or if separate laundry facilities serve one or more accessible dwelling units, then they shall meet the requirements of **4.34.7.1** through **4.34.7.3**.

4.34.7.1 Location. Laundry facilities and laundry equipment shall be on an accessible route.

4.34.7.2 Washing Machines and Clothes Dryers. Washing machines and clothes dryers in common use laundry rooms shall be front loading.

4.34.7.3 Controls. Laundry equipment shall comply with 4.27.



#### Subpt. 101-19.6, App. A

#### 7.0 Mercantile

### 5. RESTAURANTS AND CAFETERIAS.

**5.1 General.** In addition to the requirements of 4.1 to 4.33, the design of at least 5 percent of all fixed seating or tables in a restaurant or cafeteria shall comply with 4.32. Access aisles between tables shall comply with 4.3. Where practical, accessible tables should be distributed throughout the space or facility. In restaurants or cafeterias where there are mez-

zanine levels, loggias, or raised platforms, accessibility to all such spaces is not required providing that the same services and decorative character are provided in spaces located on accessible routes.

**5.2 Food Service Lines.** Food service lines shall have a minimum clear width of 36 in (915 mm), with a preferred clear width of 42 in (1065 mm) where passage of stopped wheelchairs by pedestrians is desired. Tray slides shall be mounted no higher than 34 in (865 mm) above the floor. If self-service shelves are provided, a reasonable portion must be within the ranges shown in Fig. 53.

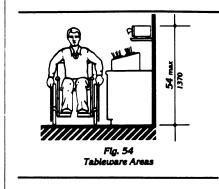
**5.3 Tableware Areas.** Install tableware, dishware, condiment, lood and beverage display shelves, and dispensing devices in compliance with 42 (see Fig. 54).

**5.4 Vending Machines.** Install vending machines in compliance with 4.27.

### 6. HEALTH CARE.

**6.1 General.** In addition to the requirements of 4.1 to 4.33, Health Care buildings and facilities shall comply with 6.

**6.2 Entrances.** At least one accessible entrance that complies with 4.14 shall be protected from the



weather by canopy or roof overhang. Such entrances shall incorporate a passenger loading zone that complies with 4.6.5 (see 4.13.6).

**6.3 Patient Bedrooms.** Provide accessible patient bedrooms in compliance with 4. Accessible patient bedrooms shall comply with the following:

 Each bedroom shall have a turning space that complies with 4.2.3, and preferably that is located near the entrance.

(2) Each one-bed room shall have a minimum clear floor space of 36 in (915 mm) along each side of the bed, and 42 in (1065 mm) between the foot of the bed and the wall.

(3) Each two-bed room shall have a minimum clear floor space of 42 in (1065 mm), preferably 48 in (1220 mm), between the foot of the bed and the wall; 36 in (915 mm) between the side of the bed and the wall; and 48 in (1220 mm) between beds.

(4) Each four bed room shall have a minimum clear floor space of 48 in (1220 mm) from the foot of the bed to the foot of the opposing bed; 36 in (915 mm) between the side of the bed and the wall; and 48 in (1220 mm) between beds.

(5) Each bedroom shall have a door that complies with 4.13.

**6.4 Patient Tollet Rooms.** Provide each patient bedroom that is required to be accessible with an accessible toilet room that complies with 4.22 or 4.23

## 7. MERCANTILE.

**7.1 General.** In addition to the requirements of 4.1 to 4.33, the design of all areas used for business transactions with the public shall comply with 7.

**7.2 Service Counters.** Where service counters exceeding 36 in (915 mm) in height are provided for standing sales or distribution of goods to the public, an auxiliary counter or a portion of the main counter shall be provided with a maximum height of between 28 in to 34 in (710 mm to 865 mm) above the floor in compliance with 4.32.4.

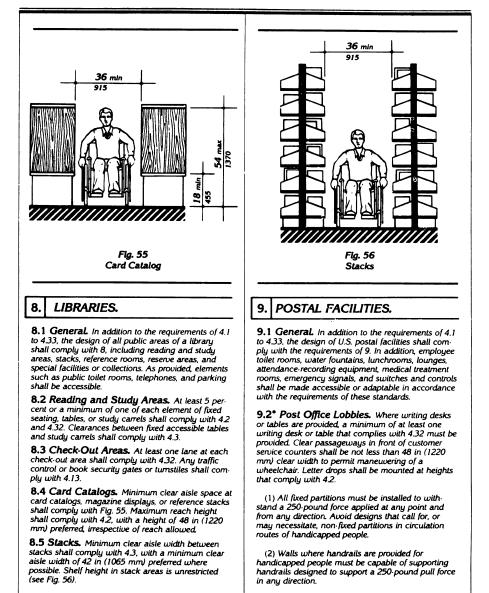
7.3 Check-Out Aisles. At least one accessible check-out aisle shall be provided in buildings or facilities with check-out aisles. Clear aisle width shall comply with 4.2.1 and maximum adjoining counter height shall not exceed 36 in (915 mm) above the floor.

7.4 Security Bollards. Any device used to prevent the removal of shopping carts from store premises shall not prevent access or egress to those in wheelchairs. An alternate entry that is equally convenient to that provided for the ambulatory population is acceptable.

#### 41 CFR Ch. 101 (7-1-97 Edition)


8.0 Libraries

58



Subpt. 101-19.6, App. A

#### 9.0 Postal Facilities



#### Appendix

#### APPENDIX

This appendix contains additional information that should help the designer to understand the minimum requirements of the standard or to design buildings or facilities for greater accessibility. The paragraph numbers correspond to the sections or paragraphs of the standard to which the material relates and are therefore not consecutive (for example, A42.1 contains additional information relevant to 4.2.1). Sections for which additional material appears in this appendix have been indicated by an asterisk.

#### A4.2 Space Allowances and Reach Ranges.


#### A4.2.1 Wheelchair Passage Width.

(1) Space Requirements for Wheekhairs. Most wheekhair users need a 30 in (760 mm) clear opening width for doorways, gates, and the like, when the latter are entered head-on. If the wheekhair user is unfamiliar with a building, if competing traffic is heavy, if sudden or frequent movements are needed, or if the wheekhair must be turned at an opening, then greater clear widths are needed. For most situations, the addition of an inch of leeway on either side is sufficient. Thus, a minimum clear width of 32 in (815 mm) will provide adequate clearance. However, when an opening or a restriction in a passageway is more than 24 in (610 mm) long, it is essentially a passageway and must be at least 36 in (915 mm) wide.

(2) Space Requirements for Use of Walking Aids. Although people who use walking aids can maneuver through clear width openings of 32 in (815 mm), they need 36 in (915 mm) wide passageways and walks for comfortable gaits. Crutch tips, often extending down at a wide angle, are a hazard in narrow passageways where they might not be seen by other pedestrians. Thus, the 36 in (915 mm) width provides a safety allowance both for the disabled person and for others.

(3) Space Requirements for Passing. Able-bodied people in winter clothing, walking straight ahead with arms swinging, need 32 in (815 mm) of width, which includes 2 in (50 mm) on either side for sway, and another 1 in (25 mm) tolerance on either side for clearing nearby objects or other pedestrians. Almost all wheelchair users and those who use walking aids can also manage within this 32 in (815 mm) width for short distances. Thus, two streams of traffic can pass in 64 in (1625 mm) in a comfortable flow. Sixty inches (1525 mm) provide a minimum width for a somewhat more restricted flow. If the clear width is less than 60 in (1525 mm), two wheelchair users will not be able to pass but will have to seek a wider place for passing. Forty-eight inches (1220 mm) is the minimum width needed for an ambulatory person. Within this 48 in (1220 mm) width, the ambulatory person will have to twist to pass a wheelchair user.

#### 41 CFR Ch. 101 (7-1-97 Edition)



seeing eye dog, or a semiambulatory person. There will be little leeway for swaying or missteps (see Fig. A1).

A4.2.3 Wheelchair Turning Space. This standard specifies a minimum space of 60 in (1525 mm) diameter for a pivoting 180-degree turn of a wheelchair. This space is usually satisfactory for turning around, but many people will not be able to turn without repeated tries and bumping into surrounding objects. The space shown in Fig. A2 will allow most wheelchair users to complete U-turns without difficulty.

A4.2.4 Clear Floor or Ground Space for Wheelchairs. The wheelchair and user shown in Fig. A3 represent typical dimensions for a large adult male. The space requirements in this standard are based upon maneuvering clearances that will accommodate most larger wheelchairs. Fig. A3 provides a uniform reference for design not covered by this standard.

A4.2.5 & A4.2.6 Reach. Reach ranges for persons seated in wheelchairs may be further clarified by Fig. A3(a). These drawings approximate in the plan view information shown in Fig. 4, 5, and 6 in other views.

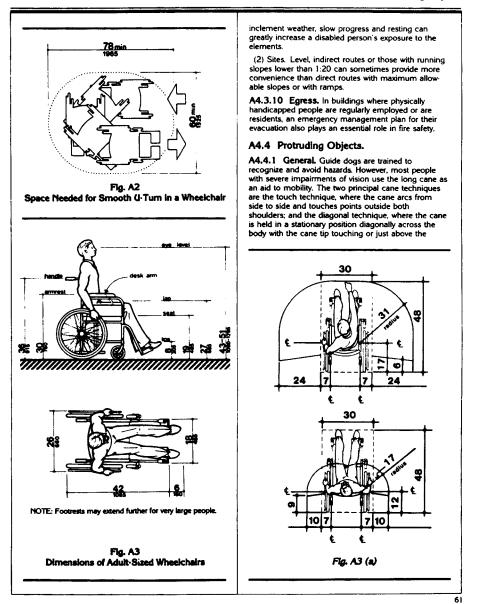
#### A4.3 Accessible Route.

#### A4.3.1 General.

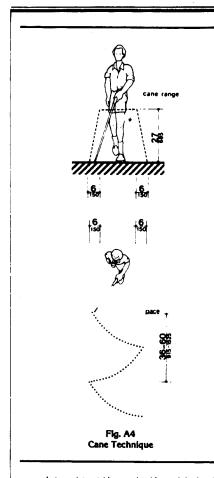
(1) Travel Distances. Many disabled people can move at only very slow speeds; for many, traveling 200 ft (61 m) could take about 2 minutes. This assumes a rate of about 1.5 ft/s (455 mm/s) on level ground. It also assumes that the traveler would move continuously. However, on trips over 100 ft (30 m), disabled people are apt to rest frequently, which substantially increases their trip times. Resting periods of 2 minutes for every 100 ft (30 m) can be used to estimate travel times for people with severely limited stamina. In

# Subpt. 101-19.6, App. A

#### A4.4 Protruding Objects



#### A4.4 Protruding Objects



ground at a point outside one shoulder and the handle or grip extending to a point outside the other shoulder. The touch technique is used primarily in uncontrolled areas, while the diagonal technique is used primarily in certain limited, controlled, and familiar environments. Cane users are often trained to use both techniques.

Potential hazardous objects are noticed only if they fail within the detection range of canes (see Fig. A4). Visually impaired people walking toward an object can detect an overhang if its kwest surface is not higher than 27 in (685 mm). When walking alongside project-

62

#### 41 CFR Ch. 101 (7-1-97 Edition)

ing objects, they cannot detect overhangs. Since proper cane and guide dog techniques keep people away from the edge of a path or from walks, a slight overhang of no more than 4 in (100 mm) is not hazardous.

#### A4.5 Ground and Floor Surfaces.

A4.5.1 General. Ambulant and semiambulant people who have difficulty maintaining balance and those with restricted gaits are particularly sensitive to slipping and tripping hazards. For such people, a stable and regular surface is necessary for safe walking, particularly on stairs. Wheelchairs can be propelled most easily on surfaces that are hard, stable, and regular. Soft, loose surfaces such as shag carpet, loose sand, and wet clay, and irregular surfaces, such as cobblestones, can significantly impede wheelchair movement.

Slip resistance is based on the frictional force necessary to keep a shoe heel or crutch tip from slipping on a walking surface under the conditions of use likely to be found on the surface. Although it is known that the static coefficient of friction is the basis of slip resistance, there is not as yet a generally accepted method to evaluate the slip resistance of walking surfaces.

Cross slopes on walks and ground or floor surfaces can cause considerable difficulty in propelling a wheelchair in a straight line.

A4.5.3 Carpet. Much more needs to be done in developing both quantitative and qualitative criteria for carpeting. However, certain functional characteristics are well established. When both carpet and padding are used, it is desirable to have minimum movement (preferably none) between the floor and the pad and the pad and the carpet, which would allow the carpet to hump or warp. In heavily trafficked areas, a thick, soft (plush) pad or cushion, particularly in combination with long carpet pile, makes it difficult for individuals in wheelchairs and those with other ambulatory disabilities to get about. This should not preclude their use in specific areas where traffic is light. Firm carpeting can be achieved through proper selection and combination of pad and carpet, sometimes with the elimination of the pad or cushion, and with proper installation.

#### A4.6 Parking and Passenger Loading Zones.

A4.6.3 Parking Spaces. High-top vans, which disabled people or transportation services often use, require higher clearances in parking garages than automobiles. When optional van spaces are provided within a garage, only the spaces themselves and a vehicle route to them require the specified clearances.

A4.6.4 Signage. Signs designating parking places for disabled people can be seen from a driver's seat if the signs are mounted high enough above the ground and located at the front of a parking space.

Subpt. 101-19.6, App. A

#### A4.13 Doors

#### A4.8 Ramps.

A4.8.1 General. Ramps are essential for wheelchair users if elevators or lifts are not available to connect different levels. However, some people who use walking aids have difficulty with ramps and prefer stairs.

A4.8.2 Slope and Rise. The ability to manage an incline is related to both its slope and its length. Wheelchair users with disabilities affecting arms or with low stamina have serious difficulty using inclines. Most ambulatory people and most people who use wheelchairs can manage a slope of 1:16. Many people cannot manage a slope of 1:16 or 30 ft (9 m). Many people who have difficulty negotiating very long ramps at relatively shallow slopes can manage very short ramps at steeper slopes.

A4.8.5 Handrails. The requirements for stair and ramp handrails in this standard are for adults. When children are principal users in a building or facility, a second set of handrails at an appropriate height can assist them and aid in preventing accidents.

#### A4.10 Elevators.

A4.10.6 Door Protective and Reopening Device. The required door reopening device would hold the door open for 20 seconds if the doorway remains unobstructed. After 20 seconds, the door may begin to close. However, if designed in accordance with ANSI A17.1-1978, the door closing movement could still be stopped if a person or object exerts sufficient force at any point on the door edge.

A4.10.7 Door and Signal Timing for Hail Calls. This paragraph allows variation in the location of call buttons, advance time for warning signals, and the door-holding period used to meet the time requirement.

A4.10.12 Car Controls. Industry-wide standardization of elevator control panel design would make all elevators significantly more convenient for use by people with severe visual impairments.

In many cases, it will be possible to locate the highest control on elevator panels within 48 in (1220 mm) from the floor.

A4.10.13 Car Position Indicators. A special button may be provided that would activate the audible signal within the given elevator only for the desired trip, rather than maintaining the audible signal in constant operation.

A4.10.14 Emergency Communications. A device that requires no handset is easier to use by people who have difficulty reaching.

#### A4.11 Platform Lifts.

Platform lifts include porch lifts and other devices used for short-distance, vertical transportation of people in

wheelchairs. At the present time, generally recognized safety standards for such lifts have not been developed. Care should be taken in selecting and installing lifts to ensure that they are free from hazards to users or to other individuals who may be in the vicinity where they are being operated.

#### A4.13 Doors.

A4.13.8 Thresholds at Doorways. Thresholds and surface height changes in doorways are particularly inconvenient for wheelchair users who also have low stamina or restrictions in arm movement, because complex maneuvering is required to get over the level change while operating the door.

A4.13.9 Door Hardware. Some disabled persons must push against a door with their chair or walker to open it. Applied kickplates on doors with closers can reduce required maintenance by withstanding abuse from wheelchairs and canes. To be effective, they should cover the door width, less approximately 2 in (51 mm), up to a height of 16 in (405 mm) from its bottom edge and be centered across the top.

A4.13.10 Door Closers. Closers with delayed action features give a person more time to maneuver through doorways. They are particularly useful on frequently used interior doors such as entrances to toilet rooms.

A4.13.11 Door Opening Force. Although most people with disabilities can exert at least 5 lbf (22.2N), both pushing and pulling from a stationary position, a few people with severe disabilities cannot exert even 3 lbf (13.3N). Although some people cannot manage the allowable forces in this standard and many others have difficulty, door closers must have certain. minimum closing forces to close doors satisfactorily. Forces for pushing or pulling doors open are measured with a push-pull scale under the following conditions:

(1) Hinged doors: Force applied perpendicular to the door at the door opener or 30 in (760 mm) from the hinged side, whichever is farther from the hinge.

(2) Sliding or folding doors: Force applied parallel to the door at the door pull or latch.

(3) Application of force: Apply force gradually so that the applied force does not exceed the resistance of the door.

in high-rise buildings, air-pressure differentials may require a modification of this specification in order to meet the functional intent.

A4.13.12 Automatic Doors and Power-Assisted Doors. Sliding automatic doors do not need guard rails and are more convenient for wheelchair users and visually impaired people to use. If slowly opening automatic doors can be reactuated before their closing cycle is completed, they will be more convenient in busy doorways.

### A4.15 Drinking Fountains and Water Coolers

#### A4.15 Drinking Fountains and Water Coolers.

A4.15.2 Drinking fountains with two spouts can assist both handicapped people and those people who find it difficult to bend over.

#### A4.16 Water Closets.

A4.16.3 Height. Preferences for toilet seat heights vary considerably among disabled people. Higher seat heights may be an advantage to some ambulatory disabled people but a disadvantage for wheelchair

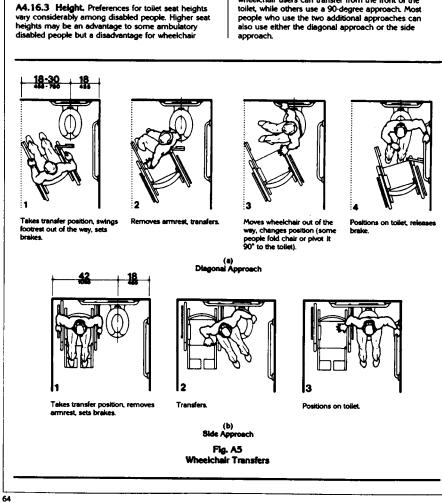
41 CFR Ch. 101 (7-1-97 Edition)

users and others. Toilet seats 18 in (455 mm) high seem to be a reasonable compromise. Thick seats and filler rings are available to adapt standard futures to

A4.16.4 Grab Bars. Fig. A5(a) and (b) show the diagonal and side approaches most commonly used to transfer from a wheelchair to a water closet. Some

wheelchair users can transfer from the front of the

these requirements.



## Subpt. 101-19.6, App. A

#### A4.29 Tactile Warnings

A4.16.5 Flush Controls. Flush valves and related plumbing can be located behind walls or to the side of the toilet, or a toilet seat lid can be provided if plumbing fittings are directly behind the toilet seat. Such designs reduce the chance of injury and imbalance caused by leaning back against the fittings. Flush controls for tank-type toilets have a standardized mounting location on the left side of the tank (facing the tank). Tanks can be obtained by special order with controls mounted on the right side. If administrative authorities require flush controls for flush valves to be located in a position that conflicts with the location of the rear grab bar, then that bar may be split or shifted toward the wide side of the toilet area.

#### A4.17 Toilet Stalls.

A4.17.5 Doors. To make it easier for wheelchair users to close toilet stall doors, doors can be provided with closers, spring hinges, or a pull bar mounted on the inside surface of the door near the hinge side.

#### A4.19 Lavatories and Mirrors.

A4.19.6 Mirrors. If mirrors are to be used by both ambulatory people and wheekhair users, then they must be at least 74 in (1880 mm) high at their topmost edge. A single full length mirror can accommodate all people, including children.

#### A4.21 Shower Stalls.

A4.21.1 General. Shower stalls that are 36 in by 36 in (915 mm by 915 mm) wide provide additional safety to people who have difficulty maintaining balance because all grab bars and walls are within easy reach. Seated people use the walls of 36 in by 36 in (915 mm by 915 mm) showers for back support. Shower stalls that are 60 in (1525 mm) wide and have no curb may increase usability of a bathroom by wheelchair users because the shower area provides additional maneuvering space.

# A4.23 Bathrooms, Bathing Facilities, and Shower Rooms.

A4.23.9 Medicine Cabinets. Other alternatives for storing medical and personal care items are very useful to disabled people. Shelves, drawers, and floormounted cabinets can be provided within the reach ranges of disabled people.

A4.26 Handrails, Grab Bars, and Tub and Shower Seats.

A4.26.1 General. Many disabled people rely heavily upon grab bars and handrails to maintain balance and prevent scious fails. Many people brace their forearms between supports and walls to give them more leverage and stability in maintaining balance or for lifting. The maximum grab bar clearance of 1:1/2 in (38 mm) required in this standard is a safety clearance to prevent injuries from arms slipping through the opening. It also provides adequate gripping room. A4.26.2 Size and Spacing of Grab Bars and Handrails. This specification allows for alternate shapes of handrails as long as they allow an opposing grip similar to that provided by a circular section of  $1 \cdot 1/4$  in to  $1 \cdot 1/2$  in (32 mm to 38 mm).

#### A4.27 Controls and Operating Mechanisms.

A4.27.3 Height. Fig. A6 further illustrates mandatory and advisory control mounting height provisions for typical equipment. Note distinction between built in equipment (considered real property) and movable equipment (considered chattel, and not covered by the Architectural Barriers Act of (968).

#### A4.28 Alarms.

A4.28.2 Audible Alarms. Audible emergency signals must have an intensity and frequency that can attract the attention of individuals who have partial hearing loss. People over 60 years of age generally have difficulty perceiving frequencies higher than 10,000 Hz.

A4.28.3 Visual Alarms. The specifications in this section do not preclude the use of zoned or coded alarm systems. In zoned systems, the emergency exit lights in an area will flash whenever an audible signal rings in the area.

A4.28.4 Auxiliary Alarms. Locating visual emergency alarms in rooms where deaf individuals work or reside alone can ensure that they will may always be warned when an emergency alarm is activated. To be effective, such devices must be located and oriented so that they will spread signals and reflections throughout a space or raise the overall light level sharply. The amount and type of light necessary to wake a deaf person from a sound sleep in a dark room will vary depending on a number of factors, including the size and configuration of the room, the distance between the source and the person, whether or not the light flashes, and the cycle of flash ing. A 150 watt flashing bulb can be effective under some conditions. Certain devices currently available are designed specifically as visual alarms for deaf people Deaf people may not need accessibility features other than the emergency alarm connections and com-munications devices. Thus, rooms in addition to those accessible for wheelchair users also should be equipped with emergency visual alarms or connections.

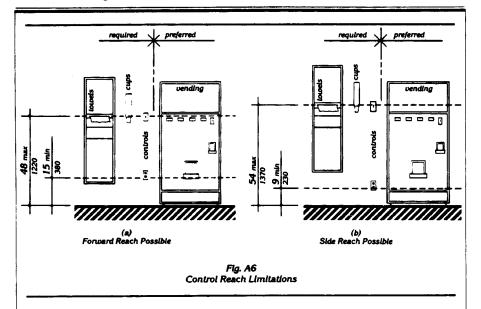
#### A4.29 Tactile Warnings.

A4.29.2 Tactile Warnings on Walking Surfaces. (Reserved).

A4.29.3 Tactile Warnings on Doors to Hazardous Areas. Tactile signals for hand reception are useful if it is certain that the signals will be touched. A4.29.5 Tactile Warnings at Hazardous Vehicular Areas. (Reserved).

#### 41 CFR Ch. 101 (7-1-97 Edition)

#### 4.29 Tactile Warnings



A4.29.6 Tactile Warnings at Reflecting Pools. (Reserved).

A4.29.7 Standardization. Too many tactile warnings or lack of standardization weakens their usefulness. Tactile signals can also be visual signals to guide dogs, since dogs can be trained to respond to a large variety of visual cues.

#### A4.30 Signage.

66

A4.30.1 General. In building complexes where finding locations independently on a routine basis may be a necessity (for example, college campuses), lactile maps or prerecorded instructions can be very helpful to visually impaired people. Several maps and auditory instructions have been developed and tested for specific applications. The type of map or instructions used must be based on the information to be communicated, which depends highly on the type of buildings or users.

Landmarks that can easily be distinguished by visually impaired individuals are useful as orientation cues. Such cues include changes in illumination level, bright colors, unique patterns, wall murals, location of special equipment, or other architectural features (for example, an exterior view).

Many people with disabilities have limitations in movement of their head and reduced peripheral vision. Thus, signage positioned perpendicular to the path of travel is easiest for them to notice. People can generally distinguish signage within an angle of 30 degrees to either side of the centerline of their face without moving their head.

A4.30.2 Character Proportion. The legibility of printed characters is a function of the viewing distance, character height, the ratio of the stroke width to the height of the character, the contrast of color between characters must be based upon the intended viewing distance. A severely nearsighted person may have to be much closer to see a character of a given size accurately than a person with normal visual acuity.

A4.30.3 Color Contrast. The greatest readability is usually achieved through the use of light-colored characters or symbols on a dark background.

A4.30.4 Raised or Indented Characters or Symbols. Signs with descriptive materials about public buildings, monuments, and objects of cultural interest can be raised or incised letters. However, a sighted guide or audio-tape device is often a more effective way to present such information. Raised characters are easier to feel at small sizes and are not susceptible to maintenance problems as are indented characters, which can fill with dirt, cleaning compounds, and the like.

Braille characters can be used in addition to standard alphabet characters and numbers. Placing braille

#### Subpt. 101-19.6, App. A

#### A4.33 Assembly Areas

characters to the left of standard characters makes them more convenient to read. Standard dot sizing and spacing as used in braille publications are accepable. Raised borders around raised characters can make them confusing to read unless the border is set far away from the characters.

#### A4.31 Telephones.

A4.31.3 Mounting Height. In localities where the dial-tone first system is in operation, calls can be placed at a coin telephone through the operator without inserting coins. The operator button is located at a height of 46 in (1170 mm) if the coin slot of the telephone is at 54 in (1370 mm).

A generally available public telephone with a coin slot mounted lower on the equipment would allow universal installation of telephones at a height of 48 in (1220 mm) or less to all operable parts.

#### A4.31.5 Equipment for Hearing impaired People. Other aids for people with hearing impairments are telephones, teleprinter, and other telephonic devices that can be used to transmit printed messages through telephone lines to a teletype printer or television monitor.

#### A4.32 Seating, Tables, and Work Surfaces.

A4.32.4 Height of Work Surfaces. Different types of work require different work surface heights for comfort and optimal performance. Light detailed work such as writing requires a work surface close to elbow height for a standing person. Heavy manual work such as rolling dough requires a work surface height about 10 in (255 mm) below elbow height for a standing person. The principle of a high work surface height for light detailed work and a low work surface height for light detailed work and a low work surface height for light detailed work and a low work surface.

Table A1 shows convenient work surface heights for seated persons. The great variety of heights for comfort and optimal performance indicates a need for alternatives or a compromise in height if people who stand and people who sit will be using the same counter area.

#### A4.33 Assembly Areas.

A4.33.2 Size of Wheelchair Locations. Spaces large enough for two wheelchairs allow people who are coming to a performance together to sit together.

A4.33.3 Placement of Wheelchair Locations. The location of wheelchair areas can be planned so that a variety of positions within the seating area are provided. This will allow choice in viewing and price categories.

A4.33.6 Placement of Listening Systems. A distance of 50 ft (15 m) allows a person to distinguish performers' facial expressions.

	Short Women		Tall Men	
Conditions of Use	in	mm	in	mm
Seated in a wheelchair:				
Manual work:				
Desk or removable				
armrests	26	660	30	760
Fixed, full-size armrests*	32‡	815	32*	815
Light, detailed work:				
Desk or removable				
armrests	29	735	34	865
Fixed, full-size armrests*	32‡	815	34	865
Seated in a 16-in (405-mm)				
high chair:				
Manual work	26	660	27	68
Light, detailed work	28	710	31	785

Table A1

\*All dimensions are based on a work-surface thickness of  $1\cdot1/2$  in (38 mm) and a clearance of  $1\cdot1/2$  in (38 mm) between legs and the underside of a work surface.

†This type of wheelchair arm does not interfere with the positioning of a wheelchair under a work surface.

\*This dimension is limited by the height of the armrests: a lower height would be preferable. Some people in this group prefer lower work surfaces, which require positioning the wheelchair back from the edge of the counter.

A4.33.7 Types of Listening Systems. A listening system that can be used from any seat in a seating area is the most flexible way to meet this specification. Earphone jacks with variable volume controls can benefit only people who have slight hearing losses and do not help people with hearing aids. At the present time, audio loops are the most feasible type of listen-ing system for people who use hearing aids, but people without hearing aids or those with hearing aids not equipped with inductive pickups cannot use them. Loops can be portable and moved to various locations within a room. Moreover, for little cost, they can serve a large area within a seating area. Radio frequency systems can be extremely effective and inexpensive. People without hearing aids can use them, but people with hearing aids need custom designed equipment to use them as they are presently designed. If hearing aids had a jack to allow a by-pass of microphones, then radio frequency systems would be suitable for people with and without hearing aids. Some listening systems may be subject to interference from other equipment and feedback from hearing aids of people who are using the systems. Such interference can be controlled by careful engineering design that anticipates feedback and sources of interference in the surrounding area.

#### A4.34 Dwelling Units

#### A4.34 Dwelling Units.

A4.34.2 Minimum Requirements. Handicapped people who live in accessible dwelling units of multifamily buildings or housing projects will want to participate in all on-site social activities, including visiting neighbors in their dwelling units. Hence, any circulation paths among all dwelling units and among all on-site facilities should be as accessible as possible. An accessible second exit to dwelling units provides an extra margin of safety in a fire.

A4.34.5 Bathrooms. Although not required by these specifications, it is important to install grab bars at toilets, bathtubs, and showers if it is known that a dwelling unit will be occupied by elderly or severely disabled people.

A4.34.6 Kitchens.

A4.34.6.1 Clearance. The minimum clearances provide satisfactory maneuvering spaces for wheelchairs only if cabinets are removed at the sink.

A4.34.6.5 Sink. Installing a sink with a drain at the rear so that plumbing is as close to the wall as possible can provide additional clear knee space for wheelchair users.

A4.34.6.6 Ranges and Cooktops. Although not required for minimum accessibility, countertop range units in a counter with adjustable heights can be an added convenience for wheelchair users.

A4.34.6.7 Ovens. Countertop or wall-mounted ovens with side-opening doors are easier for people in wheelchairs to use. Clear spaces at least 30 in (760

#### 41 CFR Ch. 101 (7-1-97 Edition)

mm) wide under counters at the side of ovens are an added convenience. The pullout board or fixed shelf under side-opening oven doors provides a resting place for heavy items being moved from the oven to a counter.

A4.34.6.8 Refigerator/Freezers. Side by side refrigerator/freezers provide the most usable freezer compartments. Locating refrigerators so that their doors can swing back 180 degrees is more convenient for wheelchair users.

A4.34.6.10 Kitchen Storage. Full height cabinets or tall cabinets can be provided rather than cabinets mounted over work counters. Additional storage space located conveniently adjacent to kitchens can be provided to make up for space lost when cabinets under counters are removed.

#### A9. Postal Facilities.

**A9.2** Post Office Lobbies. Furniture as chattel is not covered under the Architectural Barriers Act of 1968, but the requirements for lobby furniture and equipment are imposed by the United States Postal Service for greater accessibility in its customer lobbies.

Note: Unedited copies of the American National Standards Institute standard, A117.1-1980, "Specifications for Making Buildings and Facilities Accessible to and Usable by Physically Handicappeo People," are available from the American National Standards Institute, Inc., 1430 Broadway, New York, New York 10018.

# Subpt. 101-19.6, App. A

\_\_\_\_

# Access Aisles

INDEX

ACCESS AISLES
Definition of
ACCESS TO PERFORMING ARTS (See PERFORMING AREAS)
ACCESSIBLE ROUTE (See also ACCESS AISLE; CIRCULATION PATH/ROUTE)
Assembly Area         4.33.3, 4.33.5           Bethrooms, Bething Facilities & Shower Rooms         4.23.1           Curb Ramps         4.7.1, 4.7.2           Definition of         3.5           Doors         4.13.2           Dwelling Units: Bathrooms         4.13.2           Dwelling Units: Laundry Facilities         4.34.5           Dwelling Units: Kichens         4.34.5           Dwelling Units: Kichens         4.34.6           Dwelling Units: Kichens         4.34.2           Bethroons Surfaces         4.16.1           Historic Preservation: Applicability         4.17.1/1/b           Lavatories & Minors         4.15.2           Minimum Number: Additions         4.16.3/1/(k).4/0/0/(k).4/0/0/(k).4/0/0/(k).4/0
Parking & Passenger Loading Zones         4.6.2, 4.6.3           Protruding Objects         4.4.1, 4.4.2           Ramps         4.6.1           Restaurants & Cafeterias         5.1           Sinks         4.24.5           Spece Allowances & Reach Ranges         4.24.2           Stairs         4.9.2           Toilet Rooms         4.22.1, 4.22.3, 4.22.7           Toilet Stalls         4.18.3
ADAPTABILITY (See also DWELLING UNITS; KITCHENS)
Adaptable Features: Consumer Information       4.34.4         Adaptability       4.34.3         Definition of       3.5         Occupancy Classification: Military Housing       4.1.4(3)
ADAPTABLE BATHROOMS (See DWELLING UNITS)
ADAPTABLE KITCHENS (See KITCHENS)
ADDITIONS
Definition of
ADMINISTRATIVE AUTHORITY/AUTHORITIES
Accessible Route: Areas of Refuge 4.3.10 Definition of 4.3.10 Definition of 4.3.11(1) Location of Flush Controls A1.6.5 Platform Lifks Safety Regulations 4.16.5 Platform Lifks Safety Regulations 4.17.3 Use of Residential or Enclosed Wheekchair Lifks 4.10.1
ALARMS
Audible Alerns
*Bold denotes major sections of Uniform Federal Accessibility Standards

# 41 CFR Ch. 101 (7-1-97 Edition)

#### Bedrooms

ALARMS (CONTINUED)	
•	
Audible Signal (See ELEVATORS)	
Auxiliary Alarms Alarms in Dwelling Units (See DWELLING UNITS)	4.26
Emergency Alerms (See EMERGENCY WARNING SYSTEMS) Minimum Number: Alterations	
Visual Alarms	
ALTERATIONS	
Definition of	
Historic Preservation: Applicability	4.1.7(1)
Minimum Number: Alterations	
I GREE Stails: Exceptions	4.17
ASSEMBLY AREAS (See also CONFERENCE ROOMS; MEETING ROOMS; SEA SURFACES; PERFORMING AREAS)	
Access to Performing Areas (See PERFORMING AREAS) Balconies	4.33
Definition of	
Egress (See EGRESS) Fixed Seating Plan	4.22
Minimum Number: Alterations	4.1.6(3)(d)(vii). (4)
Minimum Number: New Construction	4.1.2(1)
Occupancy Classification: Assembly	
Occupancy Classification: Military Exclusions Placement of Listening Systems (See LISTENING SYSTEMS)	
Placement of Wheelchair Seating Areas	
Size of Wheelchair Locations	
Surfaces (See GROUND & FLOOR SURFACES) Types of Listening Systems (See LISTENING SYSTEMS)	
••••	
ASSEMBLY OCCUPANCY	4.1.4(4
AUDIO-AMPLIFICATION SYSTEMS (See also LISTENING SYSTEMS)	
Auditory Instructions	
Minimum Number: New Construction	
Minimum Number: New Construction Types of Listening Systems (See LISTENING SYSTEMS)	
Minimuím Number: New Construction Types of Listening Systems (See LISTENING SYSTEMS) ALITOMATIC DOORS (See DOORS)	
Minimum Number: New Construction Types of Listening Systems (See LISTENING SYSTEMS) AUTOMATIC DOORS (See DOORS) BALCONIES (See ASSEMBLY AREAS; DWELLING UNITS)	4.1.2(18)(i
Minimum Number: New Construction Types of Listening Systems (See LISTENING SYSTEMS) AUTOMATIC DOORS (See DOORS) BALCONIES (See ASSEMBLY AREAS; DWELLING (INITS) BATHROOMS, BATHING FACILITIES & SHOWER ROOMS (See also BATHT(J	
Minimum Number: New Construction Types of Listening Systems (See LISTENING SYSTEMS) AUTOMATIC DOORS (See DOORS) BALCONIES (See ASSEMBLY AREAS; DWELLING UNITS) BATHROOMS, BATHING FACILITIES & SHOWER ROOMS (See also BATHTU Bathing & Shower Facilities: Minimum Number	
Minimum Number: New Construction	IBS)
Minimum Number: New Construction Types of Listening Systems (See LISTENING SYSTEMS) AUTOMATIC DOORS (See DOORS) BALCONIES (See ASSEMBLY AREAS; DWELLING UNITS) BATHROOMS, BATHING FACILITIES & SHOWER ROOMS (See also BATHTU Bathing & Shower Facilities: Minimum Number Bathrooms in Dwelling Units (See DWELLING UNITS) Clear Floor Space Controls & Dispensers (See CONTROLS & OPERATING MECHANISMS)	IBS)
Minimum Number: New Construction	IBS)
Minimum Number: New Construction Types of Listening Systems (See LISTENING SYSTEMS) AUTOMATIC DOORS (See DOORS) BALCONIES (See ASSEMBLY AREAS; DWELLING UNITS) BATHROOMS, BATHING FACILITIES & SHOWER ROOMS (See also BATHTU Bathrooms in Dwelling Units (See DWELLING UNITS) Clear Floor Space. Controls & Dispensers (See CONTROLS & OPERATING MECHANISMS) Doors (See DOORS) Lavatories & Mirrors: Minimum Number.	IBS)
Minimum Number: New Construction Types of Listening Systems (See LISTENING SYSTEMS) AUTOMATIC DOORS (See DOORS) BALCONIES (See ASSEMBLY AREAS; DWELLING UNITS) BATHROOMS, BATHING FACILITIES & SHOWER ROOMS (See also BATHTU Bathing & Shower Facilities: Minimum Number Bathrooms in Dwelling Units (See DWELLING UNITS) Clear Floor Space Controls & Dispensers (See CONTROLS & OPERATING MECHANISMS) Doors (See DOORS) Lavatories & Mirrors: Minimum Number Medicine Cabinets in Dwelling Units (See DWELLING UNITS)	IBS)
Minimum Number: New Construction Types of Listening Systems (See LISTENING SYSTEMS) AUTOMATIC DOORS (See DOORS) BALCONIES (See ASSEMBLY AREAS; DWELLING UNITS) BATHROOMS, BATHING FACILITIES & SHOWER ROOMS (See also BATHTU Bathing & Shower Fecilities: Minimum Number Bathrooms in Dwelling Units (See DWELLING UNITS) Clear Floor Space Controls & Dispensers (See CONTROLS & OPERATING MECHANISMS) Doors (See DOORS) Lavatories & Mirrors: Minimum Number Medicine Cabinets: Minimum Number Medicine Cabinets: Minimum Number Medicine Cabinets: Minimum Number	4.1.2(18) IBS) 4.2 4.23 4.23 4.23 4.23 4.23 4.23 4.23 4.23 4.23 4.23 4.23 4.23 4.23 4.23 4.23 4.23 4.23 4.23 4.23 4.23 4.23 4.23 4.23 4.23 4.23 4.23 4.23 4.23 4.23 4.23 4.23 4.23 4.23 4.23 4.23 4.23 4.23 4.23 4.23 4.23 4.23 4.23 4.23 4.23 4.23 4.23 4.23 4.23 4.23 4.23 4.23 4.23 4.23 4.23 4.23 4.23 4.23 4.23 4.23 4.23 4.23 4.23 4.23 4.23 4.23 4.23 4.23 4.23 4.23 4.23 4.23 4.23 4.23 4.23 4.23 4.23 4.23 4.23 4.23 4.23 4.23 4.23 4.23 4.23 4.23 4.23 4.23 4.23 4.23 4.23 4.23 4.23 4.23 4.23 4.23 4.23 4.23 4.23 4.23 4.23 4.23 4.23 4.23 4.23 4.23 4.23 4.23 4.23 4.23 4.23 4.23 4.23 4.23 4.23 4.23 4.23 4.23 4.23 4.23 4.23 4.23 4.23 4.23 4.23 4.23 4.15 (
Minimum Number: New Construction Types of Listening Systems (See LISTENING SYSTEMS) AUTOMATIC DOORS (See DOORS) BALCONIES (See ASSEMBLY AREAS; DWELLING UNITS) BATHROOMS, BATHING FACILITIES & SHOWER ROOMS (See also BATHTU Bathing & Shower Facilities: Minimum Number Bathrooms in Dwelling Units (See DWELLING (UNITS) Clear Floor Space. Controls & Dispensers (See CONTROLS & OPERATING MECHANISMS) Doors (See DOORS) Lavatories & Mirrors: Minimum Number Medicine Cabinets: Minimum Number	IBS) 4.1.2(18) 4.1.2(18) 4.23 4.23 4.23 4.23 4.23.9, A423 4.23.9, A423 4.1.5( 4.1.6(3)
Minimum Number: New Construction Types of Listening Systems (See LISTENING SYSTEMS) AUTOMATIC DOORS (See DOORS) BALCONIES (See ASSEMBLY AREAS; DWELLING UNITS) BATHROOMS, BATHING FACILITIES & SHOWER ROOMS (See also BATHTU Bathing & Shower Facilities: Minimum Number Bathrooms in Dwelling Units (See DWELLING UNITS) Clear Floor Space Controls & Dispensers (See CONTROLS & OPERATING MECHANISMS) Doors (See DOORS) Lavatories & Mirrors: Minimum Number Medicine Cabinets in Dwelling Units (See DWELLING UNITS) Minimum Number: Additions Minimum Number: Atterations	IBS) 4.1.2(18) 4.1.2(18) 4.2 4.2 4.2 4.2 4.2 4.2 4.2 4.2 4.2 4.2
Minimum Number: New Construction Types of Listening Systems (See LISTENING SYSTEMS) AUTOMATIC DOORS (See DOORS) BALCONIES (See ASSEMBLY AREAS; DWELLING UNITS) BATHROOMS, BATHING FACILITIES & SHOWER ROOMS (See also BATHTU Bathing & Shower Facilities: Minimum Number Bathrooms in Dwelling Units (See DWELLING UNITS) Clear Floor Space Controls & Dispensers (See CONTROLS & OPERATING MECHANISMS) Doors (See DOORS) Lavatories & Mirrors: Minimum Number Medicine Cabinets: Minimum Number Minimum Number: Additions Minimum Number: New Construction/Bathing Facilities Minimum Number: New Construction/Bathing Facilities	IBS) 4.1.2(18) (BS) 4.2 423 423 423 423, A423 423, A423 41.5(3) 41.5(3) 4.1.2(1 4.1.1(6), (7)( 4.1.1(6), (7)( 4.1.2(1))
Minimum Number: New Construction Types of Listening Systems (See LISTENING SYSTEMS) AUTOMATIC DOORS (See DOORS) BALCONIES (See ASSEMBLY AREAS; DWELLING (INITS) BATHROOMS, BATHING FACILITIES & SHOWER ROOMS (See also BATHTU Bathing & Shower Facilities: Minimum Number Bathrooms in Dwelling (Inits (See DWELLING (INITS) Clear Floor Space Controls & Dispensers (See CONTROLS & OPERATING MECHANISMS) Doors (See DOORS) Lavatories & Mirrors: Minimum Number Medicine Cabinets: Minimum Number Medicine Cabinets in Dwelling (Inits (See DWELLING (INITS) Minimum Number: Atterations Minimum Number: New Construction Minimum Number: New Construction Minimum Number: New Construction	IBS)
Minimum Number: New Construction Types of Listening Systems (See LISTENING SYSTEMS) AUTOMATIC DOORS (See DOORS) BALCONIES (See ASSEMBLY AREAS; DWELLING UNITS) BATHROOMS, BATHING FACILITIES & SHOWER ROOMS (See also BATHTU Bathing & Shower Facilities: Minimum Number Bathrooms in Dwelling Units (See DWELLING UNITS) Clear Floor Space. Controls & Dispensers (See CONTROLS & OPERATING MECHANISMS) Doors (See DOORS) Lavetories & Mirrors: Minimum Number Medicine Cabinets: Minimum Number Medicine Cabinets: InDwelling Units (See DWELLING UNITS) Minimum Number: Additions Minimum Number: New Construction/Bathing Facilities Minimum Number: New Construction/Bathing Facilities Uninals: Minimum Number	IBS)
Minimum Number: New Construction Types of Listening Systems (See LISTENING SYSTEMS) AUTOMATIC DOORS (See DOORS) BALCONIES (See ASSEMBLY AREAS; DWELLING UNITS) BATHROOMS, BATHING FACILITIES & SHOWER ROOMS (See also BATHTU Bathing & Shower Facilities: Minimum Number Bathrooms in Dwelling Units (See DWELLING UNITS) Clear Floor Space. Controls & Dispensers (See CONTROLS & OPERATING MECHANISMS) Doors (See DOORS) Lavatories & Mirrors: Minimum Number Medicine Cabinets: Minimum Number Minimum Number: New Construction/Bathing Facilities Urinals: Minimum Number Water Closets: Minimum Number BATHTUBS (See also BATHROOMS, BATHING FACILITIES & SHOWER ROOMS Bathtub Enclosures	4.1.2(18) IBS)
Minimum Number: New Construction Types of Listening Systems (See LISTENING SYSTEMS) AUTOMATIC DOORS (See DOORS) BALCONIES (See ASSEMBLY AREAS; DWELLING (INITS) BATHROOMS, BATHING FACILITIES & SHOWER ROOMS (See also BATHTU Bathing & Shower Facilities: Minimum Number Bathrooms in Dwelling Units (See DWELLING (INITS) Clear Floor Space Controls & Dispensers (See CONTROLS & OPERATING MECHANISMS) Doors (See DOORS) Lavetories & Mirrors: Minimum Number Medicine Cabinets: Minimum Number Minimum Number: New Construction/Bathing Facilities (Innals: Minimum Number BATHTUBS (See also BATHROOMS, BATHING FACILITIES & SHOWER ROOMS Bathub Enclosures Bathub Enclosures in Dwelling Units (See DWELLING UNITS)	4.1.2(18)( IBS) 4.2 4.23 4.23 4.23 4.23 4.23, A423 4.1.5( 4.1.6(3)( 4.1.2(18)( 4.23) 4.23 4.23 4.23 5; SHOWER STALLS) 4.2 4.20
Minimum Number: New Construction Types of Listening Systems (See LISTENING SYSTEMS) AUTOMATIC DOORS (See DOORS) BALCONIES (See ASSEMBLY AREAS; DWELLING (INITS) BATHROOMS, BATHING FACILITIES & SHOWER ROOMS (See also BATHTU Bathing & Shower Facilities: Minimum Number Bathrooms in Dwelling Units (See DWELLING (UNITS) Clear Floor Space Controls & Dispensers (See CONTROLS & OPERATING MECHANISMS) Doors (See DOORS) Lavatories & Mirrors: Minimum Number Medicine Cabinets: Minimum Number Medicine Cabinets in Dwelling Units (See DWELLING UNITS) Minimum Number: Atterations Minimum Number: Atterations Minimum Number: New Construction/Bathing Facilities (Grinals: Minimum Number BathtUBS (See also BATHROOMS, BATHING FACILITIES & SHOWER ROOMS) Bathtub Enclosures in Dwelling Units (See DWELLING UNITS) Clear Floor Space Bathtub Enclosures in Dwelling Units (See DWELLING UNITS) Clear Floor Space	4.1.2(18)( IBS) 4.2 4.23 4.23 4.23 4.23 4.23, A423 4.1.5( 4.1.6(3)( 4.1.2(18)( 4.23) 4.23 4.23 4.23 5; SHOWER STALLS) 4.2 4.20
Minimum Number: New Construction Types of Listening Systems (See LISTENING SYSTEMS) AUTOMATIC DOORS (See DOORS) BALCONIES (See ASSEMBLY AREAS; DWELLING (INITS) BATHROOMS, BATHING FACILITIES & SHOWER ROOMS (See also BATHTU Bathing & Shower Facilities: Minimum Number Bathrooms in Dwelling Units (See DWELLING (INITS) Clear Floor Space Controls & Mirrors: Minimum Number Medicine Cabinets: Minimum Number Minimum Number: Atterations Minimum Number: New Construction/Bathing Facilities Urinals: Minimum Number BATHTUBS (See also BATHROOMS, BATHING FACILITIES & SHOWER ROOMS; Bathtub Enclosures Bathtub Enclosures in Dwelling Units (See DWELLING UNITS) Clear Floor Space Controls (See CONTROLS & OPERATING MECHANISMS) Clear Floor Space Controls (See CONTROLS & OPERATING MECHANISMS) Grab Bars (See MARDS & TUB BARS & TUB & SHOWER SEATS)	IBS)
Minimum Number: New Construction Types of Listening Systems (See LISTENING SYSTEMS) AUTOMATIC DOORS (See DOORS) BALCONIES (See ASSEMBLY AREAS; DWELLING (INITS) BATHROOMS, BATHING FACILITIES & SHOWER ROOMS (See also BATHTU Bathing & Shower Facilities: Minimum Number Bathrooms in Dwelling Units (See DWELLING (UNITS) Clear Floor Space Controls & Dispensers (See CONTROLS & OPERATING MECHANISMS) Doors (See DOORS) Lavatories & Mirrors: Minimum Number Medicine Cabinets: Minimum Number Medicine Cabinets in Dwelling Units (See DWELLING UNITS) Minimum Number: Atterations Minimum Number: Atterations Minimum Number: New Construction/Bathing Facilities (Innials: Minimum Number BathtUBS (See also BATHROOMS, BATHING FACILITIES & SHOWER ROOMS Bathtub Enclosures in Dwelling Units (See DWELLING UNITS) Clear Floor Space Bathtub Enclosures in Dwelling Units (See DWELLING UNITS) Clear Floor Space	IBS)

#### Subpt. 101-19.6, App. A

# **Business Occupancy** CABINETS Cabinets for Kitchens (See KITCHENS) Medicine Cabinets (See BATHROOMS, BATHING FACILITIES & SHOWER ROOMS) Occupancy Classification: Factory Industrial Storage Cabinets (See STORAGE) 4.1.4(7) CAFETERIAS (See RESTAURANTS & CAFETERIAS) CARD CATALOGS (See LIBRARIES) CARPET (See also GROUND & FLOOR SURFACES) 4.1.4(7) 4.5.3, A4.5.3 CARPET TILE (See CARPET) CARPORTS (See DWELLING UNITS) CHANGES IN LEVELS (See also ELEVATORS; STAIRS; PLATFORM LIFTS) CHARACTER PROPORTION (See SIGNAGE) CHECK-OUT AISLES (See MERCANTILE) CHILD CARE FACILITIES CIRCULATION PATH/ROUTE (See also ACCESS AISLE; ACCESSIBLE ROUTE) Definition of 35 Dweiling units 4.4.2 Head Room 4.6.2 Minimum Number: New Construction 4.1.2(2) Minimum Number: Sites & Exterior Facilities 4.1.2(2) Parking Spaces (See PARKING & PASSENGER LOADING ZONES) 4.1.1(3) Post Office Lobbies 9.2(1) CLEAR FLOOR SPACE FOR WHEELCHAIRS (See CLEARANCES FOR WHEELCHAIRS) CLEAR KNEE SPACE (See KNEE & TOE CLEARANCE) CLEAR WIDTH (See CLEARANCES FOR WHEELCHAIRS) CLEARANCES FOR WHEELCHAIRS (See also GROUND & FLOOR SURFACES; REACH RANGES) Clear Floor Space for Wheelchair 424 4424 Passing Space 4.21, A421 Passing Width 4.21, A421 Turning Space 4.23, A423 Turning Space Unobstructed Aisle Spa CLOTHES DRYERS (See DWELLING UNITS) CLOTHES RODS (See STORAGE) COLOR CONTRAST (See SIGNAGE) COMMON AREAS/SPACES (See COMMON USE) COMMON USE (See also STREETS & SIDEWALKS) 4.1.4(3), 4.1.5(4), 4.1.6(1)(a), 4.34 Laundry Facilities (See DWELLING UNITS) Minimum Number Housing 72

#### 41 CFR Ch. 101 (7-1-97 Edition)

# **Detention Facilities** COMMON USE (CONTINUED) Minimum Number: Sites & Exterior Facilities 4.1.1(6) Occupancy Classification: Institutional 4.1.4(9)(a), (b), (c) Occupancy Classification: Residential 4.1.4(1)(a) COMMUNICATION SYSTEMS (See EMERGENCY COMMUNICATION SYSTEMS; SIGNAGE) CONFERENCE ROOMS CONSUMER INFORMATION (See DWELLING UNITS) CONTROLS & DISPENSERS (See CONTROLS & OPERATING MECHANISMS; DISPENSERS) Bathrooms, Bathing Facilities & Shower Rooms: Controls & Dispensers 4.23.7 Bathrub Controls in Dwelling Childes & Shower Rooms: Controls & Dispensers 423.7 Bathrub Controls in Dwelling Units 434.54(4) Clear Floor Space at Controls & Dispensers 4272 Definition of (See Operable Pant) 35 Door Hardware 413.9, A41.39 Dirinking Fourtains & Water Coolers: Controls 4.154, 413.9 Elevetor Emergency Communication Controls 4.10.14 Highest Operable Part of Controls & Dispensers 4.27.3, A427.3 Nitchen Controls 4.34.63 Lavetory Faucets (See FAUCETS) Minimum Number, New Construction Minimum Requirements: Housing Operation of Controls © Operating Mechanisms 4.27.2, 4.27.3 Operation of Controls © Operating Mechanisms 4.27.4 Oven Controls 4.34.6.6, 4.34.7 Postal Facilities Switches © Controls 9 Shower Controls 4.34.5.5(4) Shower Stall Controls 4.21.5 Shower Stall Controls 4.21.5 Sink Faucets (See FAUCETS) COOKTOPS (See KITCHENS) CROSS SLOPES (See RAMPS) CURB RAMPS (See also RAMPS) ...... 4.7 Built-up Curb Ramps 4.76 Changes in Levels Along Accessible Routes 4.38 Curbs 4.6.5, 4.7.1, 4.7.5, 4.7.10, 4.8.7 Diagonal Curb Ramps 4.6.5, 4.7.1, 4.7.5, 4.7.10, 4.8.7 Stands Curbs 4.6.5, 4.7.1, 4.7.5, 4.7.10, 4.8.7 Disgonal Curb Ramps 4.7.10 Definition of 3.5 Islands (Traffic) 4.7.11 Incention 4.7.11 Issenses (Trank) 4.7.1 Location 4.7.1 Location of Marked Crossings 4.7.9 Minimum Number, Alterations 4.16(1)(b), (4)(a) Obstructions by Parked Vehicles 4.16(1)(b), (4)(a) Obstructions by Parked Vehicles 4.65 Sides of Curb Ramps 4.65 Slopes & Gises 4.82 Surfaces (See GROUND & FLOOR SURFACES) (Incurbed Internetional 482

CURBS (See CURB RAMPS)

DETENTION FACILITIES (See CORRECTIONAL FACILITIES)

# Subpt. 101-19.6, App. A

### **Dining Areas**

DIRECTIONAL SIG	e DWELLING UNITS) NS (See Skinage)
DISHWASHERS (Se	
-	
DISPLAYS	CONTROLS & OPERATING MECHANISMS)
Libraries Minimum Number: H Occupancy Classifici	Applicability         4.1.7(1)(b)         8.           distoric Preservation         4.1.7(2)(c)         9.           visitoric Mercantile         4.1.7(2)(c)         9.           vrias         5.         5.
DOOR & SIGNAL T	IMING FOR HALL CALLS (See ELEVATORS)
DOOR CLOSERS (	See ELEVATORS; DOORS)
DOOR DELAY FOR	CAR CALLS (See ELEVATORS)
DOOR HARDWARE	(See CONTROLS & OPERATING MECHANISMS)
DOOR PROTECTIV	E & REOPENING DEVICES (See ELEVATORS)
	LEVATORS; ENTRANCES)
	4.13, A4.1.
Automatic Doors & I Bathrooms, Bathing Clear Opening Width Definition of (See Au Door Closers Door Opening Force Doors to Hazardous Doors to Patients' Be Double-leaf Doorway Dwelling Units: Door Entry Doors to Acutu Exterior Sliding Door Fire Doors Index Exterior Sliding Door Gates Hardware (See COM' Hinged Doors Interior Hinged Door Maneuvering Clearan Minimum Number. A Minimum Number. A Revolving Doors & T Sliding Doors S Thresholds at Doorw	Aussion         4.3           Facilities & Shower Rooms: Doors         4.13.12, A4.13.1           Facilities & Shower Rooms: Doors         4.13.12, A4.13.1           Aussion         4.13.10, A4.13.1           Areas (See TACTILE WARNINGS)         4.13.10, A4.13.1           Areas (See TACTILE WARNINGS)         6.3(5           Also         4.13.11, A4.13.1           Areas (See TACTILE WARNINGS)         6.3(5           Also         4.13.11, A4.13.1           Areas (See TACTILE WARNINGS)         6.3(5           Also         4.13.11, A4.13.1           Areas (See TACTILE WARNINGS)         6.3(5           Care Hospital Rooms         4.34.5.1, 4.34.5.2(6           Care Hospital Rooms         4.13.11(2)(a), (b), A4.13.11(2)(a), (b), (b), A4.13.11(2)(a), (b), (b), A4.13.11(2)(a), (b), (b), (b), (b), (b), (b), (b), (b
Toilet Stall Doors	4.17.5, A4.17. 4.13.
	(See PERFORMING AREAS)
	Sins & Water Coolers
Clearances Controls (See CONT	ROLS & OPERATING MECHANISMS) KNEE & TOE CLEARANCE)
Minimum Number: A Minimum Number: N Postal Facilities Spout Height	Intel 6 102 CLEARAILE) Meretions 4.16(3)(d)(ii New Construction 4.12(9 9.1 4.152, 74.152 4.15.2 4.15.2 4.15.2 4.15.2 4.15.2 4.15.2 4.15.2 4.15.2 4.15.2 4.15.2 4.15.2 4.15.2 4.15.2 4.15.2 4.15.2 4.15.2 4.15.2 4.15.2 4.15.2 4.15.2 4.15.2 4.15.2 4.15.2 4.15.2 4.15.2 4.15.2 4.15.2 4.15.2 4.15.2 4.15.2 4.15.2 4.15.2 4.15.2 4.15.2 4.15.2 4.15.2 4.15.2 4.15.2 4.15.2 4.15.2 4.15.2 4.15.2 4.15.2 4.15.2 4.15.2 4.15.2 4.15.2 4.15.2 4.15.2 4.15.2 4.15.2 4.15.2 4.15.2 4.15.2 4.15.2 4.15.2 4.15.2 4.15.2 4.15.2 4.15.2 4.15.2 4.15.2 4.15.2 4.15.2 4.15.2 4.15.2 4.15.2 4.15.2 4.15.2 4.15.2 4.15.2 4.15.2 4.15.2 4.15.2 4.15.2 4.15.2 4.15.2 4.15.2 4.15.2 4.15.2 4.15.2 4.15.2 4.15.2 4.15.2 4.15.2 4.15.2 4.15.2 4.15.2 4.15.2 4.15.2 4.15.2 4.15.2 4.15.2 4.15.2 4.15.2 4.15.2 4.15.2 4.15.2 4.15.2 4.15.2 4.15.2 4.15.2 4.15.2 4.15.2 4.15.2 4.15.2 4.15.2 4.15.2 4.15.2 4.15.2 4.15.2 4.15.2 4.15.2 4.15.2 4.15.2 4.15.2 4.15.2 4.15.2 4.15.2 4.15.2 4.15.2 4.15.2 4.15.2 4.15.2 4.15.2 4.15.2 4.15.2 4.15.2 4.15.2 4.15.2 4.15.2 4.15.2 4.15.2 4.15.2 4.15.2 4.15.2 4.15.2 4.15.2 4.15.2 4.15.2 4.15.2 4.15.2 4.15.2 4.15.2 4.15.2 4.15.2 4.15.2 4.15.2 4.15.2 4.15.2 4.15.2 4.15.2 4.15.2 4.15.2 4.15.2 4.15.2 4.15.2 4.15.2 4.15.2 4.15.2 4.15.2 4.15.2 4.15.2 4.15.2 4.15.2 4.15.2 4.15.2 4.15.2 4.15.2 4.15.2 4.15.2 4.15.2 4.15.2 4.15.2 4.15.2 4.15.2 4.15.2 4.15.2 4.15.2 4.15.2 4.15.2 4.15.2 4.15.2 4.15.2 4.15.2 4.15.2 4.15.2 4.15.2 4.15.2 4.15.2 4.15.2 4.15.2 4.15.2 4.15.2 4.15.2 4.15.2 4.15.2 4.15.2 4.15.2 4.15.2 4.15.2 4.15.2 4.15.2 4.15.2 4.15.2 4.15.2 4.15.2 4.15.2 4.15.2 4.15.2 4.15.2 4.15.2 4.15.2 4.15.2 4.15.2 4.15.2 4.15.2 4.15.2 4.15.2 4.15.2 4.15.2 4.15.2 4.15.2 4.15.2 4.15.2 4.15.2 4.15.2 4.15.2 4.15.2 4.15.2 4.15.2 4.15.2 4.15.2 4.15.2 4.15.2 4.15.2 4.15.2 4.15.2 4.15.2 4.15.2 4.15.2 4.15.2 4.15.2 4.15.2
DWELLING UNITS (	See also EGRESS; ENTRANCES; FIXTURES; REACH RANGES; SEATING, TABLES & WORK (TER CLOSETS)
Accessible Route	4.32(3), (4 4.345, A434:

# 41 CFR Ch. 101 (7-1-97 Edition)

#### Egress

-

deptability	4.34.2
alconies	4.34.2(15)(d
lase Cabinets (See KITCHENS)	
lathrooms	. 4.34.2(12), 4.34.4(2), 4.34.5, A4.34.5
4.34.2	(12), 4.34.4(2), 4.34.5.4, 4.34.6, A4.34.5
lathtub Enclosures	4.34.5.
lathtub Seats	4.34.5.4(2
lathtub & Shower Faucets (See FAUCETS)	
ledrooms	4.34.2(15)(c
abinets: Minimum Requirements	
arports	4.1.4(13), 4.34.2(15)(d
Nothes Dryers	
Common Spaces & Facilities	
Consumer Information	4.54.4
Definition of (See also Housing, Multi-family Dwelling)	24
bining Areas	
oors (See DOORS)	4.34.2(T3)(D
imergency Warning Systems (See EMERGENCY WARNING SYSTEMS)	
Intrances	4 34 2(3) (6) (7
juits	
aucets (See FAUCETS)	
ived or Hand-held Shower Units (See SHOWER SPRAY UNITS)	
iarages (See GARAGES)	
irab Bars (See HANDRAILS, GRAB BARS & TUB & SHOWER SEATS)	
leight of Water Closets	4.34.5.2(2
Tub Seats	
litchens (See KITCHENS)	
aundry Facilities	4.6.2, 4.34.7, 4.34.7.1, 4.34.7.2, 4.34.7.3
avatories (See LAVATORIES & MIRRORS)	
Ming Rooms	
ledicine Cabinets	
linimum Number: Housing	4.1.2
linimum Number. Sites & Exterior Facilities	4.1.1(5)(d)(1),(2
Virrors (See LAVATORIES & MIRRORS)	
Coupancy Classification: Residential	4.1.4(11)(b). (с
arking (See PARKING & PASSENGER LOADING ZONES) atios	4 3 4 9 4 F. 4
howers	
hower Stalls	
hower Seats	
inks (See SINKS)	
ink Knee Clearance (See KNEE & TOE CLEARANCE)	
Reeping Areas	4.34.2(15)/c
paces	
korage	
tructural Reinforcement	
erraces	
Vater Closets	4.34.5.2
Vashing Machines	
•	
UCATIONAL OCCUPANCY	
Coupancy Classification: Business	4.1.4(5)
Iccupancy Classification: Educational	
RESS (See also ENTRANCES; EXITS)	
ccessible Route: Egress	
ssembly Areas: Placement of Wheelchairs	
efinition of	
ire Safety	
lercantile: Security Bollards	
Unimum Number: Alterations	
linimum Number: Dwelling Units	
linimum Number: New Construction	4.1.2(7)(d)

### Subpt. 101-19.6, App. A

# Elements & Spaces

Definition of (See Accessible Element, Element, Functional Spaces, Space) LEVATORS (See also CLEARANCES FOR WHEELCHAIRS; SIGNAGE; TACTILE WARNINGS)	4
Accessible Routes: Changes in Levels	<sup>1</sup> , 4.10.13, A4.10.1
Automatic Doors	
Automatic Operation	41012 44101
Car Position Indicators	4.10.13. A4.10.1
Control Buttons	4.10.12, A4.10.1
Control Panels	
Door Closers	
Door Delay for Car Calls	
Door & Signal Timing for Hall Calls	4.10.7. A4.10
Elevator Penthouses	4.1.2(5), 4.1.4(
Emergency Alarms (See EMERGENCY WARNING SYSTEMS)	
Emergency Communications (See EMERGENCY COMMUNICATION SYSTEMS)	
Emergency Communication Controls (See CONTROLS & OPERATING MECHANISMS) Emergency Controls	4 10 12
Floor Plan of Elevator Cars	4.10
Freight Elevators	4.10
Hall Call Buttons 4.10.3, 4.10.4	(3), 4.10.7, A4.10
Hall Lanterns	4.10
Hoistway Entrances	4.10.4, 4.10
Intercommunication Systems (See EMERGENCY COMMUNICATION SYSTEMS)	4.10.1
Location of Car Controls	4.10.126
Minimum Number: Housing	4.1.3(
Minimum Number: Alterations	1.6(1)(b), (d), (4)(
Minimum Number: New Construction	
Occupancy Classification: General Exceptions	
Released Characters	4101
Surfaces (See GROUND & FLOOR SURFACES)	
Tactile Control Indicators	4.10.12(
Visible Signal	
Visual Control Indicators	4.10.12(2), 4.10.1
MERGENCY COMMUNICATION SYSTEMS (See also EMERGENCY WARNING SYSTEMS)	
Elevator Communication Systems	4.10.14 A4.10.1
Intercommunication Systems	
-	
MERGENCY CONTROLS (See ELEVATORS)	
MERGENCY WARNING SYSTEMS (See also EMERGENCY COMMUNICATION SYSTEMS)	
Audible Alarms (See ALARMS)	
Auxiliary Alarms (See ALARMS)	
Emergency Alarms 4.10.12	(3), 4.28.3, A4.28
Minimum Number. New Construction	4.1.2(i)
Minimum Requirements : Dwelling Units	4.34.2(1
Postal Facilities: Emergency Signal	· · · · · · · · · · · · · · · · · · ·
Visual Alarms (See ALARMS)	
MPLOYEE PARKING (See PARKING & PASSENGER LOADING ZONES)	
	<b>4.1</b>
NTRANCES	4.3.2(1), (3), (
NTRANCES Accessible Route: Location	
Accessible Route: Location	
Accessible Route: Location	
Accessible Route: Location Definition of Door Hardware (See CONTROLS & OPERATING MECHANISMS) Entrances in Dwelling Units (See DWELLING UNITS)	
Accessible Route: Location Definition of Door Hardware (See CONTROLS & OPERATING MECHANISMS) Entrances in Dwelling Units (See DWELLING UNITS) Health Care Entrances	6.2, 6.3(
Accessible Route: Location Definition of Door Hardware (See CONTROLS & OPERATING MECHANISMS) Entrances in Dwelling Units (See DWELLING UNITS)	6.2, 6.3( 4.1.7(1)(

# 41 CFR Ch. 101 (7-1-97 Edition)

### Factory Industrial Occupancy

Minimum Number:	Alterations
Minimum Number:	Historic Preservation
Minimum Number	New Construction
Occupancy Classific	ation: Military Housing
Parking & Passenge	r Loading Zones (See PARKING & PASSENGER LOADING ZONES)
Revolving Doors &	fumstiles (See DOORS)
EQUIPMENT CATW	ALKS
	New Construction
EQUIPMENT FOR	HEARING IMPAIRED (See HEARING IMPAIRED)
ESSENTIAL FEAT	IRES
Definition of	
Minimum Number:	Alterations
EXCEPTIONS	
Assembly Areas: Pla	cement of Wheelchair Locations
Bethrooms, Bething	Facilities & Shower Rooms: Clear Floor Space
Dwelling Units: Doo	4.34.2(
	en Clearances
	Accessible Housing: Entrances
	Additions: Elements & Spaces
Minimum Number:	Alterations: Mechanical Rooms
Minimum Number:	Alterations: Structurally Impracticable
Minimum Number:	Alterations: Toilet Rooms
Minimum Number:	Alterations: Vertical Access
Minimum Number	Historic Preservation: Slope of Ramps
Minimum Number:	New Construction: Egress
Minimum Number:	New Construction: Elevators
Minimum Number:	New Construction: Temporary Information
Minimum Number:	New Construction: Telephone: Reach Range
Minimum Number:	Sites & Exterior Facilities: Toilet Facilities
Occupancy Classific	ation: General Exceptions
	4.6
	er Spray Unit
	Floor Space
Visual Alarms	4.28.3(1), (i
EXITS (See also EC	
•	(See DWELLING UNITS)
	New Construction
	Areas (See TACTILE WARNINGS)
	D SITES & EXTERIOR FACILITIES)
	A.3.2(4
	cessible Route, Circulation Path, Common Use, Public Use, Walk)
Finding Locations of	Buildings
	Applicability
	OR SLIDING DOORS (See DOORS)
EXTRAORDINARY	
-	Specific Occupancy Classification)
FACTORY INDUST	RIAL OCCUPANCY Ion: Fectory Industrial
· · · ·	

Faucets

78

#### Subpt. 101-19.6, App. A

------

### FAUCETS (See also BATHROOMS, BATHING FACILITIES & SHOWER ROOMS) Bathtubs 4.20.5 Bathtubs 4.00 Bathtubs in Dwelling Units 4.34,5.4(4) Lavatories & Mirrors 4.19,5 Showers sin Dwelling Units 4.21,5 Showers in Dwelling Units 4.34,55(4) Sinks Sinks in Dwelling Units (See SINKS) ..... 4.24.7 FIRE DOORS (See DOORS) FIXED OR BUILT-IN SEATING Assembly Areas: Placement of Wheelchair Locations 4.33.3 Assembly Areas: Placement of Listening Systems 4.33.6 Library Seating & Tables 8.2 Minimum Number: New Construction 4.1.2(17) Restaurants & Cafeterias 5.1 FIXTURES Clear Floor Space Hall Lantern Fixtures (See ELEVATORS) Lavatories & Mirrors (See LAVATORIES & MIRRORS) 4.22.3, 4.23.3, 4.34.5.1 FLOOR SURFACES (See GROUND & FLOOR SURFACES) FLUSH CONTROLS (See CONTROLS) FOOD SERVICE LINES (See RESTAURANTS & CAFETERIAS) FORWARD APPROACH (See REACH RANGES) FREE STANDING OBJECTS FREEZERS (See KITCHENS) FULL & FAIR CASH VALUE FUNCTIONAL SPACE GATES Accessible Gates ..... 4.13.3 Check-out Areas (See LIBRARIES) Revolving Doors & Turnstiles (See DOORS) Wheekhair Passage Width A4.2.1(1) GARAGES (See also PARKING & PASSENGER LOADING ZONES) Service Entrances (See ENTRANCES) GRAB BARS (See HANDRAILS, GRAB BARS & TUB & SHOWER SEATS) GRATINGS (See GROUND & FLOOR SURFACES) GRIPPING SURFACES (See HANDRAILS, GRAB BARS & TUB & SHOWER SEATS) 1.5.2

Semply Areas: Surfaces		4.33.4
Carpet (Śee CARPET)		
hanges in Levels		4.5.2
lear Floor or Ground Space for Wheelchai	irs	4.2.4.3
Curb Ramp Surfaces		4.7.4
welling Units: Minimum Requirements	4.3	34.2(2)

# 41 CFR Ch. 101 (7-1-97 Edition)

### Hearing Impaired

Elevators: Floor Surfaces	
Gratings Minimum Number: New Construction Minimum Number: Sites & Exterior Facilities Outdoor Ramp Conditions Outdoor Stairs Conditions Street & Sidewalk Surfaces	4.1.2( 4.1.1( 4.8. 4.9
HALL CALL BUTTONS & LANTERNS (See ELEVATORS)	
HAND-HELD SHOWER UNITS (See SHOWER SPRAY UNITS)	
HANDRAILS, GRAB BARS & TUB & SHOWER SEATS	
Adaptable Bathrooms       4.34.3, 4.34.4(2), 4.34.5         Bathtubs Grab Bars & Seats       Bathtubs in Dwelling Units: Seats & Grab Bars         Eliminating Hazards.       Gripping Surfaces         Handrails for Stairs       Handrails of Stairs         Minimum Number: Alterations       4.16.1, 4.16.4         Minimum Number: Crab Bars       4.16.1, 4.16.4         Minimum Number: Crab Bars       4.16.1, 4.16.4         Minimum Number: Shower Seats       Post Office Lobby Handrails         Shower Stalls: Seats & Grab Bars       Showers in Dwelling Units         Showers in Dwelling Units       State Spacing of Grab Bars         Structural Strength       Toilet Stalls: Grab Bars         Water Closet Grab Bars       Water Closets in Dwelling Units: Grab Bars         Water Closets in Dwelling Units: Grab Bars       Water Closets in Dwelling Units: Grab Bars         Water Closets Spacing of Grab Bars       Consets in Dwelling Units: Grab Bars         Water Closets in Dwelling Units: Grab Bars       Water Closets in Dwelling Units: Grab Bars         Water Closets in Dwelling Units: Grab Bars       HARDWARE (See CONTROLS & OPERATING MECHANISMS)         HAZARDOUS AREAS (See TACTILE WARNINGS)       HAZARDOUS AREAS (See TACTILE WARNINGS)	4 203 4 200 4345,4(2), (3 426, 485(4), 494(4), (5), 4176, 426, 485, 448, 494, 448, 494, 448, 416(4)(t) 422(12), 4345, 4345,2(3), 43454, 4345, 4, 4171, 4176, 4201, 4204, 4211, 421, 4201, 4203, 4211, 421, 4201, 4203, 4211, 421, 4201, 4203, 4211, 421, 4201, 4203, 4211, 421, 4262, 426, 426, 426, 426, 426, 426, 426, 426,
HAZARDOUS VEHICULAR AREAS (See TACTILE WARNINGS)	
HAZARDOUS OCCUPANCY Occupancy Classification: Factory Industrial Occupancy Classification: Hazardous Occupancy Classification: Storage	
HEAD ROOM	
Accessible Route Protruding Objects	
HEALTH CARE	
Doors to Patient Bedrooms (See DOORS) Entrances (See ENTRANCES) Entry Doors to Acute Care Hospital Rooms (See DOORS)	
Hospitals Long term Care Facilities Minimum Number: New Construction Minimum Number: New Construction Occupancy Classification: Business Occupancy Classification: Institutional Outpatient Facilities Patient Toilet Rooms Patient Deirorms Patient Toilet Rooms	4.1.4(5 4.1.2(1) 4.1.1(5)(2) 4.1.4(5) 4.1.4(5)(2), (4), (4), (5), (5), (5), (5), (5), (5), (5), (5
HEARING IMPAIRED	
Audiary Alarms (See ALARMS) Dwelling Unit: Consumer Information Equipment for Hearing Impaired 4.28.2,	4.34.4(3), (4

# Subpt. 101-19.6, App. A

### Hearing Impaired

HEARING IMPAIRED (CONTINUED)	
Visual Alarms (See ALARMS)	
HINGED DOOR (See DOORS)	
HISTORIC PRESERVATION	4.1
HOSPITALS (See HEALTH CARE)	
HOUSING (See also DWELLING UNITS)	
Minimum Number: Additions (Reserved) Minimum Number: Housing Minimum Number: Sites & Exterior Facilities Minimum Number: Sites & Exterior Facilities Minimum Number: Sites & Exterior Facilities Occupancy Classification: Military Housing	3 4.1.5( 4.1 4.1.1(5)( 4.1.1(5)( 4.1.4(2)( 4.1.4( 4.1.4(
ILLAMINATION LEVELS (See ELEVATORS; SIGNAG	E)
INCISED & INDENTED CHARACTERS (See SIGNAD	E)
INSTITUTIONAL OCCUPANCY	
	4.1.4(9 4.1.4(1
INTERCOMMUNICATION SYSTEMS (See EMERGE!	ICY COMMUNICATION SYSTEMS)
INTERNATIONAL SYMBOL OF ACCESSIBILITY	
Parking & Passenger Loading Zones: Signage (See PARK	4.1.1(7 NG & PASSENGER LOADING ZONES) 4.30
INTERSECTIONS (See CURB RAMPS)	
INTERIOR HINGED DOORS (See DOORS)	
NTERIOR SIGNAGE MOUNTING HEIGHT & LOCAT	TONS (See SIGNAGE)
JAILS (See CORRECTIONAL FACILITIES)	
KITCHENS (See also DWELLING UNITS)	
Base Cabinets	4.34.4(1), (3), (4 .34.4(1),(3),(4), 4.34.6.1, 4.34.6.4(2), 4.34.6.10(2), A4.34.6.5(5), A4.34.6.1 4.34.2(8), 4.34.4(1),(3),(4), 4.34.6.1 4.34.6
Clearance	4.34.6.1, A4.34.6.
Controls (See CONTROLS & OPERATING MECHANISMS Counter Work Surfaces	) 4.34.6.
Dishwashers	4.34.6.2. 4.34.6.2
Kitchen Storage	
Minimum Requirements Ovens Ranges/Cooktops	4342(13), 434 43466, 43467, 44346 43462, 434665, 44346 43462, 434665, 44346 43462, 43468, (1),(2), A4346J
GTCHEN STORAGE (See KITCHENS)	
INEE & TOE CLEARANCES	
Clear Knee Space Drinking Fountains: Knee Clearance Lavatories & Mirrors Seating, Tables & Work Surfaces Sinks: Knee Clearance	424.1, 4.15.5, () 4.15.5() 4.15.5() 4.12, 4.322, 4.32 4.322, 4.32 4.346.5(7), A4.346.

#### 41 CFR Ch. 101 (7-1-97 Edition)

### Military LANDINGS (See RAMPS) LAUNDRY FACILITIES (See DWELLING UNITS) Built-in Lavatories 4.19.1 Bathrooms, Bething Facilities 5 Shower Rooms: Clear Floor Space 4.23.3 Clear Floor Space 4.19.1 Dwelling (Inits: Lavatory, Mirrors & Medicine Cabinets 4.34.5.3 Exposed Pipes & Surfaces 4.19.4 Function (Size Fac) 4.19.4 Builtin Law Faucets (See FAUCETS) Height & Clearances Knee & Toe Clearances (See KNEE & TOE CLEARANCES) Knee & Toe Clearances (See KNEE & TOE CLEARANCES) 4.19.5, 4.22.3, 4.23.3 Lavatory Height 4.19.1 Lavatory Varities 4.19.1 Minimum Number: Alterations 4.19.1 Minimum Requirements: Dwelling Units 4.34.2(12) Mirrors 4.14.19.6 Constant Constant 4.14.2 Mirrors 4.14.12 Constant 4.14.2 Constant 4.14.2 Constant 4.14.2 Constant 4.14.2 Constant 4.14.2 Constant 4.14.2 Constant 4.22.6 Card Catalogs 84 Check out Areas 83 Minimum Number ... Public Toilet Rooms (See TOILET ROOMS) LIFTS (See PLATFORM LIFTS) LISTENING SYSTEMS (See also AUDIO-AMPLIFICATION SYSTEMS) Minimum Number: New Construction 4.1.2(18)(b) Placement of Listening Systems 4.33.6, A4.33.6 Types of Listening Systems 4.33.7, A4.33.7 LIVING ROOMS (See DWELLING UNITS) LOCKER ROOMS (See PERFORMING AREAS: POSTAL FACILITIES) LONG-TERM CARE FACILITIES (See HEALTH CARE) MANEUVERING CLEARANCES AT DOORS (See DOORS) MARKED CROSSINGS (See CURB RAMPS) MECHANICAL ROOMS Minimum Number: Additions 4.1.5(4) Minimum Number: Alterations 41.6(1)(g) Minimum Number: New Construction 41.5(1)(g) Occupancy Classification: General Exceptions 41.14(1) MEDICINE CABINETS (See BATHROOMS, BATHING FACILITIES & SHOWER ROOMS; DWELLING UNITS) MEETING ROOMS (See ASSEMBLY AREAS) ecurity Bollards (See EGRESS) MILITARY 81

# Subpt. 101-19.6, App. A

MINIMUM INCIME	BER (See also MINIMUM REQUIREMENTS)
	ber: Additions
	ber: Bathing & Shower Facilities
Minimum Numb	cer: Controls & Dispensers
	ber: Historic Preservation
Minimum Numb	Der: Lavatories & Mirrors
	ber: Medicine Cabinets
Minimum Numb	ber: Sites & Exterior Facilities
	ber Urinals
	per: Water Closets
	LAVATORIES & MIRRORS)
MULTI-STORY E	
	ber: New Construction
NEW CONSTRU	
	ter New Construction 412
Minimum Numb	er: New Construction 4.1.1 er: Skes 6 Exterior Facilities 4.1.1 of Ramps: New Construction 4.8.7
NOSINGS (See	STAIRS)
OCCUPANCY C	LASSIFICATIONS (See also Specific Classification)
OUTDOOR RAP	MPS (See RAMPS)
OUTDOOR ST/	NRS (See STAIRS)
OUTPATIENT F	ACILITIES (See HEALTH CARE)
OVENS (See KI	TCHENS)
PARALLEL APP	ROACH (See REACH RANGES)
PARKING & PA	SSENGER LOADING ZONES
Employee Parkir	e Locations
	4.6.2, 4.6.3, 4.14.1 62
Historic Preserva	ation: Applicability
Minimum Numb	xer: Alterations:
	per: New Construction
	rements: Parking in Dwelling Units
Occupancy Clas	sification: Military Exclusions: Parking
	ssification: Military Housing: Parking
Occupancy Clas	1.1(2Ka)
Occupancy Clas Parking Lots: Mi Parking Spaces Parking Spaces:	4.1.1(1), (7)(a), 4.6.3, A4.6.3 Minimum Number
Occupancy Clas Parking Lots: Mi Parking Spaces Parking Spaces: Passenger Loadi Passenger Loadi	4.1.1(1), (7)(a), 4.6.3, A4.6.3 Minimum Number
Occupancy Clas Parking Lots: Mi Parking Spaces Parking Spaces: Passenger Loadi Passenger Loadi Signage	4.1.1(1), (7)(a), 4.6.3, A46.5 Minimum Number 4.1.1, (5)(a), (c), (d), (i)(ii), (e), (i)(ii)(iii), 7(a ing Zones 4.1.1(1), (7)(b), 4.6.5 ing Zones: Minimum Number 4.1.1(1), (7)(b), 4.6.5 4.6.4
Occupancy Clas Parking Lots: Mii Parking Spaces Passenger Loadi Passenger Loadi Signage Vertical Clearance	4.1.1(1), (7)(a), 4.6.3, A4.6.3 Minimum Number
Occupancy Clas Parking Lots: Mi Parking Spaces Parking Spaces Passenger Loadi Passenger Loadi Signage Vertical Clearance Visitor Parking: /	4.1.1(1), (7)(a), 4.6.3, Å4.6.3           Minimum Number         4.1.1, (5)(a), (c), (d), (1)(ii), (e), (1)(ii)(ii), 7(a), 4.6.5           ing Zones         4.1.1, (5)(a), (c), (d), (1)(ii), (e), (1)(ii)(ii), 7(b), 4.6.5           ing Zones: Minimum Number         4.1.1(5)(b)
Occupancy Clas Parking Lots: Mii Parking Spaces Parking Spaces: Passenger Loadi Signage	4.1.1(1), (7)(a), 4.6.3, Å4.6.3           Minimum Number         4.1.1 (5)(a), (c), (d), (1)(ii), (e), (1)(ii), (ii), (ii)
Occupancy Clas Parking Lots: Mii Parking Spaces Parking Spaces: Passenger Loadi Signage Vertical Clearanc Visitor Parking: / PASSING SPAC PATIENT BEDR	4.1.1(1), (7)(a), 4.6.3, Å4.6.3           Minimum Number         4.1.1, (5)(a), (c), (d), (1)(ii), (e), (1)(ii)(ii), (e), (1)(ii)(ii), (e), (1)(ii)(ii), (e), (1)(ii), (1)
Occupancy Clas Parking Lots: Mii Parking Spaces Parking Spaces: Passenger Loadi Signage Vertical Clearanc Visitor Parking: / PASSING SPAC PATIENT BEDR	4.1.1(1). (7)(a), 4.6.3, Å4.6.3           Minimum Number         4.1.1(1). (7)(a), 4.6.3, Å4.6.3           ing Zones         4.1.1(5)(a), (c), (d), (l)(ii), (e), (l)(ii), (ii), (ii), (ii), (ii), (ii), (ii), (iii), (iii)

### 41 CFR Ch. 101 (7-1-97 Edition)

#### **Reach Ranges**

PERFORMING AREAS (CONTINUED)         Minimum Number Alterations         Stages       4         PHYSICALLY HANDICAPPED         Definition of         PLATFORM LIFTS       4         Accessible Rotte: Changes in Levels         Minimum Number: Alterations         Minimum Number: Alterations         Minimum Number: Alterations         Minimum Number: Alterations         Minimum Number: New Construction         Wheelchair Lifts         POSTAL FACILITIES         Attendance Recording Equipment         Employee Toilet Rooms (See TOILET ROOMS)         Handrails (See HANDRAILS, GRAB BARS & TUB & SHOWER SEATS)         Letter Dropa, Customer Service Desks, Tables or Counters         Locker Rooms         Post Office Bobies         Self Service Postal Centers         Switches & Controls (See CONTROLS & OPERATING MECHANISMS)         POWER-ASSISTED DOORS (See DOORS)	4.1.6(4)(1)(ii) 4.29.3, 4.33.5 4.11, A4.11 4.10.1 4.1.2(5) 4.11., 6(b) 4.1.2(5) 4.10.1 9., A9.2 9.6 9.2 9.5 9.5 9.2 9.2 9.2 9.2 9.2 9.2 9.2 9.2 9.2 9.2
Minimum Number: Alterations       4         Stages       4         PHYSICALLY HANDICAPPED       4         Definition of       4         PLATFORM LIFTS       4         Accessible Route: Changes in Levels       4         Minimum Number: Alterations       4         Minimum Number: Networks       4         Accessible Route: Changes in Levels       4         Minimum Number: Networks       4         Model: Alterations       4         Minimum Number: Networks       4         Accessible Route: Changes in Levels       4         Minimum Number: Alterations       4         Minimum Number: Alterations       4         Minimum Number: Networks       4         Minimum Number: Alterations       4         Accessible Route: Changes in Levels       4         Minimum Number: Alterations       4         Accessible: Chair Lifts       4         POSTAL FACILITIES       4         Attendance: Recording Equipment       5         Employee: Tolet Rooms (See TOLLET ROOMS)       4         Handraik: Gee HANDRALLS, GRAB BARS & TUB & SHOWER SEATS)       5         Letter Drops: Customer Service Desks, Tables or Counters       5         Locker Rooms	4.1.6(4)(/)(ii 4.29.3, 4.33.5 4.11, A4.11 4.10.1 4.10.1 4.1.6(b 4.1.2(5 4.10.1 9., A9.2 9.6 9.6 9.2 9.5 9.2 9.2 9.2 9.2 9.2 9.2 9.2 9.2 9.2 9.2
Definition of	4.11, A4.11 4.10.1 4.1.6(b 4.1.2(5 4.10.1 9, A9.2 9,6 9,6 9,5 9,5 9,2 9,2 9,2 9,2 9,2 9,2 9,2 9,2 9,2 9,2
PLATFORM LIFTS       4         Accessible Route: Changes in Levels       4         Minimum Number: Attentions       4         Minimum Number: New Construction       4         Wheekhair Lifts       4         POSTAL FACILITIES       4         Attendance: Recording Equipment       5         Employee Toilet Rooms (See TOILET ROOMS)       1         Handrais (See HANDRALLS, GRAB BARS & TUB & SHOWER SEATS)       5         Letter Drops, Customer Service Desks, Tables or Counters       5         Locker Rooms       7         Post Office Boates       7         Self Service Postal Centers       5         Switches & Controls (See CONTROLS & OPERATING MECHANISMS)       5         POWER-ASSISTED DOORS (See DOORS)       5	4.11, A4.11 4.10. 4.1.6(b 4.1.2(5 4.10.) 9, A9.2 9, 9, 9, 9, 9, 9, 9, 9, 9, 9, 9, 9, 9, 9
Accessible Route: Changes in Levels Minimum Number: Attentions Minimum Number: New Construction Wheekhait Lifts POSTAL FACILITIES Attendance: Recording Equipment Employee: Toilet Rooms (See TOILET ROOMS) Handrails (See HANDRALLS, GRAB BARS & TUB & SHOWER SEATS) Letter Drops, Customer Service Desks, Tables or Counters Locker Rooms Post Office Boxes Post Office Boxes Post Office Boxes Switches & Controls (See CONTROLS & OPERATING MECHANISMS) POWER-ASSISTED DOORS (See DOORS)	4.10. 4.1.6(b 4.1.2(5 4.10.) 9. <b>6</b> 9. <b>7</b> 9. <b>7</b>
Minimum Number: Atterations Minimum Number: New Construction Wheekhait: Lifts POSTAL FACILITIES Attendance: Recording Equipment Employee: Toilet Rooms (See TOILET ROOMS) Handrails (See HANDRALLS, GRAB BARS & TUB & SHOWER SEATS) Letter Drops, Customer Service Desks, Tables or Counters Locker Rooms Post Office Boates Post Office Boates Post Office Boates Switches & Controls (See CONTROLS & OPERATING MECHANISMS) POWER:ASSISTED DOORS (See DOORS)	4.1.6(b 4.1.2(5 4.10.1 9., A9.2 9. 9. 9. 9. 9. 9. 9. 9.
Attendance Recording Equipment Employee Toilet Rooms (See TOILET ROOMS) Handralis (See HANDRALS, GRAB BARS & TUB & SHOWER SEATS) Letter Drops, Customer Service Desks, Tables or Counters Locker Rooms Post Office Boxes Post Office Lobbies Self-Service Postal Centers Switches & Controls (See CONTROLS & OPERATING MECHANISMS) POWER-ASSISTED DOORS (See DOORS)	9. 
Employee Toilet Rooms (See TOILET ROOMS) Handrails (See HANDRALLS, GRAB BARS & TUB & SHOWER SEATS) Letter Drops, Customer Service Desks, Tables or Counters Locker Rooms Post Office Boxes Post Office Lobbies Self Service Postal Centers Switches & Controls (See CONTROLS & OPERATING MECHANISMS) POWER-ASSISTED DOORS (See DOORS)	92 92 92 94 94
Post Office Boxes Post Office Boxes Self-Service Postal Centers Switches & Controls (See CONTROLS & OPERATING MECHANISMS) POWER-ASSISTED DOORS (See DOORS)	
PRISONS (See CORRECTIONAL FACILITIES)	
PROTRUDING OBJECTS	4.4, A4.4
Head Room Minimum Number: New Construction Minimum Number: Sites & Exterior Facilities Telephones	4.1.2(2
PUBLIC TELEPHONES (See TELEPHONES)	
PUBLIC STREETS & SIDEWALKS (See STREETS & SIDEWALKS)	
RAISED CHARACTERS (See SIGNAGE)	
RAMPS (See also CURB RAMPS)	4.8. 44.8
Accessible Routes: Changes in levels Accessible Routes: Sites Clear Width Cross Slope	4.3.6 . A4.3.1(2 4.8.3
Closs Subject State Stat	4.8.7
Landings Minimum Number: Alterations Minimum Number: Historic Preservation Minimum Number: New Construction Outdoor Conditions Running Slope 3.5, 4.3 Rise 4.8.2	. 4.8.4, 4.8.7 4.1.6(1)(b) 4.1.7(2)(a) 4.1.2(5) 4.8.8 3.7, A4.3.1(2) 4.8.5, A4.8.2
Slopes	2, 4.6.3, 4.6.5
RANGES/COOKTOPS (See KITCHENS)	
REACH RANGES	
Forward Approach (See also Approach to Specific Element) Forward Reach Minimum Number: New Construction: Reach Ranges Parallel Approach (See also Approach to Specific Element) Reach Obstructions Side Reach	4.2.5, A4.2.5 4.1.2(16)(a) 4.2.4.1, 4.2.6 4.2.5, 4.2.6

# Subpt. 101-19.6, App. A

=

# Reading & Study Areas

READING & STUDY AREAS (See LIBRARIES)
RECESSED CHARACTERS (See ELEVATORS)
REFLECTING POOLS (See TACTILE WARNINGS)
REFRIGERATOR/FREEZERS (See KITCHENS)
RESIDENTIAL OCCUPANCY
RESTAURANTS/CAFETERIAS
Displays (See DISPLAYS)         52           Food Service Lines         52           Minimum Number         51           Occupancy Classification: Assembly         41.4(4)           Tableware Areas         53           Vending Machines         54
REVOLVING DOORS & TURNSTILES (See DOORS)
RISE (See RAMPS)
RUNNING SLOPE (See RAMPS)
SEATS (See FIXED OR BUILT-IN SEATING; SEATING, TABLES & WORK SURFACES; HANDRAILS, GRAB BARS, TUB & SHOWER SEATS)
SEATING SPACES (See also FIXED OR BUILT-IN SEATING; SEATING, TABLES & WORK SURFACES)
SEATING, TABLES & WORK SURFACES (See FIXED OR BUILT-IN SEATING)
Bathtub Seats (See HANDRAILS, GRAB BARS & TUB & SHOWER SEATS)         Bathtub Seats in Dwelling Units (See DWELLING UNITS)         Counter Work Surfaces in Kitchens (See KITCHENS)         Fixed Seats for Telephones (See TELEPHONES)         Letter Drops, Customer Service Desta, Tables or Counters (See POSTAL FACILITIES)         Height of Work Surfaces       4.32.4, A4.32.4         Knee Clearance (See KNEE & TOE CLEARANCES)       8.2         Library Seating & Tables       8.2         Minimum Number: Alterations       4.1.6(3)(d)(v), (4)(N)(0)         Minimum Number: Alterations       4.1.2(17), (18)         Placement of Wheekhairs in Seating Areas (See ASSEMBLY AREAS)       8.1         Ranges & Cooktop Surfaces (See KITCHENS)       5.1         Seating Spaces       5.1         Seating Spaces       4.32.2         Shower Seats in Dwelling Units (See DWELLING UNITS)       5.1
SECURITY BOLLARDS (See EGRESS)
SELF-SERVICE POSTAL CENTERS (See POSTAL FACILITIES)
SERVICE COUNTERS (See MERCANTILE)
SERVICE ENTRANCES (See ENTRANCES)
SHOWER FACILITIES/SHOWERS (See BATHROOMS, BATHING FACILITIES & SHOWER ROOMS; DWELLING UNITS
SHOWER SPRAY UNITS
Bathubs: Fixed or Hand-heid Shower Units         4206           Dwelling Units: Fixed or Hand-heid Shower Units         434.54(5), 434.55(5)           Shower Stalls: Fixed or Hand-heid Shower Units         421.6
SHOWER STALLS
Controls (See CONTROLS & OPERATING MECHANISMS) Curbs in Shower Stalls Handrais (See HANDRAILS, GRAB BARS & TUB & SHOWER SEATS) Shower Enclosures 421.8 Shower Seats (See HANDRAILS, GRAB BARS & TUB & SHOWER SEATS)
SIDE REACH (See REACH RANGES)
SIDES OF CURB RAMPS (See CURB RAMPS)
SIDEWALKS (See STREETS & SIDEWALKS)

# 41 CFR Ch. 101 (7-1-97 Edition)

#### Storage

SIGNAGE	4.30. A4.3
Character Proportion	
Color Contrast	4.30.3, A4.30.
Directional Signs	4.1.7(2)(t
Historic Preservation: Applicability	
Indented Characters	
Interior Signage Mounting Height	4.1.7(2)(e), 4.30
Interior Signage Mounting Locations	
Minimum Number: Historic Preservation	4.1.7(2)(b).(
Minimum Number: New Construction Parking & Passenger Loading Zones: Signage	
Stroke Width	4.30.2, 4.30.4, A4.30
Symbol of Accessibility (See INTERNATIONAL SYMBOL OF ACCESSIBILITY)	
BINKS	
Adaptability: Consumer Information	
Clear Floor Space	
Exposed Pipes & Surfaces	4.24.4, 4.34.0.3(.
Faucets (See FAUCETS)	
Height	4.24.2, 4.34.4(1), (5), 4.34.6.5( 4.34.6.5, A4.34.6.1
Sink Knee Clearance (See KNEE & TOE CLEARANCES)	
SITES & EXTERIOR FACILITIES	
Definition of (See Site)	
BLEEPING AREAS (See DWELLING UNITS)	
SLEEPING ACCOMMODATIONS (See also DWELLING UNITS; HEALTH (	CARE)
Auxillary Alarms (See ALARMS) Minimum Number: New Construction Occupancy Classification: Residential	
SLIDING DOORS (See DOORS)	
SLOPES (See RAMPS)	
SPACES (See ELEMENTS & SPACES)	
STACKS (See LIBRARIES)	
STAGES (See PERFORMING AREAS)	
STAIRS	4.
Accessible Route: Changes in Levels	
Ground & Floor Surfaces	
Handrails (See HANDRAILS, GRAB BARS & TUB & SHOWER SEATS) Minimum Number: Alterations	416(1)(h)(d)(4)(l)
Minimum Number: New Construction	4.1.2(4
Nosings Outdoor Stairs	
Ramps: General	
Risers	4.9.2, 4.9.3, 4.9.4(
Steps Tactile Warnings at Stairs (See TACTILE WARNINGS)	4.9
Treads	4.9
STEPS (See STAIRS)	
STORAGE	4.2
Clothes Rods	
Clear Floor Space Fixed Storage Facilities Height Hardware (See CONTROLS & OPERATING MECHANISMS)	
Kitchen Storage (See KITCHENS)	

# Subpt. 101-19.6, App. A

### Storage

STORAGE (CONTINE	
Minimum Number: A	1ditions
Minimum Number: Al Minimum Number: N	terations
<ul> <li>Occupancy Classificat</li> </ul>	ion: Business
Occupancy Classificat	ion: Hazardous
Storage Cabinets	ion: Storage
Storage in Dwelling (J	nits (See DWELLING UNITS)
STORAGE OCCUPAL	NCY 4.1.4(12
STREETS & SIDEWA	LKS
Accessible Route: Loc Curb Ramps: Islands Curb Ramp Transition Definition of (See Con	eral
Gratings	45
Minimum Number: No	ew Construction 4.1.2(8
Minimum Mumber: Si Minimum Requiremen	tes & Exterior Facilities
<ul> <li>Occupancy Classificat</li> </ul>	ion: Military Housing 4.1.4(
Outdoor Conditions	/alking Surfaces (See TACTILE WARNINGS)
Surfaces (See GROUN	ID & FLOOR SURFACES)
STROKE WIDTH (See	
	RACTICABLE/STRUCTURAL IMPRACTICABILITY
Minimum Number: Al	3: terations 4.1.6(2),(3), (4)(c)(ii), (e), (f)(i), (ii) 1) 4.17.
STRUCTURAL REINF	ORCEMENT (See DWELLING UNITS)
STRUCTURAL STRE	NGTH (See HANDRAILS, GRAB BARS & TUB & SHOWER SEATS)
SURFACE TEXTURE	3 (See TACTILE WARNINGS)
SYMBOL OF ACCES	SIBILITY (See INTERNATIONAL SYMBOL OF ACCESSIBILITY)
TABLES (See SEATIN	IG, TABLES & WORK SURFACES)
TABLEWARE AREAS	(See RESTAURANTS)
TACTILE CONTROL	INDICATORS (See ELEVATORS)
	4.2
Elevators: Tactile & Vis	Tactile)         3:           sual Control Indicators         4.10.12(2)           4.29         4.29
Minimum Number: Ne Tactile Warnings at Ha	4.29. w Construction
Tactile Warnings at Stu Tactile Warnings on D Tactile Warnings on W	airs (Reserved) 4.9.5, 4.29, oors to Hazardous Areas 4.29.3, 4.29, laking Surfaces (Reserved) 4.29,
Warning Textures on C	4.29.3, 4.29. Curb Ramps (Reserved)
TAXI STANDS	
Minimum Number: Ne	w Construction
TELEPHONES	
	431.
Fixed Seats	431.3, A431.

# 41 CFR Ch. 101 (7-1-97 Edition)

### Urinals

TELEPHONES (CONTINUED)
Minimum Number: New Construction         4.1.2(16)           Occupancy Classification: Business         4.1.4(1)           Occupancy Classification: General Exceptions         4.1.4(1)           Potruding Objects         4.1.4(1)           Public Telephones         4.1.2(16)           Public Telephone Banks         4.1.2(16), 4.31.1           Telephone Banks         4.1.2(16), 4.31.7           Telephone Books/Directories         4.31.7           Telephone Cord Length         4.31.8           Telephone Controls         4.3.1.8           Telephone Cont Length in Elevators         4.1.2(16) (b), 4.3.3.7
TELEPHONE BANKS (See TELEPHONES)
TERRACES (See DWELLING UNITS)
TRAFFIC ISLANDS (See CURB RAMPS)
THRESHOLDS AT DOORWAYS (See DOORS)
TOE CLEARANCE (See KNEE & TOE CLEARANCES)
TOILET FACILITIES (See TOILET ROOMS)
TOILET ROOMS 4.22
Bathrooms in Dwelling Units (See DWELLING UNITS). Clear Floor Space 4.22.3 Controls (See CONTROLS & OPERATING MECHANISMS)
Doors (See DOORS) Employee Toilet Rooms: Postal Facilities
Lavatories & Mirrors (See LAVATORIES & MIRRORS) Minimum Number: Additions 4.1.5(3) Minimum Number: Atterations 4.1.5(3) Minimum Number: Atterations 4.1.7(2)(c) Minimum Number: New Construction 4.1.7(2)(c) Minimum Number: New Construction 4.1.7(2)(c) Minimum Number: Sites & Exterior Facilities 4.1.1(6), (7) Patient Toilet Rooms (Libraries 8.1 Unisex Toilets 4.1.6(4)(e), 4.1.7(2)(c) Unnals (See URINALS) Water Closets (See WATER CLOSETS)
TOILET STALL (See also DOORS)
Grab Bars (See HANDRAILS, GRAB BARS & TUB & SHOWER SEATS) Toilet Stall Doors (See DOORS)
Toilet Stalls in Bathrooms, Bathing Facilities & Shower Rooms         4.23.4           Toe Clearance (See KINEE & TOE CLEARANCES)         Seats (See HANDRAULS, GRAB BARES & TUB & SHOWER SEATS)
Water Closets in Toilet Stalls
TRANSIT FACILITIES
Minimum Number: Akerations: Transit Facilities
TREADS (See STAIRS)
TURNSTILES (See DOORS)
UNCURBED INTERSECTIONS (See CURB RAMPS)
UNOBSTRUCTED TURNING SPACES (See CLEARANCES FOR WHEELCHAIRS)
URINALS
Clear Floor Space 4.18.3 Controls (See CONTROLS & OPERATING MECHANISMS) Height 4.18.2
Minimum Number: Bathrooms, Bathing Facilities & Shower Rooms       4.23.5         Minimum Number: Toilet Rooms       4.22.5         Shields       4.18.3         Urinals in Toilet Rooms       4.22.5         87

### Subpt. 101-19.6, App. A

	MISCELLANEOUS OCCUPANCY
VANITIES	(See LAVATORIES & MIRRORS)
VANS	
	Spaces
VEHICUL	AR AREAS/WAYS
Built up	n of (See also Marked Crossing, Site Improvement)
VENDING	MACHINES (See RESTAURANTS; POSTAL FACILITIES)
VERTICA	ACCESS
Minimun Minimun	n of (See Entrance)
VERTICA	L CLEARANCE (See PARKING & PASSENGER LOADING ZONES)
VISITOR	PARKING (See PARKING & PASSENGER LOADING ZONES)
VISCIAL A	LARMS (See ALARMS)
VISUAL C	ONTROL INDICATORS (See ELEVATORS)
VOLUME	CONTROLS (See TELEPHONES)
WALKS (S	See STREETS & SIDEWALKS)
WARNING	i TEXTURES (See TACTILE WARNINGS)
WASHING	MACHINES (See DWELLING UNITS)
WATER C	LOSETS
	ns, Bathing Facilities & Shower Rooms with Water Closets
Controls	or Space 4.16 (See CONTROLS & OPERATING MECHANISMS)
Grab Bar Height of	unted Water Closets 4.17 s (See HANDRAILS, GRAB BARS & TUB & SHOWER SEATS) Water Closets 4.16.3, 4.17.3, A4.16
Seats (Se	i Number: Alterations
Toilet Sta Wall-mou	orns with Water Closets 422.3, 422 Als with Water Closets 4.17.2, 4.17 Inted Water Closets 4.17.2, 4.17 Sets in Dwelling Units (See DWELLING UNITS)
	WIR LIFTS (See PLATFORM LIFTS)
	IAIR MANEUVERING, PASSING & TURNING CLEARANCES (See CLEARANCES FOR WHEELCHAIRS)

#### 88

 $[49\ {\rm FR}\ 31532$  and 31625, Aug. 7, 1984, as amended at 50 FR 49046, Nov. 29, 1985; 54 FR 12628, Mar. 28, 1989]

#### Subparts 101–19.7—101–19.47 [Reserved]

#### Subpart 101–19.48—Exhibits

#### §101-19.4800 Scope of subpart.

This subpart 101–19.48 illustrates information referred to in the text of part 101–19 but not suitable for inclusion elsewhere in that part.

#### §101-19.4801 Memorandum of understanding between the Department of Housing and Urban Development and the General Services Administration concerning low- and moderate-income housing.

MEMORANDUM OF UNDERSTANDING BETWEEN THE DEPARTMENT OF HOUSING AND URBAN DEVELOPMENT AND THE GENERAL SERVICES ADMINISTRATION CONCERNING LOW- AND MODERATE-INCOME HOUSING

Purpose. The purpose of the memorandum of understanding is to provide an effective, systematic arrangement under which the Federal Government, acting through HUD and GSA, will fulfill its responsibilities under law, and as a major employer, in accordance with the concepts of good management, to assure for its employees the availability of low- and moderate-income housing without discrimination because of race, color, religion, or national origin, and to consider the need for development and redevelopment of areas and the development of new communities and the impact on improving social and economic conditions in the area, whenever Federal Government facilities locate or relocate at new sites, and to use its resources and authority to aid in the achievement of these objectives.

1. Title VIII of the Civil Rights Act of 1968 (42 U.S.C. 3601) states, in section 801, that "It is the policy of the United States to provide, within constitutional limitations, for fair housing throughout the United States." Section 808(a) places the authority and responsibility for administering the Act in the Secretary of Housing and Urban Development. Section 808(d) requires all executive departments and agencies to administer their programs and activities relating to housing and urban development in a manner affirmatively to further the purposes of title VIII (fair housing) and to cooperate with the Secretary to further such purposes. Section 808(e)(5) provides that the Secretary of HUD shall administer the programs and activities relating to housing and urban development in a manner affirmatively to further the policies of title VIII.

2. Section 2 of the Housing Act of 1949 (42 U.S.C. 1441) declares the national policy of

41 CFR Ch. 101 (7–1–97 Edition)

"\* \* \* the realization as soon as feasible of the goal of a decent home and a suitable living environment for every American family \* \* \*." This goal was reaffirmed in the Housing and Urban Development Act of 1968 (sections 2 and 1601; 12 U.S.C. 1701t and 42 U.S.C. 1441a).

3. By virtue of the Public Buildings Act of 1959, as amended; the Federal Property and Administrative Services Act of 1949, as amended; and Reorganization Plan No. 18 of 1950, the Administrator of General Services is given certain authority and responsibility in connection with planning, developing, and constructing Government-owned public buildings for housing Federal agencies, and for acquiring leased space for Federal agency use.

4. Executive Order 11512, February 27, 1970, sets forth the policies by which the Administrator of General Services and the heads of executive agencies will be guided in the acquisition of both federally owned and leased office buildings and space.

5. While Executive Order No. 11512 provides that material consideration will be given to the efficient performance of the missions and programs of the executive agencies and the nature and functions of the facilities involved, there are six other guidelines set forth, including:

The need for development and redevelopment of areas and the development of new communities, and the impact a selection will have on improving social and economic conditions in the area; and

The availability of adequate low- and moderate-income housing, adequate access from other areas of the urban center, and adequacy of parking.

6. General Services Administration (GSA) recognizes its responsibility, in all its determinations with respect to the construction of Federal buildings and the acquisition of leased space, to consider to the maximum possible extent the availability of low- and moderate-income housing without discrimination because of race, color, religion, or national origin, in accordance with its duty affirmatively to further the purposes of title VIII of the Civil Rights Act of 1968 and with the authorities referred to in paragraph 2 above, and the guidelines referred to in paragraph 5 above, and consistent with the authorities cited in paragraphs 3 and 4 above. In connection with the foregoing statement, it is recognized that all the guidelines must be considered in each case, with the ultimate decision to be made by the Administrator of General Services upon his determination that such decision will improve the management and administration of governmental activities and services, and will foster the programs and policies of the Federal Government.

7. In addition to its fair housing responsibilities, the responsibilities of HUD include